



Amanda Gist Elementary School

School Report Card 2019-2020 152 Lucille | Cotter, AR 72626 870-435-5000

School Characteristics	
Enrollment	419
Avg. Class Size	14
Avg. years teaching Experience Per pupil spending	9
District avg.	\$8,715
• State avg.	\$10,109
School Letter Grade	N/A
Overall Score	N/A

Due to COVID-19, Arkansas did not have a statewide summative assessment in 2019-2020, therefore School Letter Grade could not be calculated.

Principal Airl Cheek
Superintendent Vanessa Jones



The Purpose of the Report Card

The Report Card is a comprehensive report of state and federal accountability, Discipline Act 1015 of 2017 (state reporting), and Waivers. All stakeholders have access to aggregate data, data disaggregated by subgroups and grade levels (where applicable), and comparisons of schools, district, and state. The ESSA law in Section 1111(h)(1)(C)(i) requires states to report, "A clear and concise description of the State's accountability system. The State Accountability System empowers the State and public school districts to assess the effectiveness of student-focused education using multiple factors, measures, and indicators of student achievement and school quality, rather than relying solely on an annual statewide assessment. Stakeholders are encouraged to examine the Report Card and engage in communication with local schools and district.

Overview of the State's accountability system under Title I

Arkansas' ESSA plan was approved January 18, 2018. In this plan, Arkansas utilizes a summative (one final score) accountability system based on the following indicators: weighted achievement, value-added growth and English learner progress toward English language proficiency, cohort graduation rates, and school quality and student success. Arkansas's system is known as the ESSA School Index. As per stakeholder request, the indicators are weighted as noted in https://dese.ade.arkansas.gov/Files/20201126143234_What_is_the_ESSA_School_Index.pdf The full ESSA School Index. As per stakeholder request, the indicators are weighted as noted in https://dese.ade.arkansas.gov/Files/20201126143234_What_is_the_ESSA_School_Index.pdf The full ESSA School Index.

Reporting the N-Size and Subgroup Membership

The ESSA law in Section 1111(h)(1)(C)(i)(l); seeks to determine how many students must be in a group for the data to be used for accountability. Arkansas uses an n size of 15 students to identify student subgroups. This means a school must have a minimum of 15 students in a subgroup to be held accountable for that subgroup. Arkansas reports on six subgroups of students including Black/African American, Hispanic/Latino, White, English Learners, Low-Income, and Special Education as required under federal requirements of Every Student Succeeds Act (ESSA). Arkansas will also report on additional subgroups of students including Gifted and Talented, Military Dependents, Foster, Homeless, and former English Learners in the School Report Card. The ESSA School Index identifies scores for each of the six subgroups of students. The scores for these subgroups of students are available under the School Report Card. The ESSA School Index Report under the Report stab.

Arkansas is committed to student privacy therefore n size of 10 is used for reporting, "N<10" is shown instead of a value if there are fewer than ten students in a subgroup. "RV" is Restricted Value, "RV" is used instead of a value so that information identifiable for individual students will not be shown.

How does the state differentiate to support public schools?

Arkansas is committed to supporting local education agencies to ensure all students are college, career and community ready. Arkansas's approved ESSA plan explains that in addition to supporting all districts and schools, the state will also differentiate support to schools in need of comprehensive support and improvement and schools in need of targeted support and improvement.

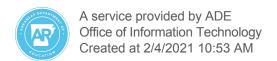
Arkansas offers support to schools that are in need of support for consistently underperforming subgroups.

The ESSA law in Section 1111 (h)(1)(C)(i)(V)(cc) requires states to define consistently underperforming subgroups. Arkansas defines a consistently underperforming subgroup as any subgroup, pursuant to ESEA Section 1111(C)(3), in any school that scores at or below the bottom one percent in each of the three prior years. Effective 2018-2019 and annually thereafter, Arkansas will identify schools with one or more subgroups that meet the above definition of consistently underperforming for Targeted Support and Improvement. In addition, ADE provides a statistical report annually that is posted on the Informational Documents webpage under the column Business Rules and Statistics on the ADE website at https://dese.ade.arkansas.gov/Offices/public-school-accountability/every-student-succeeds-act-essa/-informational-documents.

Arkansas Identifies schools in need of comprehensive support and improvement (CSI).

The ESSA law in Section 1111 (h)(1)(C)(i)(IV)(dd) requires states to identify schools for comprehensive support and Improvement (CSI). (1) All schools will be assigned to one of three grade spans based on each school's grade configuration. (2) Schools receiving Title I, Part A funds with ESSA School Index score within their respective grade span. (3) Schools receiving Title I, Part A funds with ESSA School Index score of the lowest five percent in each grade span will be identified as in need of comprehensive support and improvement. (4) Arkansas will identify schools in need of comprehensive support and improvement in 2018-2019 and every three years thereafter. (5) In addition, Arkansas will identify schools with a four-year Adjusted Cohort Graduation Rate below 66.667 percent for all students as in need of comprehensive support and improvement in 2018-2019 and every three years thereafter.

Arkansas Identified schools can exit from comprehensive support and improvement.





Section 1111 (h)(1)(C)(i)(VI) of the ESSA Law examines how identified schools can exit from comprehensive support and improvement. Arkansas exit criteria requires a school identified in need of comprehensive support and improvement to demonstrate continued progress by exhibiting an upward trend on the ESSA School Index for two or more years and meet or exceed the ESSA School Index score that initially led to identification (the 5% cut score). High schools will be exited from comprehensive support and improvement services after three years if the schools' four-year Adjusted Cohort Graduation Rate is greater than 66.667 percent.

Arkansas schools that have been identified as additional targeted support schools can exit.

Beginning in 2018-2019 (and every three years thereafter), schools will be identified in need of additional targeted support. Arkansas's exit criteria requires the school to demonstrate continued progress by exhibiting an upward trend on the ESSA School Index for two or more years for each identified subgroup of students and meet or exceed the ESSA School Index score that initially led to identification (the 5% cut score).



Cotter School District - 0302000

Amanda Gist Elementary School - 0302006

MODULE: Achievement

AODULE: Achieve	ment																			
																	2019-2020			
	% Tested 2019-2020	In Need of Support	Close	Ready	Exceeding	Ready or Exceeding	In Need of Support	Close	Ready	Exceeding	Ready or Exceeding	District Avg Ready or Exceeding	State Avg Ready or Exceeding	In Need of Support	Close	Ready	Exceeding	Ready or Exceeding	District Avg Ready or Exceeding	State A Ready Exceed
All Grades A	II Student	s Reading																		
All Students Percentage of Students	cv						25.00	28.57	23.41	23.02	46.43		41.27	cv	cv	cv	cv	cv		cv
rd Grade E	nglish Lan	guage Arts	(ELA)																	
All Students Percentage of Students	cv	38.33	RV	RV	25.00	46.67	37.93	RV	RV	25.86	37.93	37.93	41.00	cv	cv	cv	cv	cv		cv
All Students Numb	er of Students	23	RV	RV	15	28	22	RV	RV	15	22			cv	cv	cv	cv	cv		
African American	cv													cv	cv	cv	cv	cv		cv
Hispanic	cv	N<10	N<10	N<10	N<10	N<10	N<10	N<10	N<10	N<10	N<10	25.00	34.25	cv	cv	cv	cv	cv		C١
Caucasian	cv	37.29	RV	RV	25.42	47.46	37.04	RV	RV	25.93	38.89	38.89	48.23	cv	cv	cv	cv	cv		C١
Economically Disadvantaged	cv	38.33	RV	RV	25.00	46.67	37.93	RV	RV	25.86	37.93	37.93	32.57	cv	cv	cv	cv	cv		C,
Non- Economically Disadvantaged	cv													cv	cv	cv	cv	cv		c
Students with Disabilities	cv	RV	RV	<5%	10.00	10.00	RV	RV	<5%	26.67	26.67	26.67	14.51	cv	cv	cv	cv	cv		C.
Students without Disabilities	cv	30.00	RV	RV	28.00	54.00	30.23	27.91	RV	RV	41.86	41.86	45.59	cv	cv	cv	cv	cv		C.
	most significant c	ognitive disabilities	s who take an alter	rnate assessment:	Number (Percent)	RV (RV %)							RV (RV %)							CV (C
Current English eamers (EL)	cv						N<10	N<10	N<10	N<10	N<10	0.00	33.45	cv	cv	cv	cv	cv		С
Non-English Learners (includes Former EL Monitored 1-4 years)	cv	38.33	RV	RV	25.00	46.67	36.84	RV	RV	26.32	38.60	38.60	42.09	cv	cv	cv	cv	cv		c,
Former English Learner (Monitored 1-4 years)	cv													cv	cv	cv	cv	cv		с
Recently Arrived Er	nglish Learners (R	RAEL) Excluded fron	n Accountability In	ndicators: Number	(Percent)	RV (RV %)							RV (RV %)							(-
Homeless	cv						N<10	N<10	N<10	N<10	N<10	0.00	28.14	cv	cv	cv	cv	cv		С
Children in Foster Care	cv													cv	cv	cv	cv	cv		С
Children with Parent that is Military Connected	cv													cv	cv	cv	cv	cv		c
Gifted and Talented	cv	N<10	N<10	N<10	N<10	N<10	N<10	N<10	N<10	N<10	N<10	80.00	88.38	cv	cv	cv	cv	cv		С
emale Students	cv	40.00	RV	RV	26.67	53.33	RV	RV	13.04	34.78	47.83	47.83	46.06	cv	cv	cv	cv	cv		С
Male Students	cv	36.67	RV	RV	23.33	40.00	48.57	RV	RV	20.00	31.43	31.43	36.21	cv	cv	cv	cv	cv		С
Migrant	cv													cv	cv	cv	cv	cv		C١

CV is shown instead of a value because ACT Aspire and Dynamic Learning Maps assessments were not given in school year 2019-2020 due to the COVID-19 outbreak.



Cotter School District - 0302000

Amanda Gist Elementary School - 0302006

MODULE: Achiever	ment																			
																	2019-2020			
	% Tested 2019-2020	In Need of Support	Close	Ready	Exceeding	Ready or Exceeding	In Need of Support	Close	Ready	Exceeding	Ready or Exceeding	District Avg Ready or Exceeding	State Avg Ready or Exceeding	in Need of Support	Close	Ready	Exceeding	Ready or Exceeding	District Avg Ready or Exceeding	State Avg Ready or Exceeding
3rd Grade M	athematic	s																		
All Students Percentage of Students	cv	RV	31.67	40.00	RV	58.33	RV	RV	43.10	24.14	67.24	67.24	61.47	cv	cv	cv	cv	cv		cv
All Students Numbe	er of Students	RV	19	24	RV	35	RV	RV	25	14	39			cv	cv	cv	cv	cv		
African American	cv													cv	cv	cv	cv	cv		cv
Hispanic	cv	N<10	N<10	N<10	N<10	N<10	N<10	N<10	N<10	N<10	N<10	75.00	54.19	cv	cv	cv	cv	cv		cv
Caucasian	cv	RV	30.51	40.68	RV	59.32	RV	RV	42.59	24.07	66.67	66.67	69.28	cv	cv	cv	cv	cv		cv
Economically Disadvantaged	cv	RV	31.67	40.00	RV	58.33	RV	RV	43.10	24.14	67.24	67.24	53.69	cv	cv	cv	cv	cv		cv
Non- Economically Disadvantaged	cv													cv	cv	cv	cv	cv		cv
Students with Disabilities	cv	RV	RV	20.00	<5%	20.00	RV	RV	26.67	26.67	53.33	53.33	24.28	cv	cv	cv	cv	cv		cv
Students without Disabilities	cv	RV	30.00	44.00	RV	66.00	RV	RV	48.84	23.26	72.09	72.09	67.92	cv	cv	cv	cv	cv		cv
Students with the m	nost significant c	ognitive disabilities	who take an alter	rnate assessment: l	Number (Percent)	RV (RV %)							RV (RV %)							CV (CV %)
Current English Learners (EL)	cv						N<10	N<10	N<10	N<10	N<10	100.00	53.06	cv	cv	cv	cv	cv		cv
Non-English Learners (includes Former EL Monitored 1-4 years)	cv	RV	31.67	40.00	RV	58.33	RV	RV	42.11	24.56	66.67	66.67	62.68	cv	cv	cv	cv	cv		cv
Former English Learner (Monitored 1-4 years)	cv													cv	cv	cv	cv	cv		cv
Recently Arrived En	glish Leamers (R	AEL) Excluded from	n Accountability In	dicators: Number (I	Percent)	RV (RV %)							RV (RV %)							(%
Homeless	cv						N<10	N<10	N<10	N<10	N<10	0.00	47.87	CV	cv	cv	cv	cv		C۷
Children in Foster Care	cv													cv	cv	cv	cv	cv		cv
Children with Parent that is Military Connected	cv													cv	cv	cv	cv	cv		cv
Gifted and Talented	cv	N<10	N<10	N<10	N<10	N<10	N<10	N<10	N<10	N<10	N<10	100.00	96.56	cv	cv	cv	cv	cv		cv
Female Students	cv	RV	RV	43.33	20.00	63.33	RV	RV	43.48	30.43	73.91	73.91	62.75	cv	cv	cv	cv	cv		cv
			40.00	36.67	RV	53.33	RV	RV	42.86	20.00	62.86	62.86	60.26	cv	cv	cv	cv	cv		cv
Male Students	cv	RV	40.00	30.07	RV	53.33	I N V	IN V	42.00	20.00	02.00	02.00	00.20	CV		~ .				



Cotter School District - 0302000

Amanda Gist Elementary School - 0302006

MODULE: Achievement

IODULE: Achieve	ement																			
																	2019-2020			
	% Tested 2019-2020	In Need of Support	Close	Ready	Exceeding	Ready or Exceeding	In Need of Support	Close	Ready	Exceeding	Ready or Exceeding	District Avg Ready or Exceeding	State Avg Ready or Exceeding	in Need of Support	Close	Ready	Exceeding	Ready or Exceeding	District Avg Ready or Exceeding	State Avg Ready or Exceeding
ord Grade S	cience																			
All Students Percentage of Students	cv	35.00	21.67	21.67	21.67	43.33	35.09	RV	RV	29.82	45.61	45.61	39.11	cv	cv	cv	cv	cv		cv
All Students Numb	per of Students	21	13	13	13	26	20	RV	RV	17	26			cv	cv	cv	cv	cv		
African American	cv													cv	cv	cv	cv	cv		cv
lispanic	cv	N<10	N<10	N<10	N<10	N<10	N<10	N<10	N<10	N<10	N<10	50.00	29.68	cv	cv	cv	cv	cv		cv
Caucasian	cv	33.90	22.03	22.03	22.03	44.07	33.96	RV	RV	30.19	45.28	45.28	48.17	cv	cv	cv	cv	cv		cv
Economically Disadvantaged	cv	35.00	21.67	21.67	21.67	43.33	35.09	RV	RV	29.82	45.61	45.61	30.43	cv	cv	cv	cv	cv		cv
Non- Economically Disadvantaged	cv													cv	cv	cv	cv	cv		cv
Students with Disabilities	cv	RV	RV	20.00	<5%	20.00	RV	RV	6.67	26.67	33.33	33.33	14.16	cv	cv	cv	cv	cv		cv
itudents vithout Disabilities	cv	28.00	24.00	22.00	26.00	48.00	28.57	RV	RV	30.95	50.00	50.00	43.44	cv	cv	cv	cv	cv		cv
tudents with the	most significant o	ognitive disabilities	who take an alter	rnate assessment: l	Number (Percent)	RV (RV %)							RV (RV %)							CV (CV %)
Current English earners (EL)	cv						N<10	N<10	N<10	N<10	N<10	0.00	28.20	cv	cv	cv	cv	cv		cv
lon-English earners ncludes ormer EL donitored 1-4 ears)	cv	35.00	21.67	21.67	21.67	43.33	33.93	RV	RV	30.36	46.43	46.43	40.69	cv	cv	cv	cv	cv		cv
ormer English earner Monitored 1-4 ears)	cv													cv	cv	cv	cv	cv		cv
	nglish Leamers (F	RAEL) Excluded fron	n Accountability In	dicators: Number (I	Percent)	RV (RV %)							RV (RV %)							(%
lomeless	cv						N<10	N<10	N<10	N<10	N<10	0.00	25.85	CV	cv	cv	cv	cv		cv
Children in oster Care	cv													cv	cv	cv	cv	cv		cv
hildren with arent that is filitary connected	cv													cv	cv	cv	cv	cv		cv
ifted and alented	cv	N<10	N<10	N<10	N<10	N<10	N<10	N<10	N<10	N<10	N<10	80.00	87.58	cv	cv	cv	cv	cv		cv
emale tudents	cv	36.67	RV	RV	23.33	40.00	43.48	RV	RV	30.43	34.78	34.78	38.62	cv	cv	cv	cv	cv		cv
Male Students	cv	33.33	RV	RV	20.00	46.67	29.41	RV	RV	29.41	52.94	52.94	39.57	cv	cv	cv	cv	cv		cv
Migrant	CV													cv	CV	cv	CV	CV		cv



Amanda Gist Elementary School - 0302006

Cotter School District - 0302000

MODULE: Achievement

																	2019-2020			
	% Tested 2019-2020	In Need of Support	Close	Ready	Exceeding	Ready or Exceeding	In Need of Support	Close	Ready	Exceeding	Ready or Exceeding	District Avg Ready or Exceeding	State Avg Ready or Exceeding	In Need of Support	Close	Ready	Exceeding	Ready or Exceeding	District Avg Ready or Exceeding	State Av Ready of Exceeding
th Grade Ei	nglish Lang	guage Arts	(ELA)																	
Il Students ercentage of tudents	cv	32.35	25.00	22.06	20.59	42.65	41.27	22.22	19.05	17.46	36.51	36.51	44.98	cv	cv	cv	cv	cv		cv
Il Students Numb	er of Students	22	17	15	14	29	26	14	12	11	23			cv	cv	cv	cv	cv		
rican nerican	cv													cv	cv	cv	cv	cv		cv
spanic	cv	N<10	N<10	N<10	N<10	N<10	N<10	N<10	N<10	N<10	N<10	0.00	36.26	cv	cv	cv	cv	cv		cv
aucasian	cv	30.77	26.15	21.54	21.54	43.08	42.62	19.67	19.67	18.03	37.70	37.70	52.79	cv	cv	cv	cv	cv		cv
conomically isadvantaged	cv	32.35	25.00	22.06	20.59	42.65	41.27	22.22	19.05	17.46	36.51	36.51	35.92	cv	cv	cv	cv	cv		cv
on- conomically isadvantaged	cv													cv	cv	cv	cv	cv		cv
udents with	cv	RV	RV	8.33	<5%	8.33	N<10	N<10	N<10	N<10	N<10	14.29	13.41	cv	cv	cv	cv	cv		cv
udents ithout sabilities	cv	25.00	25.00	25.00	25.00	50.00	37.50	23.21	19.64	19.64	39.29	39.29	50.44	cv	cv	cv	cv	cv		cv
udents with the r	most significant c	ognitive disabilities	who take an alter	rnate assessment: I	Number (Percent)	RV (RV %)							RV (RV %)							CV (CV
urrent English earners (EL)	cv													cv	cv	cv	cv	cv		cv
on-English arners cludes irmer EL onitored 1-4 ars)	cv	32.35	25.00	22.06	20.59	42.65	41.27	22.22	19.05	17.46	36.51	36.51	46.57	cv	cv	cv	cv	cv		cv
rmer English arner lonitored 1-4 ars)	cv													cv	cv	cv	cv	cv		cv
	nglish Learners (R	AEL) Excluded fron	n Accountability In	dicators: Number (F	Percent)	RV (RV %)							RV (RV %)							(
omeless	CV						N<10	N<10	N<10	N<10	N<10	0.00	30.47	CV	cv	cv	cv	cv		CV
nildren in ster Care	cv													cv	cv	cv	cv	cv		cv
nildren with arent that is ilitary onnected	cv													cv	cv	cv	cv	cv		cv
fted and elented	cv	N<10	N<10	N<10	N<10	N<10	N<10	N<10	N<10	N<10	N<10	100.00	91.19	cv	cv	cv	cv	cv		cv
male udents	cv	RV	RV	28.57	28.57	57.14	39.39	RV	RV	18.18	42.42	42.42	50.06	cv	cv	cv	cv	cv		cv
ale Students	cv	36.36	36.36	RV	RV	27.27	43.33	RV	RV	16.67	30.00	30.00	40.24	cv	cv	cv	cv	cv		cv
igrant	cv													cv	cv	cv	cv	cv		cv



Amanda Gist Elementary School - 0302006

Cotter School District - 0302000

																	2019-2020			
	% Tested 2019-2020	In Need of Support	Close	Ready	Exceeding	Ready or Exceeding	In Need of Support	Close	Ready	Exceeding	Ready or Exceeding	District Avg Ready or Exceeding	State Avg Ready or Exceeding	In Need of Support	Close	Ready	Exceeding	Ready or Exceeding	District Avg Ready or Exceeding	State Av Ready o Exceedin
4th Grade M	athematic	s																		
All Students Percentage of Students	cv	RV	30.88	45.59	RV	58.82	RV	42.86	33.33	RV	39.68	39.68	53.37	cv	cv	cv	cv	cv		cv
All Students Numbe	er of Students	RV	21	31	RV	40	RV	27	21	RV	25			CV	cv	cv	cv	cv		
African American	cv													cv	cv	cv	cv	cv		cv
Hispanic	cv	N<10	N<10	N<10	N<10	N<10	N<10	N<10	N<10	N<10	N<10	0.00	50.45	cv	cv	cv	cv	cv		cv
Caucasian	CV	RV	32.31	46.15	RV	60.00	RV	42.62	34.43	RV	40.98	40.98	61.45	cv	cv	cv	cv	cv		cv
Economically Disadvantaged	cv	RV	30.88	45.59	RV	58.82	RV	42.86	33.33	RV	39.68	39.68	45.01	cv	cv	cv	cv	cv		cv
Non- Economically Disadvantaged	cv													cv	cv	cv	cv	cv		cv
Students with Disabilities	cv	RV	RV	16.67	<5%	16.67	N<10	N<10	N<10	N<10	N<10	0.00	20.00	cv	cv	cv	cv	cv		cv
Students without Disabilities	cv	RV	30.36	51.79	RV	67.86	RV	44.64	37.50	RV	44.64	44.64	59.15	cv	cv	cv	cv	cv		cv
Students with the m	nost significant co	ognitive disabilities	who take an alter	rnate assessment: I	Number (Percent)	RV (RV %)							RV (RV %)							CV (CV %
Current English Learners (EL)	cv													cv	cv	cv	cv	cv		cv
Non-English Learners (includes Former EL Monitored 1-4 years)	cv	RV	30.88	45.59	RV	58.82	RV	42.86	33.33	RV	39.68	39.68	53.85	cv	cv	cv	cv	cv		cv
Former English Learner (Monitored 1-4 years)	cv													cv	cv	cv	cv	cv		cv
Recently Arrived En	glish Leamers (R	AEL) Excluded fron	n Accountability In	dicators: Number (I	Percent)	RV (RV %)							RV (RV %)							(%
Homeless	cv						N<10	N<10	N<10	N<10	N<10	44.44	37.75	cv	cv	cv	cv	cv		cv
Children in Foster Care	cv													cv	cv	cv	cv	cv		cv
Children with Parent that is Military Connected	cv													cv	cv	cv	cv	cv		cv
Gifted and Talented	cv	N<10	N<10	N<10	N<10	N<10	N<10	N<10	N<10	N<10	N<10	80.00	92.26	cv	cv	cv	cv	cv		cv
Female Students	cv	RV	28.57	51.43	RV	65.71	RV	33.33	45.45	RV	51.52	51.52	53.08	cv	cv	cv	cv	cv		cv
Male Students	cv	RV	33.33	39.39	RV	51.52	RV	53.33	RV	6.67	26.67	26.67	53.64	cv	cv	cv	cv	cv		cv
Migrant	cv													cv	cv	cv	cv	cv		cv

N<10 is shown instead of a value if there are fewer than ten students is a subgroup, RV is Restricted Value. RV is used instead of a value so that information identifiable for individual students will not be shown.



Cotter School District - 0302000

Amanda Gist Elementary School - 0302006

MODULE: Achievement

MODULE: Achieve	ement																			
																	2019-2020			
	% Tested 2019-2020	In Need of Support	Close	Ready	Exceeding	Ready or Exceeding	In Need of Support	Close	Ready	Exceeding	Ready or Exceeding	District Avg Ready or Exceeding	State Avg Ready or Exceeding	In Need of Support	Close	Ready	Exceeding	Ready or Exceeding	District Avg Ready or Exceeding	State Av Ready o Exceedin
4th Grade S	cience																			
All Students Percentage of Students	cv	25.00	22.06	33.82	19.12	52.94	33.33	RV	31.75	RV	39.68	39.68	41.97	cv	cv	cv	cv	cv		cv
All Students Numb	er of Students	17	15	23	13	36	21	RV	20	RV	25			cv	cv	cv	cv	cv		
African American	cv													cv	cv	cv	cv	cv		cv
Hispanic	cv	N<10	N<10	N<10	N<10	N<10	N<10	N<10	N<10	N<10	N<10	50.00	33.93	cv	cv	cv	cv	cv		cv
Caucasian	cv	23.08	23.08	33.85	20.00	53.85	32.79	RV	31.15	RV	39.34	39.34	50.74	cv	cv	cv	cv	cv		cv
Economically Disadvantaged	cv	25.00	22.06	33.82	19.12	52.94	33.33	RV	31.75	RV	39.68	39.68	33.20	cv	cv	cv	cv	cv		cv
Non- Economically Disadvantaged	cv													cv	cv	cv	cv	cv		cv
Students with Disabilities	cv	RV	RV	16.67	16.67	33.33	N<10	N<10	N<10	N<10	N<10	14.29	13.55	cv	cv	cv	cv	cv		cv
Students without Disabilities	cv	19.64	23.21	37.50	19.64	57.14	RV	30.36	33.93	RV	42.86	42.86	46.89	cv	cv	cv	cv	cv		cv
Students with the	most significant o	ognitive disabilities	s who take an alte	rnate assessment:	Number (Percent)	RV (RV %)							RV (RV %)							CV (CV 9
Current English Learners (EL)	cv													cv	cv	cv	cv	cv		cv
Non-English Learners (includes Former EL Monitored 1-4 years)	cv	25.00	22.06	33.82	19.12	52.94	33.33	RV	31.75	RV	39.68	39.68	43.48	cv	cv	cv	cv	cv		cv
Former English Learner (Monitored 1-4 years)	cv													cv	cv	cv	cv	cv		cv
Recently Arrived E	nglish Leamers (F	RAEL) Excluded from	n Accountability In	ndicators: Number (Percent)	RV (RV %)							RV (RV %)							(%
Homeless	cv						N<10	N<10	N<10	N<10	N<10	22.22	29.28	cv	cv	cv	cv	cv		cv
Children in Foster Care	cv													cv	cv	cv	cv	cv		cv
Children with Parent that is Military Connected	cv													cv	cv	cv	cv	cv		cv
Gifted and Talented	cv	N<10	N<10	N<10	N<10	N<10	N<10	N<10	N<10	N<10	N<10	100.00	88.18	cv	cv	cv	cv	cv		cv
Female Students	cv	RV	RV	37.14	20.00	57.14	RV	30.30	30.30	RV	39.39	39.39	41.26	cv	cv	cv	cv	cv		cv
Male Students	cv	RV	RV	30.30	18.18	48.48	36.67	RV	33.33	RV	40.00	40.00	42.63	cv	cv	cv	cv	cv		cv
Migrant	cv													cv	cv	cv	CV	cv		CV



Amanda Gist Elementary School - 0302006

Cotter School District - 0302000

MODULE: Achievement

ODULE: Achieve	ement																			
																	2019-2020			
	% Tested 2019-2020	In Need of Support	Close	Ready	Exceeding	Ready or Exceeding	In Need of Support	Close	Ready	Exceeding	Ready or Exceeding	District Avg Ready or Exceeding	State Avg Ready or Exceeding	in Need of Support	Close	Ready	Exceeding	Ready or Exceeding	District Avg Ready or Exceeding	State Avg Ready or Exceeding
5th Grade E	nglish Lan	guage Arts	(ELA)																	
All Students Percentage of Students	cv	RV	RV	29.03	35.48	64.52	17.46	25.40	25.40	31.75	57.14	57.14	44.42	cv	cv	cv	cv	cv		cv
All Students Numb	ber of Students	RV	RV	18	22	40	11	16	16	20	36			cv	cv	cv	cv	cv		
African American	cv	N<10	N<10	N<10	N<10	N<10								cv	cv	cv	cv	cv		cv
Hispanic	cv	N<10	N<10	N<10	N<10	N<10	N<10	N<10	N<10	N<10	N<10	50.00	38.79	cv	cv	cv	cv	cv		cv
Caucasian	cv	RV	RV	30.00	36.67	66.67	RV	RV	26.67	31.67	58.33	58.33	52.14	cv	cv	cv	cv	cv		cv
Economically Disadvantaged	cv	RV	RV	29.03	35.48	64.52	17.46	25.40	25.40	31.75	57.14	57.14	34.87	cv	cv	cv	cv	cv		cv
Non- Economically Disadvantaged	cv													cv	cv	cv	cv	cv		cv
Students with Disabilities	cv	N<10	N<10	N<10	N<10	N<10	N<10	N<10	N<10	N<10	N<10	25.00	11.12	cv	cv	cv	cv	cv		cv
Students without Disabilities	cv	RV	RV	28.57	39.29	67.86	RV	RV	27.27	34.55	61.82	61.82	49.74	cv	cv	cv	cv	cv		cv
Students with the	most significant o	ognitive disabilities	who take an alter	rnate assessment:	Number (Percent)	RV (RV %)							RV (RV %)							CV (CV %)
Current English Learners (EL)	cv													cv	cv	cv	cv	cv		cv
Non-English Learners (includes Former EL Monitored 1-4 years)	cv	RV	RV	29.03	35.48	64.52	17.46	25.40	25.40	31.75	57.14	57.14	45.53	cv	cv	cv	cv	cv		cv
Former English Learner (Monitored 1-4 years)	cv													cv	cv	cv	cv	cv		cv
Recently Arrived E	English Learners (F	RAEL) Excluded from	Accountability In	dicators: Number (Percent)	RV (RV %)							RV (RV %)							(%)
Homeless	cv	N<10	N<10	N<10	N<10	N<10	N<10	N<10	N<10	N<10	N<10	0.00	29.55	cv	cv	cv	cv	cv		cv
Children in Foster Care	cv													cv	cv	cv	cv	cv		cv
Children with Parent that is Military Connected	cv													cv	cv	cv	cv	cv		cv
Gifted and Talented	cv	N<10	N<10	N<10	N<10	N<10	N<10	N<10	N<10	N<10	N<10	100.00	89.86	cv	cv	cv	cv	cv		cv
Female Students	cv	RV	RV	41.38	34.48	75.86	RV	RV	29.03	38.71	67.74	67.74	50.99	cv	cv	cv	cv	cv		cv
Male Students	cv	RV	30.30	RV	36.36	54.55	RV	37.50	RV	25.00	46.88	46.88	38.12	cv	cv	cv	cv	cv		cv
Migrant	CV													CV	CV	CV	cv	cv		CV



Cotter School District - 0302000

Amanda Gist Elementary School - 0302006

MODULE: Achieve	ment																			
																	2019-2020			
	% Tested 2019-2020	In Need of Support	Close	Ready	Exceeding	Ready or Exceeding	In Need of Support	Close	Ready	Exceeding	Ready or Exceeding	District Avg Ready or Exceeding	State Avg Ready or Exceeding	In Need of Support	Close	Ready	Exceeding	Ready or Exceeding	District Avg Ready or Exceeding	State Avg Ready or Exceeding
5th Grade M	athematic	s																		
All Students Percentage of Students	cv	RV	RV	46.77	29.03	75.81	RV	RV	58.73	17.46	76.19	76.19	48.82	cv	cv	cv	cv	cv		cv
All Students Number	er of Students	RV	RV	29	18	47	RV	RV	37	11	48			cv	cv	cv	cv	cv		
African American	cv	N<10	N<10	N<10	N<10	N<10								cv	cv	cv	cv	cv		cv
Hispanic	cv	N<10	N<10	N<10	N<10	N<10	N<10	N<10	N<10	N<10	N<10	50.00	44.97	cv	cv	cv	cv	cv		cv
Caucasian	cv	RV	RV	48.33	30.00	78.33	RV	18.33	61.67	RV	78.33	78.33	57.29	cv	cv	cv	cv	cv		cv
Economically Disadvantaged	cv	RV	RV	46.77	29.03	75.81	RV	RV	58.73	17.46	76.19	76.19	39.40	cv	cv	cv	cv	cv		cv
Non- Economically Disadvantaged	cv													cv	cv	cv	cv	cv		cv
Students with Disabilities	cv	N<10	N<10	N<10	N<10	N<10	N<10	N<10	N<10	N<10	N<10	50.00	12.66	cv	cv	cv	cv	cv		cv
Students without Disabilities	cv	RV	RV	50.00	28.57	78.57	RV	RV	61.82	18.18	80.00	80.00	54.60	cv	cv	cv	cv	cv		cv
Students with the n	nost significant c	ognitive disabilities	who take an alter	rnate assessment: I	Number (Percent)	RV (RV %)							RV (RV %)							CV (CV %)
Current English Learners (EL)	cv													cv	cv	cv	cv	cv		cv
Non-English Learners (includes Former EL Monitored 1-4 years)	cv	RV	RV	46.77	29.03	75.81	RV	RV	58.73	17.46	76.19	76.19	49.58	cv	cv	cv	cv	cv		cv
Former English Learner (Monitored 1-4 years)	cv													cv	cv	cv	cv	cv		cv
Recently Arrived En	nglish Learners (R	AEL) Excluded from	n Accountability In	dicators: Number (I	Percent)	RV (RV %)							RV (RV %)							(%)
Homeless	cv	N<10	N<10	N<10	N<10	N<10	N<10	N<10	N<10	N<10	N<10	100.00	33.02	CV	cv	cv	cv	cv		cv
Children in Foster Care	cv													cv	cv	cv	cv	cv		cv
Children with Parent that is Military Connected	cv													cv	cv	cv	cv	cv		cv
Gifted and Talented	cv	N<10	N<10	N<10	N<10	N<10	N<10	N<10	N<10	N<10	N<10	75.00	89.56	cv	cv	cv	cv	cv		cv
Female	cv	RV	RV	51.72	27.59	79.31	RV	RV	54.84	16.13	70.97	70.97	49.75	cv	cv	cv	cv	cv		cv
Students														01/	01/	61/	cv	01/		cv
Male Students	cv	RV	RV	42.42	30.30	72.73	RV	RV	62.50	18.75	81.25	81.25	47.92	cv	cv	cv	CV	cv		CV



Cotter School District - 0302000

Amanda Gist Elementary School - 0302006

MODULE: Achieve	ment																			
																	2019-2020			
	% Tested 2019-2020	In Need of Support	Close	Ready	Exceeding	Ready or Exceeding	in Need of Support	Close	Ready	Exceeding	Ready or Exceeding	District Avg Ready or Exceeding	State Avg Ready or Exceeding	In Need of Support	Close	Ready	Exceeding	Ready or Exceeding	District Avg Ready or Exceeding	State Avg Ready or Exceeding
5th Grade So	cience																			
All Students Percentage of Students	cv	RV	RV	38.71	29.03	67.74	22.22	22.22	36.51	19.05	55.56	55.56	40.46	cv	cv	cv	cv	cv		cv
All Students Number	er of Students	RV	RV	24	18	42	14	14	23	12	35			cv	cv	cv	cv	cv		
African American	cv	N<10	N<10	N<10	N<10	N<10								cv	cv	cv	cv	cv		cv
Hispanic	cv	N<10	N<10	N<10	N<10	N<10	N<10	N<10	N<10	N<10	N<10	50.00	33.35	cv	cv	cv	cv	cv		cv
Caucasian	cv	RV	RV	38.33	30.00	68.33	20.00	23.33	36.67	20.00	56.67	56.67	49.72	cv	cv	cv	cv	cv		cv
Economically Disadvantaged	cv	RV	RV	38.71	29.03	67.74	22.22	22.22	36.51	19.05	55.56	55.56	30.93	cv	cv	cv	cv	cv		cv
Non- Economically Disadvantaged	cv													cv	cv	cv	cv	cv		cv
Students with Disabilities	cv	N<10	N<10	N<10	N<10	N<10	N<10	N<10	N<10	N<10	N<10	25.00	12.09	cv	cv	cv	cv	cv		cv
Students without Disabilities	cv	RV	RV	39.29	32.14	71.43	18.18	21.82	40.00	20.00	60.00	60.00	44.99	cv	cv	cv	cv	cv		cv
Students with the n	nost significant c	ognitive disabilities	who take an alter	rnate assessment: I	Number (Percent)	RV (RV %)							RV (RV %)							CV (CV %)
Current English Learners (EL)	cv													cv	cv	cv	cv	cv		cv
Non-English Learners (includes Former EL Monitored 1-4 years)	cv	RV	RV	38.71	29.03	67.74	22.22	22.22	36.51	19.05	55.56	55.56	41.77	cv	cv	cv	cv	cv		cv
Former English Learner (Monitored 1-4 years)	cv													cv	cv	cv	cv	cv		cv
Recently Arrived En	nglish Learners (R	RAEL) Excluded from	n Accountability In	dicators: Number (I	Percent)	RV (RV %)							RV (RV %)							(%)
Homeless	cv	N<10	N<10	N<10	N<10	N<10	N<10	N<10	N<10	N<10	N<10	66.67	27.13	CV	cv	cv	cv	cv		cv
Children in Foster Care	cv													cv	cv	cv	cv	cv		cv
Children with Parent that is Military Connected	cv													cv	cv	cv	cv	cv		cv
Gifted and Talented	cv	N<10	N<10	N<10	N<10	N<10	N<10	N<10	N<10	N<10	N<10	75.00	86.11	cv	cv	cv	cv	cv		cv
Female	cv	RV	RV	41.38	24.14	65.52	RV	RV	32.26	12.90	45.16	45.16	39.93	cv	cv	cv	cv	cv		cv
Students																				
Students Male Students	cv	RV	RV	36.36	33.33	69.70	RV	RV	40.63	25.00	65.63	65.63	40.96	cv	cv	cv	cv	cv		cv



Cotter School District - 0302000

Amanda Gist Elementary School - 0302006

MODU	LE: A	chi	evem	ent
------	-------	-----	------	-----

																	2019-2020			
	% Tested 2019-2020	In Need of Support	Close	Ready	Exceeding	Ready or Exceeding	In Need of Support	Close	Ready	Exceeding	Ready or Exceeding	District Avg Ready or Exceeding	State Avg Ready or Exceeding	In Need of Support	Close	Ready	Exceeding	Ready or Exceeding	District Avg Ready or Exceeding	State A Ready (Exceedi
Sth Grade Er	nglish Lang	guage Arts	(ELA)																	
All Students Percentage of Students	cv	22.22	19.05	23.81	34.92	58.73	20.29	26.09	27.54	26.09	53.62	53.62	46.13	cv	cv	cv	cv	cv		cv
All Students Number	er of Students	14	12	15	22	37	14	18	19	18	37			cv	cv	cv	cv	cv		
African American	cv						N<10	N<10	N<10	N<10	N<10	0.00	24.73	cv	cv	cv	cv	cv		cv
Hispanic	cv	N<10	N<10	N<10	N<10	N<10	N<10	N<10	N<10	N<10	N<10	0.00	39.28	cv	cv	cv	cv	cv		cv
Caucasian	cv	20.34	18.64	25.42	35.59	61.02	20.90	23.88	28.36	26.87	55.22	55.22	54.69	cv	cv	cv	cv	cv		cv
Economically Disadvantaged	cv	22.22	19.05	23.81	34.92	58.73	20.29	26.09	27.54	26.09	53.62	53.62	36.16	cv	cv	cv	cv	cv		cv
Non- Economically Disadvantaged	cv													cv	cv	cv	cv	cv		cv
Students with Disabilities	cv	N<10	N<10	N<10	N<10	N<10	N<10	N<10	N<10	N<10	N<10	12.50	11.37	cv	cv	cv	cv	cv		cv
Students without Disabilities	cv	22.03	16.95	25.42	35.59	61.02	RV	RV	29.51	29.51	59.02	59.02	51.59	cv	cv	cv	cv	cv		cv
Students with the r	most significant c	ognitive disabilities	who take an alter	rnate assessment: I	Number (Percent)	RV (RV %)							RV (RV %)							CV (CV
Current English Learners (EL)	cv													cv	cv	cv	cv	cv		cv
Non-English Learners Includes Former EL Monitored 1-4 years)	cv	22.22	19.05	23.81	34.92	58.73	20.29	26.09	27.54	26.09	53.62	53.62	47.68	cv	cv	cv	cv	cv		cv
Former English Learner (Monitored 1-4 years)	cv													cv	cv	cv	cv	cv		cv
	nglish Learners (R	RAEL) Excluded from	n Accountability In	dicators: Number (I	Percent)	RV (RV %)							RV (RV %)							(
Homeless	cv	N<10	N<10	N<10	N<10	N<10	N<10	N<10	N<10	N<10	N<10	33.33	30.30	cv	cv	cv	cv	cv		cv
Children in oster Care	cv													cv	cv	cv	cv	cv		cv
Children with Parent that is Military Connected	cv	N<10	N<10	N<10	N<10	N<10								cv	cv	cv	cv	cv		cv
ifted and alented	cv	N<10	N<10	N<10	N<10	N<10	N<10	N<10	N<10	N<10	N<10	100.00	91.31	cv	cv	cv	cv	cv		cv
emale tudents	cv	RV	30.30	RV	36.36	57.58	RV	RV	31.25	31.25	62.50	62.50	52.40	cv	cv	cv	cv	cv		cv
Male Students	cv	33.33	RV	RV	33.33	60.00	27.03	27.03	RV	RV	45.95	45.95	40.14	cv	cv	cv	cv	cv		cv
Migrant	cv													cv	cv	cv	cv	cv		cv



Cotter School District - 0302000

Amanda Gist Elementary School - 0302006

MODI	III E-	Achi	evem	ant

IODULE: Achieve	ment																			
																	2019-2020			
	% Tested 2019-2020	In Need of Support	Close	Ready	Exceeding	Ready or Exceeding	in Need of Support	Close	Ready	Exceeding	Ready or Exceeding	District Avg Ready or Exceeding	State Avg Ready or Exceeding	In Need of Support	Close	Ready	Exceeding	Ready or Exceeding	District Avg Ready or Exceeding	State Avg Ready or Exceeding
th Grade M	athematic	s																		
All Students Percentage of Students	cv	RV	RV	41.27	36.51	77.78	RV	RV	42.03	27.54	69.57	69.57	53.22	cv	cv	cv	cv	cv		cv
All Students Numbe	er of Students	RV	RV	26	23	49	RV	RV	29	19	48			cv	cv	cv	cv	cv		
African American	cv						N<10	N<10	N<10	N<10	N<10	0.00	27.74	cv	cv	cv	cv	cv		cv
Hispanic	cv	N<10	N<10	N<10	N<10	N<10	N<10	N<10	N<10	N<10	N<10	100.00	49.31	cv	cv	cv	cv	cv		cv
Caucasian	cv	RV	RV	40.68	37.29	77.97	RV	RV	41.79	28.36	70.15	70.15	62.23	cv	cv	cv	cv	cv		cv
Economically Disadvantaged	cv	RV	RV	41.27	36.51	77.78	RV	RV	42.03	27.54	69.57	69.57	43.79	cv	cv	cv	cv	cv		cv
Non- Economically Disadvantaged	cv													cv	cv	cv	cv	cv		cv
Students with Disabilities	cv	N<10	N<10	N<10	N<10	N<10	N<10	N<10	N<10	N<10	N<10	50.00	15.01	cv	cv	cv	cv	cv		cv
Students without Disabilities	cv	RV	RV	44.07	37.29	81.36	RV	RV	44.26	27.87	72.13	72.13	59.24	cv	cv	cv	cv	cv		cv
Students with the n	nost significant c	ognitive disabilities	who take an alter	rnate assessment: I	Number (Percent)	RV (RV %)							RV (RV %)							CV (CV %)
Current English Learners (EL)	cv													cv	cv	cv	cv	cv		cv
Non-English Learners includes Former EL Monitored 1-4 years)	cv	RV	RV	41.27	36.51	77.78	RV	RV	42.03	27.54	69.57	69.57	54.05	cv	cv	cv	cv	cv		cv
ormer English earner Monitored 1-4 rears)	cv													cv	cv	cv	cv	cv		cv
Recently Arrived En	nglish Learners (R	AEL) Excluded from	n Accountability In	dicators: Number (I	Percent)	RV (RV %)							RV (RV %)							(%)
Homeless	cv	N<10	N<10	N<10	N<10	N<10	N<10	N<10	N<10	N<10	N<10	66.67	36.86	CV	cv	cv	cv	cv		cv
Children in Foster Care	cv													cv	cv	cv	cv	cv		cv
Children with Parent that is Military Connected	cv	N<10	N<10	N<10	N<10	N<10								cv	cv	cv	cv	cv		cv
aifted and alented	cv	N<10	N<10	N<10	N<10	N<10	N<10	N<10	N<10	N<10	N<10	100.00	91.43	cv	cv	cv	cv	cv		cv
emale itudents	cv	RV	RV	36.36	36.36	72.73	RV	RV	43.75	25.00	68.75	68.75	55.38	cv	cv	cv	cv	cv		cv
	cv	RV	RV	46.67	36.67	83.33	RV	RV	40.54	29.73	70.27	70.27	51.16	cv	cv	cv	cv	cv		cv
Male Students																				



Cotter School District - 0302000

Amanda Gist Elementary School - 0302006

MODULE: Achievement

MODULE: Achieve	ment																			
																	2019-2020			
	% Tested 2019-2020	In Need of Support	Close	Ready	Exceeding	Ready or Exceeding	in Need of Support	Close	Ready	Exceeding	Ready or Exceeding	District Avg Ready or Exceeding	State Avg Ready or Exceeding	In Need of Support	Close	Ready	Exceeding	Ready or Exceeding	District Avg Ready or Exceeding	State Avg Ready or Exceeding
6th Grade Sc	cience																			
All Students Percentage of Students	cv	25.40	19.05	28.57	26.98	55.56	17.39	30.43	26.09	26.09	52.17	52.17	45.57	cv	cv	cv	cv	cv		cv
All Students Numbe	er of Students	16	12	18	17	35	12	21	18	18	36			cv	cv	cv	cv	cv		
African American	cv						N<10	N<10	N<10	N<10	N<10	0.00	20.95	cv	cv	cv	cv	cv		cv
Hispanic	cv	N<10	N<10	N<10	N<10	N<10	N<10	N<10	N<10	N<10	N<10	0.00	37.21	cv	cv	cv	cv	cv		cv
Caucasian	cv	23.73	18.64	28.81	28.81	57.63	16.42	29.85	26.87	26.87	53.73	53.73	55.55	cv	cv	cv	cv	cv		cv
Economically Disadvantaged	cv	25.40	19.05	28.57	26.98	55.56	17.39	30.43	26.09	26.09	52.17	52.17	35.56	cv	cv	cv	cv	cv		cv
Non- Economically Disadvantaged	cv													cv	cv	cv	cv	cv		cv
Students with Disabilities	cv	N<10	N<10	N<10	N<10	N<10	N<10	N<10	N<10	N<10	N<10	25.00	12.85	cv	cv	cv	cv	cv		cv
Students without Disabilities	cv	23.73	18.64	28.81	28.81	57.63	RV	31.15	RV	27.87	55.74	55.74	50.71	cv	cv	cv	cv	cv		cv
Students with the n	nost significant o	ognitive disabilities	who take an alter	rnate assessment: I	Number (Percent)	RV (RV %)							RV (RV %)							CV (CV %)
Current English Learners (EL)	cv													cv	cv	cv	cv	cv		cv
Non-English Learners (includes Former EL Monitored 1-4 years)	cv	25.40	19.05	28.57	26.98	55.56	17.39	30.43	26.09	26.09	52.17	52.17	47.23	cv	cv	cv	cv	cv		cv
Former English Learner (Monitored 1-4 years)	cv													cv	cv	cv	cv	cv		cv
	glish Leamers (F	RAEL) Excluded from	n Accountability In	dicators: Number (I	Percent)	RV (RV %)							RV (RV %)							(%)
Homeless	CV	N<10	N<10	N<10	N<10	N<10	N<10	N<10	N<10	N<10	N<10	0.00	28.38	cv	cv	cv	cv	cv		cv
Children in Foster Care	cv													cv	cv	cv	cv	cv		cv
Children with Parent that is Military Connected	cv	N<10	N<10	N<10	N<10	N<10								cv	cv	cv	cv	cv		cv
Gifted and Falented	cv	N<10	N<10	N<10	N<10	N<10	N<10	N<10	N<10	N<10	N<10	100.00	89.55	cv	cv	cv	cv	cv		cv
emale Students	cv	RV	RV	30.30	24.24	54.55	RV	34.38	RV	28.13	53.13	53.13	46.39	cv	cv	cv	cv	cv		cv
	cv	RV	RV	26.67	30.00	56.67	RV	27.03	27.03	RV	51.35	51.35	44.78	cv	cv	cv	cv	cv		cv
Male Students																				



Cotter School District - 0302000

Amanda Gist Elementary School - 0302006

MODULE: Growth

			2017-	2018					2018-	2019					2019-	2020		
	English Language Arts (ELA)	Math	Average ELA + Math (Content)	Science	ELP*	Content** with ELP	English Language Arts (ELA)	Math	Average ELA + Math (Content)	Science	ELP*	Content** with ELP	English Language Arts (ELA)	Math	Average ELA + Math (Content)	Science	ELP*	Content** with ELP
Grade 3																		
All Students	77.2873	75.1130	76.2002	N/A	N<10		77.2322	78.1110	77.6716	N/A	N<10		cv	cv	cv	N/A	cv	cv
African-American				N/A						N/A			cv	cv	cv	N/A	cv	cv
Hispanic	N<10	N<10	N<10	N/A	N<10		N<10	N<10	N<10	N/A	N<10		cv	cv	cv	N/A	cv	cv
Caucasian	77.0786	74.7437	75.9111	N/A	N<10		77.3615	78.1047	77.7331	N/A	N<10		cv	cv	cv	N/A	cv	cv
Economically Disadvantaged	77.2873	75.1130	76.2002	N/A	N<10		77.2322	78.1110	77.6716	N/A	N<10		cv	cv	cv	N/A	cv	cv
Non-Economically Disadvantaged				N/A						N/A			cv	cv	cv	N/A	cv	cv
Students with Disabilities	75.4722	70.9433	73.2077	N/A	N<10		77.3097	78.1087	77.7092	N/A	N<10		cv	cv	cv	N/A	cv	cv
Students without Disabilities	77.6819	76.0195	76.8507	N/A	N<10		77.2038	78.1118	77.6578	N/A	N<10		cv	cv	cv	N/A	cv	cv
Current English Learners (EL)				N/A			N<10	N<10	N<10	N/A	N<10		cv	cv	cv	N/A	cv	cv
Non-English Learners (includes Former EL Monitored 1-4 years)	77.2873	75.1130	76.2002	N/A	N<10		77.3390	78.1974	77.7682	N/A	N<10		cv	cv	cv	N/A	cv	cv
Former English Learner (Monitored 1-4 years)				N/A						N/A			cv	cv	cv	N/A	cv	cv
Homeless				N/A			N<10	N<10	N<10	N/A	N<10		cv	cv	cv	N/A	cv	cv
Children in Foster Care				N/A						N/A			cv	cv	cv	N/A	cv	cv
Children with Parent that is Military Connected				N/A						N/A			cv	cv	cv	N/A	cv	cv
Gifted and Talented	N<10	N<10	N<10	N/A	N<10		N<10	N<10	N<10	N/A	N<10		cv	cv	cv	N/A	cv	cv
Female Students	77.9152	72.8464	75.3808	N/A	N<10		85.0320	81.2323	83.1322	N/A	N<10		cv	cv	cv	N/A	cv	cv
Male Students	76.6594	77.3797	77.0196	N/A	N<10		72.1852	76.0913	74.1383	N/A	N<10		cv	cv	cv	N/A	cv	cv
Migrant				N/A						N/A			cv	cv	cv	N/A	cv	cv

CV is shown instead of a value because the ACT Aspire assessment was not given in school year 2019-2020 due to the COVID-19 outbreak.

^{*}ELP is English Learner Progress toward English language proficiency from ELPA21. Content with ELP is the school growth score. ELP is proportionately weighted in school growth depending on the percentage of students with ELP growth. Schools without a tested grade get growth from their paired school.

													,					
									2018-	2019					2019-	2020		
	English Language Arts (ELA)	Math	Average ELA + Math (Content)	Science	ELP*	Content** with ELP	English Language Arts (ELA)	Math	Average ELA + Math (Content)	Science	ELP*	Content** with ELP	English Language Arts (ELA)	Math	Average ELA + Math (Content)	Science	ELP*	Content** with ELP
Grade 4																		
All Students	78.2025	77.2253	77.7139	81.9790	N<10		74.6467	70.9132	72.7799	77.3335	N<10		cv	cv	cv	cv	cv	cv
African-American													cv	cv	cv	cv	cv	cv
Hispanic	N<10	N<10	N<10	N<10	N<10		N<10	N<10	N<10	N<10	N<10		CV	cv	cv	cv	cv	cv
Caucasian	78.6013	77.8996	78.2504	82.1364	N<10		74.1898	71.0543	72.6221	76.9446	N<10		cv	cv	cv	cv	cv	cv
Economically Disadvantaged	78.2025	77.2253	77.7139	81.9790	N<10		74.6467	70.9132	72.7799	77.3335	N<10		cv	cv	cv	cv	cv	cv
Non-Economically Disadvantaged													cv	cv	cv	cv	cv	cv
Students with Disabilities	71.5461	71.3371	71.4416	80.1183	N<10		N<10	N<10	N<10	N<10	N<10		cv	cv	cv	cv	cv	cv
Students without Disabilities	79.6548	78.5099	79.0824	82.3512	N<10		75.3406	71.6270	73.4838	78.1095	N<10		cv	cv	cv	cv	cv	cv
Current English Learners (EL)													cv	cv	cv	cv	cv	cv
Non-English Learners (includes Former EL Monitored 1-4 years)	78.2025	77.2253	77.7139	81.9790	N<10		74.6467	70.9132	72.7799	77.3335	N<10		cv	cv	cv	cv	cv	cv
Former English Learner (Monitored 1-4 years)													cv	cv	cv	cv	cv	cv
Homeless							N<10	N<10	N<10	N<10	N<10		cv	cv	cv	cv	cv	cv
Children in Foster Care													cv	cv	cv	cv	cv	cv
Children with Parent that is Military Connected													cv	cv	cv	cv	cv	cv
Gifted and Talented	N<10	N<10	N<10	N<10	N<10		N<10	N<10	N<10	N<10	N<10		cv	cv	cv	cv	cv	cv
Female Students	79.6462	78.4806	79.0634	80.6578	N<10		74.8526	72.9426	73.8976	77.7195	N<10		cv	cv	cv	cv	cv	cv
Male Students	76.6234	75.8523	76.2378	83.4707	N<10		74.4266	68.7438	71.5852	76.9209	N<10		CV	cv	cv	cv	cv	cv
Migrant													cv	cv	cv	cv	cv	cv

CV is shown instead of a value because the ACT Aspire assessment was not given in school year 2019-2020 due to the COVID-19 outbreak.

^{*}ELP is English Learner Progress toward English language proficiency from ELPA21. Content with ELP is the school growth score. ELP is proportionately weighted in school growth depending on the percentage of students with ELP growth. Schools without a tested grade get growth from their paired school.



Cotter School District - 0302000

Amanda Gist Elementary School - 0302006

MODULE: Growth

			2017-	2018					2018-	2019					2019-	2020		
	English Language Arts (ELA)	Math	Average ELA + Math (Content)	Science	ELP*	Content** with ELP	English Language Arts (ELA)	Math	Average ELA + Math (Content)	Science	ELP*	Content** with ELP	English Language Arts (ELA)	Math	Average ELA + Math (Content)	Science	ELP*	Content** with ELP
Grade 5																		
All Students	86.3154	93.3739	89.8446	88.6628	N<10		84.9990	87.9320	86.4655	82.2198	N<10		cv	cv	cv	cv	cv	cv
African-American	N<10	N<10	N<10	N<10	N<10								cv	cv	cv	cv	cv	cv
Hispanic	N<10	N<10	N<10	N<10	N<10		N<10	N<10	N<10	N<10	N<10		cv	cv	cv	cv	cv	cv
Caucasian	85.9840	93.5021	89.7431	88.3335	N<10		85.0425	88.9300	86.9863	82.8984	N<10		cv	cv	cv	cv	cv	cv
Economically Disadvantaged	86.3154	93.3739	89.8446	88.6628	N<10		84.9990	87.9320	86.4655	82.2198	N<10		cv	cv	cv	cv	cv	cv
Non-Economically Disadvantaged													cv	cv	cv	cv	cv	cv
Students with Disabilities	N<10	N<10	N<10	N<10	N<10		N<10	N<10	N<10	N<10	N<10		cv	cv	cv	cv	cv	cv
Students without Disabilities	86.3080	92.4935	89.4007	89.6521	N<10		85.3324	88.9440	87.1382	82.9422	N<10		cv	cv	cv	cv	cv	cv
Current English Learners (EL)													cv	cv	cv	cv	cv	cv
Non-English Learners (includes Former EL Monitored 1-4 years)	86.3154	93.3739	89.8446	88.6628	N<10		84.9990	87.9320	86.4655	82.2198	N<10		cv	cv	cv	cv	cv	cv
Former English Learner (Monitored 1-4 years)													cv	cv	cv	cv	cv	cv
Homeless	N<10	N<10	N<10	N<10	N<10		N<10	N<10	N<10	N<10	N<10		cv	cv	cv	cv	cv	cv
Children in Foster Care													cv	cv	cv	cv	cv	cv
Children with Parent that is Military Connected													cv	cv	cv	cv	cv	cv
Gifted and Talented	N<10	N<10	N<10	N<10	N<10		N<10	N<10	N<10	N<10	N<10		cv	cv	cv	cv	cv	cv
Female Students	86.4304	92.3640	89.3972	87.6643	N<10		85.6728	87.4597	86.5662	77.8092	N<10		cv	cv	cv	cv	cv	cv
Male Students	86.2143	94.2613	90.2378	89.5402	N<10		84.3028	88.4200	86.3614	86.7773	N<10		cv	cv	cv	cv	cv	cv
Migrant													cv	cv	cv	cv	cv	cv

CV is shown instead of a value because the ACT Aspire assessment was not given in school year 2019-2020 due to the COVID-19 outbreak.

^{*}ELP is English Learner Progress toward English language proficiency from ELPA21. Content with ELP is the school growth score. ELP is proportionately weighted in school growth depending on the percentage of students with ELP growth. Schools without a tested grade get growth from their paired school.

													,					
															2019-	2020		
	English Language Arts (ELA)	Math	Average ELA + Math (Content)	Science	ELP*	Content** with ELP	English Language Arts (ELA)	Math	Average ELA + Math (Content)	Science	ELP*	Content** with ELP	English Language Arts (ELA)	Math	Average ELA + Math (Content)	Science	ELP*	Content** with ELP
Grade 6																		
All Students	79.7608	83.6588	81.7098	76.8261	N<10		78.5516	83.4462	80.9989	79.0233	N<10		cv	cv	cv	cv	cv	cv
African-American							N<10	N<10	N<10	N<10	N<10		cv	cv	cv	cv	cv	cv
Hispanic	N<10	N<10	N<10	N<10	N<10		N<10	N<10	N<10	N<10	N<10		cv	cv	cv	cv	cv	cv
Caucasian	80.1904	83.9005	82.0454	77.1435	N<10		78.4589	83.1678	80.8134	78.8538	N<10		cv	cv	cv	cv	cv	cv
Economically Disadvantaged	79.7608	83.6588	81.7098	76.8261	N<10		78.5516	83.4462	80.9989	79.0233	N<10		cv	cv	cv	cv	cv	cv
Non-Economically Disadvantaged													cv	cv	cv	cv	cv	cv
Students with Disabilities	N<10	N<10	N<10	N<10	N<10		N<10	N<10	N<10	N<10	N<10		cv	cv	cv	cv	cv	cv
Students without Disabilities	79.2035	83.9420	81.5727	76.7384	N<10		78.6666	82.9696	80.8181	79.7358	N<10		cv	cv	cv	cv	cv	cv
Current English Learners (EL)													cv	cv	cv	cv	cv	cv
Non-English Learners (includes Former EL Monitored 1-4 years)	79.7608	83.6588	81.7098	76.8261	N<10		78.5516	83.4462	80.9989	79.0233	N<10		cv	cv	cv	cv	cv	cv
Former English Learner (Monitored 1-4 years)													cv	cv	cv	cv	cv	cv
Homeless	N<10	N<10	N<10	N<10	N<10		N<10	N<10	N<10	N<10	N<10		cv	cv	cv	cv	cv	cv
Children in Foster Care													cv	cv	cv	cv	cv	cv
Children with Parent that is Military Connected	N<10	N<10	N<10	N<10	N<10								cv	cv	cv	cv	cv	cv
Gifted and Talented	N<10	N<10	N<10	N<10	N<10		N<10	N<10	N<10	N<10	N<10		cv	cv	cv	cv	cv	cv
Female Students	80.4124	84.6058	82.5091	76.2649	N<10		79.0159	84.9448	81.9803	81.9648	N<10		cv	cv	cv	cv	cv	cv
Male Students	79.0194	82.5811	80.8003	77.4647	N<10		78.1404	82.1189	80.1297	76.4179	N<10		cv	cv	cv	cv	cv	cv
Migrant													cv	cv	cv	cv	cv	cv

CV is shown instead of a value because the ACT Aspire assessment was not given in school year 2019-2020 due to the COVID-19 outbreak.

^{*}ELP is English Learner Progress toward English language proficiency from ELPA21. Content with ELP is the school growth score. ELP is proportionately weighted in school growth depending on the percentage of students with ELP growth. Schools without a tested grade get growth from their paired school.



Cotter School District - 0302000

Amanda Gist Elementary School - 0302006

MODULE: Growth

			2017-						2018-	2019					2019-	2020		
	English Language Arts (ELA)	Math	Average ELA + Math (Content)	Science	ELP*	Content** with ELP	English Language Arts (ELA)	Math	Average ELA + Math (Content)	Science	ELP*	Content** with ELP	English Language Arts (ELA)	Math	Average ELA + Math (Content)	Science	ELP*	Content** with ELP
All Grades																		
All Students	80.4226	82.4148	81.4187	82.4785	N<10		78.9019	80.2482	79.5750	79.5238	N<10		cv	cv	cv	cv	cv	cv
African-American	N<10	N<10	N<10	N<10	N<10		N<10	N<10	N<10	N<10	N<10		cv	cv	cv	cv	cv	cv
Hispanic	N<10	N<10	N<10	N<10	N<10		N<10	N<10	N<10	N<10	N<10		cv	cv	cv	cv	cv	cv
Caucasian	80.5058	82.5858	81.5458	82.5908	N<10		78.7916	80.4451	79.6184	79.5419	N<10		cv	cv	CV	cv	cv	cv
Economically Disadvantaged	80.4226	82.4148	81.4187	82.4785	N<10		78.9019	80.2482	79.5750	79.5238	N<10		cv	cv	cv	cv	cv	cv
Non-Economically Disadvantaged													cv	cv	cv	cv	cv	cv
Students with Disabilities	77.5923	77.9134	77.7528	79.5363	N<10		77.0486	78.1690	77.6088	74.1273	N<10		cv	cv	cv	cv	cv	cv
Students without Disabilities	80.8439	83.0847	81.9643	82.8441	N<10		79.2347	80.6216	79.9282	80.2434	N<10		cv	cv	cv	cv	cv	cv
Current English Learners (EL)							N<10	N<10	N<10	N<10	N<10		cv	cv	cv	cv	cv	cv
Non-English Learners (includes Former EL Monitored 1-4 years)	80.4226	82.4148	81.4187	82.4785	N<10		78.9330	80.2766	79.6048	79.5238	N<10		cv	cv	cv	cv	cv	cv
Former English Learner (Monitored 1-4 years)													cv	cv	cv	cv	cv	cv
Homeless	N<10	N<10	N<10	N<10	N<10		76.0974	83.8277	79.9625	83.2075	N<10		cv	cv	cv	cv	cv	cv
Children in Foster Care													cv	cv	cv	cv	cv	CV
Children with Parent that is Military Connected	N<10	N<10	N<10	N<10	N<10								cv	cv	cv	cv	cv	cv
Gifted and Talented	80.8494	93.8865	87.3680	89.3478	N<10		76.7907	81.2587	79.0247	89.8069	N<10		cv	cv	cv	cv	cv	cv
Female Students	81.0347	82.0565	81.5456	81.2580	N<10		80.8390	81.6771	81.2581	79.1645	N<10		cv	cv	cv	cv	cv	cv
Male Students	79.7955	82.7818	81.2886	83.7516	N<10		77.1615	78.9644	78.0629	79.8793	N<10		cv	cv	cv	cv	cv	cv
Migrant													cv	cv	cv	cv	cv	cv

CV is shown instead of a value because the ACT Aspire assessment was not given in school year 2019-2020 due to the COVID-19 outbreak.

^{*}ELP is English Learner Progress toward English language proficiency from ELPA21. Content with ELP is the school growth score. ELP is proportionately weighted in school growth depending on the percentage of students with ELP growth. Schools without a tested grade get growth from their paired school.



Cotter School District - 0302000

Amanda Gist Elementary School - 0302006

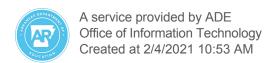
MODULE: English Language Proficiency of English Learners on English Language Proficiency Exam (ELPA21)

		2017-2018			2018-2019			2019-2020	
	Number ELs Tested	Number ELs Proficient	Percent ELs Proficient	Number ELs Tested	Number ELs Proficient	Percent ELs Proficient	Number ELs Tested	Number ELs Proficient	Percent ELs Proficient
Grade All	N<10	N<10	N<10	N<10	N<10	N<10	N<10	N<10	N<10
Grade K	N<10	N<10	N<10	N<10	N<10	N<10	N<10	N<10	N<10



	20		Е.	00	200
MΥ	טע	UL	Е:	34)SS

																		201	9-2020					
	Student Engagement	Science Achievement	Reading At Grade Level	Science Growth	ACT Composite >=19	Final GPA >=2.8	Community Service Learning	Computer Science Credits	On- Time Credits	ACT Readiness Benchmark	AP/IB/Concurrent Credit	Total	Student Engagement	Science Achievement	Reading At Grade Level	Science Growth	ACT Composite >=19	Final GPA >=2.8	Community Service Learning	Computer Science Credits	On- Time Credits	ACT Readiness Benchmark	AP/IB/Concurrent Credit	Total
Kindergar	ten																							
All Students	64.29	N<10	N<10	N<10	N<10	N<10	N<10	N<10	N<10	N<10	N<10	64.29	CV	N/A	N/A	N/A	N/A	N/A	N/A	N/A	N/A	N/A	N/A	cv
American													CV	N/A	N/A	N/A	N/A	N/A	N/A	N/A	N/A	N/A	N/A	cv
Hispanic Caucasian	64.29	N<10	N<10	N<10	N<10	N<10	N<10	N<10	N<10	N<10	N<10	64.29	cv	N/A N/A	N/A N/A	N/A N/A	N/A N/A	N/A N/A	N/A N/A	N/A N/A	N/A N/A	N/A N/A	N/A N/A	CV
Economically Disadvantaged	67.39	N<10	N<10	N<10	N<10	N<10	N<10	N<10	N<10	N<10	N<10	67.39	cv	N/A	N/A	N/A	N/A	N/A	N/A	N/A	N/A	N/A	N/A	cv
Non- Economically Disadvantaged	N<10	N<10	N<10	N<10	N<10	N<10	N<10	N<10	N<10	N<10	N<10	N<10	cv	N/A	N/A	N/A	N/A	N/A	N/A	N/A	N/A	N/A	N/A	cv
Students with Disabilities	N<10	N<10	N<10	N<10	N<10	N<10	N<10	N<10	N<10	N<10	N<10	N<10	cv	N/A	N/A	N/A	N/A	N/A	N/A	N/A	N/A	N/A	N/A	cv
Students without Disabilities	62.50	N<10	N<10	N<10	N<10	N<10	N<10	N<10	N<10	N<10	N<10	62.50	cv	N/A	N/A	N/A	N/A	N/A	N/A	N/A	N/A	N/A	N/A	cv
Current English Learners (EL)													cv	N/A	N/A	N/A	N/A	N/A	N/A	N/A	N/A	N/A	N/A	cv
Non-English Learners (includes Former EL Monitored 1-4 years)	64.29	N<10	N<10	N<10	N<10	N<10	N<10	N<10	N<10	N<10	N<10	64.29	cv	N/A	N/A	N/A	N/A	N/A	N/A	N/A	N/A	N/A	N/A	cv
Former English Learner (Monitored 1-4 years)													cv	N/A	N/A	N/A	N/A	N/A	N/A	N/A	N/A	N/A	N/A	cv
Homeless	N<10	N<10	N<10	N<10	N<10	N<10	N<10	N<10	N<10	N<10	N<10	N<10	cv	N/A	N/A	N/A	N/A	N/A	N/A	N/A	N/A	N/A	N/A	cv
Children in Foster Care	N<10	N<10	N<10	N<10	N<10	N<10	N<10	N<10	N<10	N<10	N<10	N<10	cv	N/A	N/A	N/A	N/A	N/A	N/A	N/A	N/A	N/A	N/A	cv
Children with Parent that is Military Connected													cv	N/A	N/A	N/A	N/A	N/A	N/A	N/A	N/A	N/A	N/A	cv
Gifted and Talented													cv	N/A	N/A	N/A	N/A	N/A	N/A	N/A	N/A	N/A	N/A	cv
Female Students	67.39	N<10	N<10	N<10	N<10	N<10	N<10	N<10	N<10	N<10	N<10	67.39	cv	N/A	N/A	N/A	N/A	N/A	N/A	N/A	N/A	N/A	N/A	cv
Male Students	61.54	N<10	N<10	N<10	N<10	N<10	N<10	N<10	N<10	N<10	N<10	61.54	CV	N/A	N/A	N/A	N/A	N/A	N/A	N/A	N/A	N/A	N/A	cv
Migrant													cv	N/A	N/A	N/A	N/A	N/A	N/A	N/A	N/A	N/A	N/A	cv
						20	18-2019											201	9-2020					
	Student Engagement	Science Achievement	Reading At Grade Level	Science Growth	ACT Composite >=19	Final GPA >=2.8	Community Service Learning	Computer Science Credits	On- Time Credits	ACT Readiness Benchmark	AP/IB/Concurrent Credit	Total	Student Engagement	Science Achievement	Reading At Grade Level	Science Growth	ACT Composite >=19	Final GPA >=2.8	Community Service Learning	Computer Science Credits	On- Time Credits	ACT Readiness Benchmark	AP/IB/Concurrent Credit	Total
Grade 1 All Students	69.61	N<10	N-10	N-10	N<10	N<10	N-10	N<10	N<10	N<10	N<10	69.61	cv	N/A	N/A	N/A	N/A	N/A	N/A	N/A	N/A	N/A	N/A	cv
African-	09.01	N<10	N<10	N<10	N<10	N<10	N<10	N<10	N<10	14<10		05.01	cv	N/A	N/A	N/A	N/A	N/A	N/A	N/A	N/A	N/A	N/A	cv
American Hispanic	N<10	N<10	N<10	N<10	N<10	N<10	N<10	N<10	N<10	N<10	N<10	N<10	cv	N/A	N/A	N/A	N/A	N/A	N/A	N/A	N/A	N/A	N/A	cv
Caucasian	71.00	N<10	N<10	N<10	N<10	N<10	N<10	N<10	N<10	N<10	N<10	71.00	cv	N/A	N/A	N/A	N/A	N/A	N/A	N/A	N/A	N/A	N/A	cv
Economically Disadvantaged Non-		N<10	N<10	N<10	N<10	N<10	N<10	N<10	N<10	N<10	N<10	68.09	cv	N/A	N/A	N/A	N/A	N/A	N/A	N/A	N/A	N/A	N/A	cv
Economically Disadvantaged Students with	N<10	N<10	N<10	N<10	N<10	N<10	N<10	N<10	N<10	N<10	N<10	N<10	cv	N/A	N/A	N/A	N/A	N/A	N/A	N/A	N/A	N/A	N/A	cv
Disabilities Students	N<10	N<10	N<10	N<10	N<10	N<10	N<10	N<10	N<10	N<10	N<10	N<10	cv	N/A	N/A	N/A	N/A	N/A	N/A	N/A	N/A	N/A	N/A	cv
without Disabilities	68.18	N<10	N<10	N<10	N<10	N<10	N<10	N<10	N<10	N<10	N<10	68.18	cv	N/A	N/A	N/A	N/A	N/A	N/A	N/A	N/A	N/A	N/A	cv
Current English Learners (EL)													cv	N/A	N/A	N/A	N/A	N/A	N/A	N/A	N/A	N/A	N/A	cv
Non-English Learners (includes Former EL Monitored 1-4 years)	69.61	N<10	N<10	N<10	N<10	N<10	N<10	N<10	N<10	N<10	N<10	69.61	cv	N/A	N/A	N/A	N/A	N/A	N/A	N/A	N/A	N/A	N/A	cv
Former English Learner (Monitored 1-4 years)													cv	N/A	N/A	N/A	N/A	N/A	N/A	N/A	N/A	N/A	N/A	cv
Homeless	N<10	N<10	N<10	N<10	N<10	N<10	N<10	N<10	N<10	N<10	N<10	N<10	cv	N/A	N/A	N/A	N/A	N/A	N/A	N/A	N/A	N/A	N/A	cv
Children in Foster Care													cv	N/A	N/A	N/A	N/A	N/A	N/A	N/A	N/A	N/A	N/A	cv





| Children with
Parent that is
Military
Connected | | | | | | | | | | | | | cv | N/A | cv |
|--|-------|------|------|------|------|------|------|------|------|------|------|-------|----|-----|-----|-----|-----|-----|-----|-----|-----|-----|-----|----|
| Gifted and
Talented | | | | | | | | | | | | | cv | N/A | cv |
| Female
Students | 66.07 | N<10 | 66.07 | cv | N/A | cv |
| Male Students | 73.91 | N<10 | 73.91 | cv | N/A | cv |
| Migrant | | | | | | | | | | | | | CV | N/A | cv |



	\sim	ь	11		е.	0	^	CC
M	v	v	u	ᆫ	⊏:	0	u	SS

																			19-2020					
	Student Engagement	Science Achievement	Reading At Grade Level	Science Growth	ACT Composite >=19	Final GPA >=2.8	Community Service Learning	Computer Science Credits	On- Time Credits	ACT Readiness Benchmark	AP/IB/Concurrent Credit	Total	Student Engagement	Science Achievement	Reading At Grade Level	Science Growth	ACT Composite >=19	Final GPA >=2.8	Community Service Learning	Computer Science Credits	On- Time Credits	ACT Readiness Benchmark	AP/IB/Concurrent Credit	Total
Grade 2																								
All Students African-	73.28	N<10	N<10	N<10	N<10	N<10	N<10	N<10	N<10	N<10	N<10	73.28	cv	N/A	N/A	N/A	N/A	N/A	N/A	N/A	N/A	N/A	N/A	cv
American													cv	N/A	N/A	N/A	N/A	N/A	N/A	N/A	N/A	N/A	N/A	cv
Hispanic Caucasian	N<10 74.56	N<10 N<10	N<10 N<10	N<10 N<10	N<10 N<10	N<10 N<10	N<10 N<10	N<10 N<10	N<10 N<10	N<10 N<10	N<10 N<10	N<10 74.56	cv	N/A N/A	N/A N/A	N/A N/A	N/A N/A	N/A N/A	N/A N/A	N/A N/A	N/A N/A	N/A N/A	N/A N/A	CV
Economically	75.96	N<10	N<10	N<10	N<10	N<10	N<10	N<10	N<10	N<10	N<10	75.96	cv	N/A	N/A	N/A	N/A	N/A	N/A	N/A	N/A	N/A	N/A	cv
Disadvantaged Non-																								
Economically Disadvantaged	N<10	N<10	N<10	N<10	N<10	N<10	N<10	N<10	N<10	N<10	N<10	N<10	cv	N/A	N/A	N/A	N/A	N/A	N/A	N/A	N/A	N/A	N/A	cv
Students with Disabilities	69.23	N<10	N<10	N<10	N<10	N<10	N<10	N<10	N<10	N<10	N<10	69.23	cv	N/A	N/A	N/A	N/A	N/A	N/A	N/A	N/A	N/A	N/A	cv
Students without Disabilities	74.44	N<10	N<10	N<10	N<10	N<10	N<10	N<10	N<10	N<10	N<10	74.44	cv	N/A	N/A	N/A	N/A	N/A	N/A	N/A	N/A	N/A	N/A	cv
Current English Learners (EL)													cv	N/A	N/A	N/A	N/A	N/A	N/A	N/A	N/A	N/A	N/A	cv
Non-English Learners (includes Former EL Monitored 1-4 years)	73.28	N<10	N<10	N<10	N<10	N<10	N<10	N<10	N<10	N<10	N<10	73.28	cv	N/A	N/A	N/A	N/A	N/A	N/A	N/A	N/A	N/A	N/A	cv
Former English Learner (Monitored 1-4 years)													cv	N/A	N/A	N/A	N/A	N/A	N/A	N/A	N/A	N/A	N/A	cv
Homeless	N<10	N<10	N<10	N<10	N<10	N<10	N<10	N<10	N<10	N<10	N<10	N<10	cv	N/A	N/A	N/A	N/A	N/A	N/A	N/A	N/A	N/A	N/A	cv
Children in Foster Care													cv	N/A	N/A	N/A	N/A	N/A	N/A	N/A	N/A	N/A	N/A	cv
Children with Parent that is Military Connected	N<10	N<10	N<10	N<10	N<10	N<10	N<10	N<10	N<10	N<10	N<10	N<10	cv	N/A	N/A	N/A	N/A	N/A	N/A	N/A	N/A	N/A	N/A	cv
Gifted and Talented													cv	N/A	N/A	N/A	N/A	N/A	N/A	N/A	N/A	N/A	N/A	cv
Female Students	72.86	N<10	N<10	N<10	N<10	N<10	N<10	N<10	N<10	N<10	N<10	72.86	cv	N/A	N/A	N/A	N/A	N/A	N/A	N/A	N/A	N/A	N/A	cv
Male Students	73.91	N<10	N<10	N<10	N<10	N<10	N<10	N<10	N<10	N<10	N<10	73.91	cv	N/A	N/A	N/A	N/A	N/A	N/A	N/A	N/A	N/A	N/A	cv
Migrant													cv	N/A	N/A	N/A	N/A	N/A	N/A	N/A	N/A	N/A	N/A	cv
						20	18-2019											20:	19-2020					
	Student Engagement	Science Achievement	Reading At Grade Level	Science Growth	ACT Composite >=19	Final GPA >=2.8	Community Service Learning	Computer Science Credits	On- Time Credits	ACT Readiness Benchmark	AP/IB/Concurrent Credit	Total	Student Engagement	Science Achievement	Reading At Grade Level	Science Growth	ACT Composite >=19	Final GPA >=2.8	Community Service Learning	Computer Science Credits	On- Time Credits	ACT Readiness Benchmark	AP/IB/Concurrent Credit	Total
Grade 3 All Students	75.89	46.43	50.00	N<10	N<10	N<10	N<10	N<10	N<10	N<10	N<10	57.44	cv	cv	cv	N/A	N/A	N/A	N/A	N/A	N/A	N/A	N/A	cv
African-	75.05	40.43	50.00										cv	cv	cv	N/A	N/A	N/A	N/A	N/A	N/A	N/A	N/A	cv
American Hispanic	N<10	N<10	N<10	N<10	N<10	N<10	N<10	N<10	N<10	N<10	N<10	N<10	cv	cv	cv	N/A	N/A	N/A	N/A	N/A	N/A	N/A	N/A	cv
Caucasian	76.92	46.15	50.00	N<10	N<10	N<10	N<10	N<10	N<10	N<10	N<10	57.69	cv	cv	cv	N/A	N/A	N/A	N/A	N/A	N/A	N/A	N/A	cv
Economically Disadvantaged	75.89	46.43	50.00	N<10	N<10	N<10	N<10	N<10	N<10	N<10	N<10	57.44	cv	cv	cv	N/A	N/A	N/A	N/A	N/A	N/A	N/A	N/A	cv
Non- Economically Disadvantaged													cv	cv	cv	N/A	N/A	N/A	N/A	N/A	N/A	N/A	N/A	cv
Students with Disabilities	80.00	33.33	33.33	N<10	N<10	N<10	N<10	N<10	N<10	N<10	N<10	48.89	cv	cv	cv	N/A	N/A	N/A	N/A	N/A	N/A	N/A	N/A	cv
Students without Disabilities	74.39	51.22	56.10	N<10	N<10	N<10	N<10	N<10	N<10	N<10	N<10	60.57	cv	cv	cv	N/A	N/A	N/A	N/A	N/A	N/A	N/A	N/A	cv
Current English Learners (EL)	N<10	N<10	N<10	N<10	N<10	N<10	N<10	N<10	N<10	N<10	N<10	N<10	cv	cv	cv	N/A	N/A	N/A	N/A	N/A	N/A	N/A	N/A	cv
Non-English Learners (includes Former EL Monitored 1-4 years)	75.45	47.27	50.91	N<10	N<10	N<10	N<10	N<10	N<10	N<10	N<10	57.88	cv	cv	cv	N/A	N/A	N/A	N/A	N/A	N/A	N/A	N/A	cv
Former English Learner (Monitored 1-4 years)													cv	cv	cv	N/A	N/A	N/A	N/A	N/A	N/A	N/A	N/A	cv
Homeless Children in	N<10	N<10	N<10	N<10	N<10	N<10	N<10	N<10	N<10	N<10	N<10	N<10	CV	CV	cv	N/A	N/A	N/A	N/A	N/A	N/A	N/A	N/A	CV
Children in Foster Care													cv	cv	cv	N/A	N/A	N/A	N/A	N/A	N/A	N/A	N/A	cv



| Children with
Parent that is
Military
Connected | | | | | | | | | | | | | cv | cv | cv | N/A | cv |
|--|-------|-------|-------|------|------|------|------|------|------|------|------|-------|----|----|----|-----|-----|-----|-----|-----|-----|-----|-----|----|
| Gifted and
Talented | N<10 | N<10 | N<10 | N<10 | N<10 | N<10 | N<10 | N<10 | N<10 | N<10 | N<10 | N<10 | cv | cv | cv | N/A | cv |
| Female
Students | 72.73 | 36.36 | 54.55 | N<10 | 54.55 | cv | cv | cv | N/A | cv |
| Male Students | 77.94 | 52.94 | 47.06 | N<10 | 59.31 | cv | cv | cv | N/A | cv |
| Migrant | | | | | | | | | | | | | CV | cv | cv | N/A | cv |



	D 1 1			
Mυ	υυ	LE:	SU	55

MODULE: 9	3Q33					. 20	18-2019											- 20	19-2020					
						20.	18-2019											20	19-2020					
	Student Engagement	Science Achievement	Reading At Grade Level	Science Growth	ACT Composite >=19	Final GPA >=2.8	Community Service Learning	Computer Science Credits	On- Time Credits	ACT Readiness Benchmark	AP/IB/Concurrent Credit	Total	Student Engagement	Science Achievement	Reading At Grade Level	Science Growth	ACT Composite >=19	Final GPA >=2.8	Community Service Learning	Computer Science Credits	On- Time Credits	ACT Readiness Benchmark	AP/IB/Concurrent Credit	t Total
Grade 4																								
African-	66.94	40.68	40.68	47.32	N<10	N<10	N<10	N<10	N<10	N<10	N<10	49.15	cv	cv	cv	cv	N/A N/A	N/A N/A	N/A N/A	N/A N/A	N/A N/A	N/A N/A	N/A N/A	cv
American	N<10	N<10	N<10	N<10	N<10	N<10	N<10	N<10	N<10	N<10	N<10	N<10	cv	cv	cv	cv	N/A	N/A	N/A	N/A	N/A	N/A	N/A	cv
	68.33	40.35	42.11	46.30	N<10	N<10	N<10	N<10	N<10	N<10	N<10	49.56	cv	cv	cv	cv	N/A	N/A	N/A	N/A	N/A	N/A	N/A	cv
Economically Disadvantaged	68.03	40.68	40.68	47.32	N<10	N<10	N<10	N<10	N<10	N<10	N<10	49.36	cv	cv	cv	cv	N/A	N/A	N/A	N/A	N/A	N/A	N/A	cv
Non- Economically Disadvantaged	N<10	N<10	N<10	N<10	N<10	N<10	N<10	N<10	N<10	N<10	N<10	N<10	cv	cv	cv	cv	N/A	N/A	N/A	N/A	N/A	N/A	N/A	cv
Students with Disabilities	N<10	N<10	N<10	N<10	N<10	N<10	N<10	N<10	N<10	N<10	N<10	N<10	cv	cv	cv	cv	N/A	N/A	N/A	N/A	N/A	N/A	N/A	cv
Students without Disabilities	65.18	43.40	43.40	49.00	N<10	N<10	N<10	N<10	N<10	N<10	N<10	50.47	cv	cv	cv	cv	N/A	N/A	N/A	N/A	N/A	N/A	N/A	cv
Current English Learners (EL)													cv	cv	cv	cv	N/A	N/A	N/A	N/A	N/A	N/A	N/A	cv
Non-English Learners (includes Former EL Monitored 1-4 years)	66.94	40.68	40.68	47.32	N<10	N<10	N<10	N<10	N<10	N<10	N<10	49.15	cv	cv	cv	cv	N/A	N/A	N/A	N/A	N/A	N/A	N/A	cv
Former English Learner (Monitored 1-4 years)													cv	cv	cv	cv	N/A	N/A	N/A	N/A	N/A	N/A	N/A	cv
Homeless	N<10	N<10	N<10	N<10	N<10	N<10	N<10	N<10	N<10	N<10	N<10	N<10	cv	cv	cv	cv	N/A	N/A	N/A	N/A	N/A	N/A	N/A	cv
Children in Foster Care Children with													cv	cv	cv	cv	N/A	N/A	N/A	N/A	N/A	N/A	N/A	cv
Connected	N<10	N<10	N<10	N<10	N<10	N<10	N<10	N<10	N<10	N<10	N<10	N<10	cv	cv	cv	cv	N/A	N/A	N/A	N/A	N/A	N/A	N/A	cv
Gifted and Talented	N<10	N<10	N<10	N<10	N<10	N<10	N<10	N<10	N<10	N<10	N<10	N<10	cv	cv	cv	cv	N/A	N/A	N/A	N/A	N/A	N/A	N/A	cv
Female Students	68.75	41.94	45.16	50.00	N<10	N<10	N<10	N<10	N<10	N<10	N<10	51.63	cv	cv	cv	cv	N/A	N/A	N/A	N/A	N/A	N/A	N/A	cv
Male Students	65.00	39.29	35.71	44.44	N<10	N<10	N<10	N<10	N<10	N<10	N<10	46.46	CV	CV	cv	CV	N/A	N/A	N/A	N/A	N/A	N/A	N/A	CV
Migrant													cv	CV	cv	cv	N/A	N/A	N/A	N/A	N/A	N/A	N/A	cv
						20	18-2019											20	19-2020					
	Student Engagement	Science Achievement	Reading At Grade Level	Science Growth	ACT Composite >=19	Final GPA >=2.8	Community Service Learning	Computer Science Credits	On- Time Credits	ACT Readiness Benchmark	AP/IB/Concurrent Credit	Total	Student Engagement	Science Achievement	Reading At Grade Level	Science Growth	ACT Composite >=19	Final GPA >=2.8	Community Service Learning	Computer Science Credits	On- Time Credits	ACT Readiness Benchmark	AP/IB/Concurrent Credit	^t Total
Grade 5 All Students	78.23	55.93	49.15	51.72	N<10	N<10	N<10	N<10	N<10	N<10	N<10	59.03	cv	cv	cv	cv	N/A	N/A	N/A	N/A	N/A	N/A	N/A	cv
African-	70.23	35.55	45.15	51.72			14<10	14<10	14<10				cv	cv	cv	cv	N/A	N/A	N/A	N/A	N/A	N/A	N/A	cv
American	N<10	N<10	N<10	N<10	N<10	N<10	N<10	N<10	N<10	N<10	N<10	N<10	cv	cv	cv	cv	N/A	N/A	N/A	N/A	N/A	N/A	N/A	cv
	79.66	55.17	48.28	52.63	N<10	N<10	N<10	N<10	N<10	N<10	N<10	59.05	cv	cv	cv	cv	N/A	N/A	N/A	N/A	N/A	N/A	N/A	cv
Disduvantaged	78.33	55.93	49.15	51.72	N<10	N<10	N<10	N<10	N<10	N<10	N<10	58.90	cv	cv	cv	cv	N/A	N/A	N/A	N/A	N/A	N/A	N/A	cv
Non- Economically Disadvantaged	N<10	N<10	N<10	N<10	N<10	N<10	N<10	N<10	N<10	N<10	N<10	N<10	cv	cv	cv	cv	N/A	N/A	N/A	N/A	N/A	N/A	N/A	cv
Students with Disabilities	N<10	N<10	N<10	N<10	N<10	N<10	N<10	N<10	N<10	N<10	N<10	N<10	cv	cv	cv	cv	N/A	N/A	N/A	N/A	N/A	N/A	N/A	cv
Students without Disabilities	78.70	59.62	51.92	53.92	N<10	N<10	N<10	N<10	N<10	N<10	N<10	61.24	cv	cv	cv	cv	N/A	N/A	N/A	N/A	N/A	N/A	N/A	cv
Current English Learners (EL)													cv	cv	cv	cv	N/A	N/A	N/A	N/A	N/A	N/A	N/A	cv
Non-English Learners (includes Former EL Monitored 1-4 years)	78.23	55.93	49.15	51.72	N<10	N<10	N<10	N<10	N<10	N<10	N<10	59.03	cv	cv	cv	cv	N/A	N/A	N/A	N/A	N/A	N/A	N/A	cv
Former English Learner (Monitored 1-4 years)													cv	cv	cv	cv	N/A	N/A	N/A	N/A	N/A	N/A	N/A	cv
	N<10	N<10	N<10	N<10	N<10	N<10	N<10	N<10	N<10	N<10	N<10	N<10	cv	cv	cv	cv	N/A	N/A	N/A	N/A	N/A	N/A	N/A	cv
Children in																cv	N/A	N/A	N/A	N/A	N/A	N/A	N/A	cv



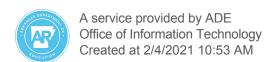
| Children with
Parent that is
Military
Connected | | | | | | | | | | | | | cv | cv | cv | cv | N/A | cv |
|--|-------|-------|-------|-------|------|------|------|------|------|------|------|-------|----|----|----|----|-----|-----|-----|-----|-----|-----|-----|----|
| Gifted and
Talented | N<10 | N<10 | N<10 | N<10 | N<10 | N<10 | N<10 | N<10 | N<10 | N<10 | N<10 | N<10 | cv | cv | cv | cv | N/A | cv |
| Female
Students | 75.81 | 43.33 | 46.67 | 38.33 | N<10 | 51.24 | cv | cv | cv | cv | N/A | cv |
| Male Students | 80.65 | 68.97 | 51.72 | 66.07 | N<10 | 67.09 | cv | cv | cv | cv | N/A | cv |
| Migrant | | | | | | | | | | | | | CV | cv | cv | cv | N/A | cv |



140	D		Е.	01	200	
MU	ישי	ᄔ	⊏:	٥,	SSÇ	

							18-2019											20	19-2020					
	Student Engagement	Science Achievement	Reading At Grade Level	Science Growth	ACT Composite >=19	Final GPA >=2.8	Community Service Learning	Computer Science Credits	On- Time Credits	ACT Readiness Benchmark	AP/IB/Concurrent Credit	Total	Student Engagement	Science Achievement	Reading At Grade Level	Science Growth	ACT Composite >=19	Final GPA >=2.8	Community Service Learning	Computer Science Credits	On- Time Credits	ACT Readiness Benchmark	AP/IB/Concurrent Credit	Total
Grade 6																								
All Students	75.37	54.55	50.77	52.34	N<10	N<10	N<10	N<10	N<10	N<10	N<10	58.40	cv	cv	cv	cv	N/A	N/A	N/A	N/A	N/A	N/A	N/A	cv
African- American	N<10	N<10	N<10	N<10	N<10	N<10	N<10	N<10	N<10	N<10	N<10	N<10	cv	cv	cv	cv	N/A	N/A	N/A	N/A	N/A	N/A	N/A	cv
Hispanic Caucasian	N<10 75.38	N<10 56.25	N<10 52.38	N<10 52.42	N<10 N<10	N<10 N<10	N<10 N<10	N<10 N<10	N<10 N<10	N<10 N<10	N<10 N<10	N<10 59.25	CV	CV	cv	CV	N/A N/A	N/A N/A	N/A N/A	N/A N/A	N/A N/A	N/A N/A	N/A N/A	CV
Economically	75.37	54.55	50.77	52.34	N<10	N<10	N<10	N<10	N<10	N<10	N<10	58.40	cv	cv	cv	cv	N/A	N/A	N/A	N/A	N/A	N/A	N/A	cv
Non- Economically													cv	cv	cv	cv	N/A	N/A	N/A	N/A	N/A	N/A	N/A	cv
Disadvantaged Students with Disabilities	N<10	N<10	N<10	N<10	N<10	N<10	N<10	N<10	N<10	N<10	N<10	N<10	cv	cv	cv	cv	N/A	N/A	N/A	N/A	N/A	N/A	N/A	cv
Students	77.97	58.62	56.90	53.51	N<10	N<10	N<10	N<10	N<10	N<10	N<10	61.85	cv	cv	cv	cv	N/A	N/A	N/A	N/A	N/A	N/A	N/A	cv
Disabilities Current English													cv	cv	cv	cv	N/A	N/A	N/A	N/A	N/A	N/A	N/A	cv
Learners (EL) Non-English Learners (includes Former EL Monitored 1-4 years)	75.37	54.55	50.77	52.34	N<10	N<10	N<10	N<10	N<10	N<10	N<10	58.40	cv	cv	cv	cv	N/A	N/A	N/A	N/A	N/A	N/A	N/A	cv
Former English Learner (Monitored 1-4 years)													cv	cv	cv	cv	N/A	N/A	N/A	N/A	N/A	N/A	N/A	cv
Homeless Children in	N<10	N<10	N<10	N<10	N<10	N<10	N<10	N<10	N<10	N<10	N<10	N<10	cv	CV	cv	cv	N/A	N/A	N/A	N/A	N/A	N/A	N/A	cv
Foster Care Children with Parent that is Military Connected													cv	cv	cv	cv	N/A	N/A N/A	N/A	N/A	N/A N/A	N/A	N/A	cv
Gifted and Talented	N<10	N<10	N<10	N<10	N<10	N<10	N<10	N<10	N<10	N<10	N<10	N<10	cv	cv	cv	cv	N/A	N/A	N/A	N/A	N/A	N/A	N/A	cv
Female Students	79.03	56.67	60.00	62.07	N<10	N<10	N<10	N<10	N<10	N<10	N<10	64.58	cv	cv	cv	cv	N/A	N/A	N/A	N/A	N/A	N/A	N/A	cv
Male Students	72.22	52.78	42.86	44.29	N<10	N<10	N<10	N<10	N<10	N<10	N<10	53.17	cv	cv	cv	cv	N/A	N/A	N/A	N/A	N/A	N/A	N/A	cv
Migrant													cv	cv	cv	cv	N/A	N/A	N/A	N/A	N/A	N/A	N/A	cv
						20.	18-2019											20.	19-2020					
	Student Engagement	Science Achievement	Reading At Grade Level	Science Growth	ACT Composite >=19	Final	Community Service Learning	Computer Science Credits	On- Time Credits	ACT Readiness Benchmark	AP/IB/Concurrent Credit	Total	Student Engagement	Science Achievement	Reading At Grade Level	Science Growth	ACT Composite >=19	Final GPA >=2.8	Community Service Learning	Computer Science Credits	On- Time Credits	ACT Readiness Benchmark	AP/IB/Concurrent Credit	Total
All Grades		40.50	47.70	FOFC	N -10	N -10	N -10	N -10	N -10	N < 10	N-10	E7 06	CV	CV	CV	CV	N-10	N-10	N-10	N-10	N-10	N - 10	N-10	CV
All Students African-	72.22 N<10	49.58 N<10	47.70 N<10	50.56 N<10	N<10 N<10	N<10 N<10	N<10 N<10	N<10 N<10	N<10 N<10	N<10 N<10	N<10 N<10	57.96 N<10	cv	cv	cv	cv	N<10	N<10	N<10	N<10	N<10	N<10	N<10	cv
American Hispanic	40.91	N<10	N<10	N<10	N<10	N<10	N<10	N<10	N<10	N<10	N<10	43.55	cv	cv	cv	cv	N<10	N<10	N<10	N<10	N<10	N<10	N<10	cv
Caucasian	73.09	49.78	48.26	50.58	N<10	N<10	N<10	N<10	N<10	N<10	N<10	58.48	cv	cv	cv	cv	N<10	N<10	N<10	N<10	N<10	N<10	N<10	cv
Economically Disadvantaged	73.01	49.58	47.70	50.56	N<10	N<10	N<10	N<10	N<10	N<10	N<10	58.03	cv	cv	cv	cv	N<10	N<10	N<10	N<10	N<10	N<10	N<10	cv
Non- Economically Disadvantaged	53.13	N<10	N<10	N<10	N<10	N<10	N<10	N<10	N<10	N<10	N<10	53.13	cv	cv	cv	cv	N<10	N<10	N<10	N<10	N<10	N<10	N<10	cv
Students with Disabilities	73.48	27.78	22.86	37.50	N<10	N<10	N<10	N<10	N<10	N<10	N<10	47.13	cv	cv	cv	cv	N<10	N<10	N<10	N<10	N<10	N<10	N<10	cv
Students without Disabilities	71.98	53.43	51.96	52.22	N<10	N<10	N<10	N<10	N<10	N<10	N<10	59.83	cv	cv	cv	cv	N<10	N<10	N<10	N<10	N<10	N<10	N<10	cv
Current English Learners (EL)	N<10	N<10	N<10	N<10	N<10	N<10	N<10	N<10	N<10	N<10	N<10	N<10	cv	cv	cv	cv								cv
Non-English Learners (includes Former EL Monitored 1-4 years)	72.15	49.79	47.90	50.56	N<10	N<10	N<10	N<10	N<10	N<10	N<10	58.03	cv	cv	cv	cv	N<10	N<10	N<10	N<10	N<10	N<10	N<10	cv
Former English Learner (Monitored 1-4 years)													cv	cv	cv	cv	N<10	N<10	N<10	N<10	N<10	N<10	N<10	cv
Homeless Children in Foster Care	71.15 N<10	25.00 N<10	25.00 N<10	68.18 N<10	N<10 N<10	N<10 N<10	N<10 N<10	N<10 N<10	N<10 N<10	N<10 N<10	N<10 N<10	49.28 N<10	CV CV	cv cv	cv cv	cv cv	N<10 N<10	N<10 N<10	N<10 N<10	N<10 N<10	N<10 N<10	N<10 N<10	N<10 N<10	cv

2019-2020





Children with Parent that is Military Connected	N<10	N<10	N<10	N<10	N<10	N<10	N<10	N<10	N<10	N<10	N<10	N<10	cv	cv	cv	cv	N<10	cv						
Gifted and Talented	75.00	88.24	94.12	75.00	N<10	83.87	cv	cv	cv	cv	N<10	cv												
Female Students	72.03	45.13	51.33	50.00	N<10	57.85	cv	cv	cv	cv	N<10	cv												
Male Students	72.41	53.54	44.44	51.11	N<10	58.06	cv	cv	cv	cv	N<10	cv												
Migrant													cv	cv	cv	cv								cv



MODULE: Graduation Rates

	2017-2018			2018-2019			2019-2020	
School	District	State	School	District	State	School	District	State
	>95%	89.2 %		91.1 %	87.6 %		81.8 %	88.8 %
	N<10	85.6 %		N<10	83.4 %		N<10	84.5 %
	N<10	94.7 %		N<10	93.9 %		N<10	93.6 %
	>95%	91.2 %		92.7 %	89.6 %		80.5 %	90.9 %
	N<10	72.6 %		N<10	76.1 %		N<10	70.5 %
	N<10	85.8 %		N<10	84.7 %		N<10	86.8 %
	N<10	84.0 %		N<10	78.6 %		N<10	88.7 %
	N<10	89.9 %		N<10	87.1 %		N<10	85.8 %
	>95%	86.8 %		91.1 %	84.8 %		81.8 %	86.3 %
N/A	N/A	N/A	N/A	N/A	N/A	N/A	N/A	N/A
	N<10	84.6 %		N<10	82.6 %		N<10	84.1 %
N/A	N/A	N/A	N/A	N/A	N/A	N/A	N/A	N/A
	N<10	82.7 %		N<10	82.8 %		N<10	84.5 %
N/A	N/A	N/A	N/A	N/A	N/A	N/A	N/A	N/A
	N<10	81.3 %		N<10	75.6 %		N<10	77.6 %
	N<10	73.5 %		N<10	68.0 %		N<10	64.6 %
	N<10	94.3 %		N<10	95.3 %		N<10	94.9 %
	N<10	97.8 %		N<10	97.3 %		N<10	97.9 %
	96.3 %	92.0 %		90.5 %	90.0 %		95.5 %	91.3 %
							60.2 %	86.4 %
	95.0 %	86.6 %		91.7 %	85.2 %		68.2 %	00.4 70
	95.0 % N<10 2017-2018	86.6 % 82.8 %		91.7 % N<10	85.2 % 82.6 %		N<10 2019-2020	81.1 %
	N<10			N<10			N<10	
	N<10 2017-2018	82.8 %		N<10 2018-2019	82.6 %		N<10 2019-2020	81.1 %
School	N<10 2017-2018 District	82.8 % State	School	N<10 2018-2019 District	82.6 % State	School	N<10 2019-2020 District	81.1 % State
School	N<10 2017-2018 District >95%	82.8 % State 90.7 %	School	N<10 2018-2019 District >95%	82.6 % State 90.2 %	School	N<10 2019-2020 District 91.1 %	81.1 % State 89.0 %
School	N<10 2017-2018 District >95% N<10	82.8 % State 90.7 % 87.7 %	School	N<10 2018-2019 District >95% N<10	82.6 % State 90.2 % 86.8 %	School	N<10 2019-2020 District 91.1 % N<10	81.1 % State 89.0 % 85.1 %
School	N<10 2017-2018 District >95% N<10 N<10	82.8 % State 90.7 % 87.7 % 94.8 %	School	N<10 2018-2019 District >95% N<10 N<10	82.6 % State 90.2 % 86.8 % 96.3 %	School	N<10 2019-2020 District 91.1 % N<10 N<10	81.1 % State 89.0 % 85.1 % 95.5 %
School	N<10 2017-2018 District >95% N<10 N<10 >95%	\$2.8 % State 90.7 % 87.7 % 94.8 % 92.1 %	School	N<10 2018-2019 District >95% N<10 N<10 >95%	82.6 % State 90.2 % 86.8 % 96.3 % 91.8 %	School	N<10 2019-2020 District 91.1 % N<10 N<10 92.7 %	81.1 % State 89.0 % 85.1 % 95.5 % 90.8 %
School	N<10 2017-2018 District >95% N<10 N<10 >95% N<10	\$2.8 % State 90.7 % 87.7 % 94.8 % 92.1 % 76.4 %	School	N<10 2018-2019 District >95% N<10 N<10 >95% N<10 N<10	82.6 % State 90.2 % 86.8 % 96.3 % 91.8 % 77.1 %	School	N<10 2019-2020 District 91.1 % N<10 N<10 92.7 % N<10	81.1 % State 89.0 % 85.1 % 95.5 % 90.8 % 79.2 %
School	N<10 2017-2018 District >95% N<10 N<10 >95% N<10 N<10 N<10 N<10	90.7 % 87.7 % 94.8 % 92.1 % 76.4 % 89.2 %	School	N<10 2018-2019 District >95% N<10 N<10 >95% N<10 N<10 N<10 N<10	82.6 % State 90.2 % 86.8 % 96.3 % 91.8 % 77.1 % 87.5 %	School	N<10 2019-2020 District 91.1 % N<10 N<10 92.7 % N<10 N<10	81.1 % State 89.0 % 85.1 % 95.5 % 90.8 % 79.2 % 86.8 %
School	N<10 2017-2018 District >95% N<10 N<10 >95% N<10 N<10 N<10 N<10	82.8 % State 90.7 % 87.7 % 94.8 % 92.1 % 76.4 % 89.2 % 91.6 %	School	N<10 2018-2019 District >95% N<10 N<10 N<10 N<10 N<10 N<10	82.6 % State 90.2 % 86.8 % 96.3 % 91.8 % 77.1 % 87.5 % 85.7 %	School	N<10 2019-2020 District 91.1 % N<10 N<10 92.7 % N<10 N<10 N<10 N<10	81.1 % State 89.0 % 85.1 % 95.5 % 90.8 % 79.2 % 86.8 % 82.7 %
School	N<10 2017-2018 District >95% N<10 N<10 >95% N<10 N<10 N<10 N<10 N<10 N<10	82.8 % State 90.7 % 94.8 % 92.1 % 76.4 % 89.2 % 91.6 % 88.1 %	School	N<10 2018-2019 District >95% N<10 N<10 N<10 N<10 N<10 N<10 N<10 N<10	82.6 % State 90.2 % 86.8 % 96.3 % 91.8 % 77.1 % 87.5 % 85.7 % 90.5 %	School	N<10 2019-2020 District 91.1 % N<10 N<10 92.7 % N<10 N<10 N<10 N<10 N<10	81.1 % State 89.0 % 85.1 % 95.5 % 90.8 % 79.2 % 86.8 % 82.7 % 88.2 %
School	N<10 2017-2018 District >95% N<10 N<10 >95% N<10 N<10 N<10 N<10 N<10 >95%	90.7 % 87.7 % 94.8 % 92.1 % 76.4 % 89.2 % 91.6 % 88.1 %	School	N<10 2018-2019 District >95% N<10 N<10 >95% N<10 N<10 N<10 N<10 N<10 >95%	82.6 % State 90.2 % 86.8 % 96.3 % 91.8 % 77.1 % 87.5 % 85.7 % 90.5 % 87.9 %	School	N<10 2019-2020 District 91.1 % N<10 N<10 92.7 % N<10 N<10 N<10 N<10 N<10 N<10	81.1 % State 89.0 % 85.1 % 95.5 % 90.8 % 79.2 % 86.8 % 82.7 % 88.2 % 86.4 %
School	N<10 2017-2018 District >95% N<10 N<10 N<10 N<10 N<10 N<10 N<10 N<10	90.7 % 87.7 % 94.8 % 92.1 % 76.4 % 89.2 % 91.6 % 88.1 % 88.0 % N/A	School	N<10 2018-2019 District >95% N<10 N<10 N<10 N<10 N<10 N<10 N<10 N<10	82.6 % State 90.2 % 86.8 % 96.3 % 91.8 % 77.1 % 87.5 % 85.7 % 90.5 % 87.9 % N/A	School	N<10 2019-2020 District 91.1 % N<10 N<10 N<10 N<10 N<10 N<10 N<10 N<10	81.1 % State 89.0 % 85.1 % 95.5 % 90.8 % 79.2 % 86.8 % 82.7 % 88.2 % 86.4 % N/A
School	N<10 2017-2018 District >95% N<10 N<10 >95% N<10 N<10 N<10 N<10 N<10 N<10 N<10 N<10	82.8 % State 90.7 % 87.7 % 94.8 % 92.1 % 76.4 % 89.2 % 91.6 % 88.1 % 88.0 % N/A 87.7 %	School	N<10 2018-2019 District >95% N<10 N<10 N<10 N<10 N<10 N<10 N<10 N<10	82.6 % State 90.2 % 86.8 % 96.3 % 91.8 % 77.1 % 87.5 % 85.7 % 90.5 % N/A 86.7 %	School	N<10 2019-2020 District 91.1 % N<10 N<10 92.7 % N<10 N<10 N<10 N<10 N<10 N<10 N<10 N<10	81.1 % State 89.0 % 85.1 % 95.5 % 90.8 % 79.2 % 86.8 % 82.7 % 88.2 % 86.4 % N/A 85.2 %
School	N<10 2017-2018 District >95% N<10 N<10 N<10 N<10 N<10 N<10 N<10 N<10	82.8 % State 90.7 % 87.7 % 94.8 % 92.1 % 76.4 % 89.2 % 91.6 % 88.1 % 88.0 % N/A 87.7 % N/A	School	N<10 2018-2019 District >95% N<10	82.6 % State 90.2 % 86.8 % 96.3 % 91.8 % 77.1 % 87.5 % 85.7 % 90.5 % 87.9 % N/A N/A	School	N<10 2019-2020 District 91.1 % N<10 N<10 92.7 % N<10 N<10 N<10 N<10 N<10 N<10 N<10 N<10	81.1 % State 89.0 % 85.1 % 95.5 % 90.8 % 79.2 % 86.8 % 82.7 % 88.2 % 86.4 % N/A 85.2 % N/A
School	N<10 2017-2018 District >95% N<10 N<10 >95% N<10 N<10 N<10 N<10 N<10 N<10 N<10 N<10	82.8 % State 90.7 % 87.7 % 94.8 % 92.1 % 76.4 % 89.2 % 91.6 % 88.1 % 88.0 % N/A 87.7 %	School	N<10 2018-2019 District >95% N<10 N<10 N<10 N<10 N<10 N<10 N<10 N<10	82.6 % State 90.2 % 86.8 % 96.3 % 91.8 % 77.1 % 87.5 % 85.7 % 90.5 % N/A 86.7 %	School	N<10 2019-2020 District 91.1 % N<10 N<10 92.7 % N<10 N<10 N<10 N<10 N<10 N<10 N<10 N<10	81.1 % State 89.0 % 85.1 % 95.5 % 90.8 % 79.2 % 86.8 % 82.7 % 88.2 % 86.4 % N/A 85.2 %
School	N<10 2017-2018 District >95% N<10 N<10 N<10 N<10 N<10 N<10 N<10 N<10	82.8 % State 90.7 % 87.7 % 94.8 % 92.1 % 76.4 % 89.2 % 91.6 % 88.1 % 88.0 % N/A 87.7 % N/A 86.3 % N/A	School	N<10 2018-2019 District >95% N<10 N 10 N 1	82.6 % State 90.2 % 86.8 % 96.3 % 91.8 % 77.1 % 87.5 % 85.7 % 90.5 % 87.9 % N/A 86.7 % N/A 85.3 % N/A	School	N<10 2019-2020 District 91.1 % N<10 N<10 92.7 % N<10 N<10 N<10 N<10 N<10 N/10 N/10 N/A N/A	81.1 % State 89.0 % 85.1 % 95.5 % 90.8 % 79.2 % 86.8 % 82.7 % 88.2 % 86.4 % N/A 85.2 % N/A 85.2 % N/A
School N/A N/A	N<10 2017-2018 District >95% N<10 N<10 N<10 N<10 N<10 N<10 N<10 N<10	90.7 % 87.7 % 94.8 % 92.1 % 76.4 % 89.2 % 91.6 % 88.1 % 88.0 % N/A N/A 86.3 % N/A 88.5 %	School	N<10 2018-2019 District >95% N<10 N<10 N<10 N<10 N<10 N<10 N<10 N<10	90.2 % 86.8 % 96.3 % 91.8 % 77.1 % 87.5 % 85.7 % 90.5 % 87.9 % N/A 86.7 % N/A 85.3 %	School N/A N/A	N<10 2019-2020 District 91.1 % N<10 N<10 92.7 % N<10 N<10 N<10 N<10 N<10 N/A N/A N/A N<10 N/A N<10 N/A	81.1 % 89.0 % 85.1 % 95.5 % 90.8 % 79.2 % 86.8 % 82.7 % 88.2 % 86.4 % N/A 85.2 % N/A 77.9 %
School	N<10 2017-2018 District >95% N<10 N<10 N<10 N<10 N<10 N<10 N<10 N<10	82.8 % State 90.7 % 87.7 % 94.8 % 92.1 % 76.4 % 89.2 % 91.6 % 88.1 % 88.0 % N/A 87.7 % N/A 86.3 % N/A	School	N<10 2018-2019 District >95% N<10 N 10 N 1	82.6 % State 90.2 % 86.8 % 96.3 % 91.8 % 77.1 % 87.5 % 85.7 % 90.5 % 87.9 % N/A 86.7 % N/A 85.3 % N/A	School N/A N/A	N<10 2019-2020 District 91.1 % N<10 N<10 92.7 % N<10 N<10 N<10 N<10 N<10 N/10 N/10 N/A N/A	81.1 % State 89.0 % 85.1 % 95.5 % 90.8 % 79.2 % 86.8 % 82.7 % 88.2 % 86.4 % N/A 85.2 % N/A 85.2 % N/A
School N/A N/A	N<10 2017-2018 District >95% N<10 N<10 N<10 N<10 N<10 N<10 N<10 N<10	90.7 % 87.7 % 94.8 % 92.1 % 76.4 % 89.2 % 91.6 % 88.1 % 88.0 % N/A 87.7 % N/A 86.3 % N/A 88.5 % 87.5 % 100.0 %	School N/A N/A N/A	N<10 2018-2019 District >95% N<10 N<10 N<10 N<10 N<10 N<10 N<10 N<10	90.2 % 86.8 % 96.3 % 91.8 % 77.1 % 87.5 % 85.7 % 90.5 % 87.9 % N/A 86.7 % N/A 85.3 % N/A 82.7 % 77.3 % 94.7 %	School	N<10 2019-2020 District 91.1 % N<10 N<10 92.7 % N<10 N<10 N<10 N<10 N<10 N<10 N<10 N<10	81.1 % State 89.0 % 85.1 % 95.5 % 90.8 % 79.2 % 86.8 % 88.2 % 86.4 % N/A 85.2 % N/A 77.9 % 68.5 % 96.2 %
School N/A N/A N/A	N<10 2017-2018 District >95% N<10 N<10 N<10 N<10 N<10 N<10 N<10 N<10	90.7 % 87.7 % 94.8 % 92.1 % 76.4 % 89.2 % 91.6 % 88.1 % 88.0 % N/A 87.7 % N/A 86.3 % N/A 88.5 % 87.5 %	School	N<10 2018-2019 District >95% N<10 N<10 N<10 N<10 N<10 N<10 N<10 N<10	82.6 % State 90.2 % 86.8 % 96.3 % 91.8 % 77.1 % 87.5 % 85.7 % 90.5 % 87.9 % N/A 86.7 % N/A 85.3 % N/A 94.7 % 97.8 %	School	N<10 2019-2020 District 91.1 % N<10 N<10 92.7 % N<10 N<10 N<10 N<10 N<10 N/10 N/A N/A N<10 N/A N<10 N/A N<10 N/A	81.1 % State 89.0 % 85.1 % 95.5 % 90.8 % 79.2 % 86.8 % 82.7 % 88.2 % 86.4 % N/A 85.2 % N/A 77.9 % 68.5 %
School	N<10 2017-2018 District >95% N<10 N<10 N<10 N<10 N<10 N<10 N<10 N<10	90.7 % 87.7 % 94.8 % 92.1 % 76.4 % 89.2 % 91.6 % 88.1 % 88.0 % N/A 87.7 % N/A 86.3 % N/A 86.5 % 87.5 % 100.0 %	School N/A N/A N/A	N<10 2018-2019 District >95% N<10 N<10 N<10 N<10 N<10 N<10 N<10 N<10	90.2 % 86.8 % 96.3 % 91.8 % 77.1 % 87.5 % 85.7 % 90.5 % 87.9 % N/A 86.7 % N/A 85.3 % N/A 82.7 % 77.3 % 94.7 %	School N/A N/A N/A	N<10 2019-2020 District 91.1 % N<10 N<10 N<10 N<10 N<10 N<10 N<10 N<10	81.1 % State 89.0 % 85.1 % 95.5 % 90.8 % 79.2 % 86.8 % 82.7 % 86.2 % N/A 85.2 % N/A 85.2 % N/A 95.5 % 96.5 % 96.6 %
	N/A N/A	School District	School District State >95% 89.2 % N<10	School District State School >95% 89.2 % N<10	School District State School District >95% 89.2 % 91.1 % N<10	School District State School District State N 89.2 % 91.1 % 87.6 % N 83.4 % N 83.4 % N 10 85.6 % N 10 83.9 % N 10 94.7 % N 10 93.9 % N 10 72.6 % N 10 76.1 % N 10 72.6 % N 10 76.1 % N 10 72.6 % N 10 76.1 % N 10 72.6 % N 10 84.7 % N 10 84.0 % N 10 84.7 % N 10 83.9 % N 10 81.8 % N/A N/A <t< td=""><td>School District State School District State School </td><td>School District State School District State School District </td></t<>	School District State School District State School	School District State School District State School District



Amanda Gist Elementary School - 0302006

MODULE: College Readiness

		2017-2018			2018-2019			2019-2020	
	School	District	State	School	District	State	School	District	State
American College Test (ACT)									
Participation in Grade 11 Statewide ACT Administration		44	31,425		38	31,568		49	28,617
District Provided Remediation for Students Taking ACT								Y	237
Number of Students Taking ACT in Grades 9-11		51	40,561		51	39,377		59	34,978
Number of Graduates that have taken ACT in High School		45	29,421		38	29,631		34	29,972
ACT Reading Average		21.67	20.32		21.05	20.18		20.35	20.01
ACT English Average		21.27	19.44		21.18	19.28		19.29	18.96
ACT Math Average		19.07	19.12		19.55	18.91		18.62	18.56
ACT Science Average		20.98	19.95		20.79	19.74		19.21	19.57
ACT Composite Average		20.91	19.86		20.76	19.68		19.50	19.42
he School Performance website at the following link has comparison of state ar	nd national ACT s	cores: http://www.c	ırkansased.gov/di	visions/public-sch	ool-accountability/s	chool-performano	e/report-card		
SAT® by College Board									
Number of Students Taking SAT College Admission Test		1	1,388		2	1,351		2	916
SAT Critical Reading Mean		520	589		610	591		615	592
SAT Math Mean		510	569		610	569		615	573
SAT Writing Mean									
Advanced Placement Courses (AP)									
Number of Students Taking Advanced Placement (AP) Courses		18	29,031		18	28,163		27	28,69
Number of AP Exams Taken		21	45,874		37	46,500		32	37,11
Number of AP Exams Scored 3, 4, or 5		4	15,869		8	16,863		11	16,88
nternational Baccalaureate Courses									
Number of Students Taking International Baccalaureate Courses			460			367			404
College Going Rates									
All Students		51.1 %	49.1 %		53.7 %	48.8 %		34.2 %	43.2 9
African-American		RV	45.0 %		RV	43.8 %		RV	37.1 9
Hispanic		100.0 %	38.9 %		100.0 %	39.8 %		50.0 %	34.6 9
Caucasian		48.9 %	52.4 %		52.6 %	52.3 %		32.4 %	47.1 9
Economically Disadvantaged		51.1 %	41.3 %		53.7 %	41.2 %		35.1 %	35.6 9
Students with Disabilities		0.0 %	15.1 %		14.3 %	18.3 %		20.0 %	19.1 9
Current English Learners (EL)		0.0 %	24.0 %		100.0 %	25.9 %		0.0 %	21.6 9
Homeless		0.0 %	33.7 %		50.0 %	32.7 %		0.0 %	24.9 9
Children in Foster Care		0.0 %	40.9 %		0.0 %	40.5 %		0.0 %	28.7 9
Children with Parent that is Military Connected		0.0 %	58.9 %		0.0 %	54.1 %		0.0 %	50.4 9
Gifted and Talented		50.0 %	69.8 %		100.0 %	71.8 %		80.0 %	66.4 9
College Credit Accumulation Rates									
All Students		58.3 %	54.1 %		62.5 %	56.1 %		36.0 %	41.6 9
African-American		RV	37.9 %		RV	39.4 %		RV	22.9 9
Hispanic		0.0 %	49.7 %		100.0 %	47.5 %		0.0 %	33.2 9
Caucasian		60.9 %	58.9 %		59.1 %	61.4 %		39.1 %	47.5 9
Economically Disadvantaged		58.3 %	42.9 %		62.5 %	44.9 %		36.0 %	31.4 9
Students with Disabilities		0.0 %	30.2 %		0.0 %	23.5 %		0.0 %	20.8 9
Current English Learners (EL)		0.0 %	32.5 %		0.0 %	38.1 %		0.0 %	17.1 9
Homeless		25.0 %	35.0 %		0.0 %	35.5 %		100.0 %	33.6 9
Children in Foster Care		0.0 %	51.6 %		0.0 %	42.0 %		0.0 %	41.4 9
Children with Parent that is Military Connected		0.0 %	60.8 %		0.0 %	60.8 %		0.0 %	53.5 9
Gifted and Talented		100.0 %	76.5 %		50.0 %	71.2 %		100.0 %	73.2 9

^{*} The College Credit Accumulation Rate definition from the U.S. Department of Education gives high school graduates two years at an institution of higher education to complete at least one year's worth of college credit that is applicable to a degree. Students graduating in the last school year listed have not yet had two years to complete a year of college credit. Only a basic level of suppression had been applied to CGR and CCAR datasets.

Amanda Gist Elementary School - 0302006



Cotter School District - 0302000

MODULE: School Performance

		2017-2018			2018-2019			2019-2020	
	School	District	State	School	District	State	School	District	State
School Performance Rating	В	N/A	N/A	В	N/A	N/A	cv	N/A	N/A
Overall ESSA Index Score	76.46	N/A	N/A	73.11	N/A	N/A	cv	N/A	N/A
The following link has school-accountability	more information	n about school rati	ng: <u>http://www.ar</u>	kansased.gov/divis	ions/public-				
Count of Schools with Rating = A		0	152		0	169		cv	cv
Count of Schools with Rating = B		1	313		1	311		cv	cv
Count of Schools with Rating = C		1	380		1	358		cv	cv
Count of Schools with Rating = D		0	145		0	150		cv	cv
Count of Schools with Rating = F		0	44		0	38		cv	cv
CV is shown instead a statewide summ due to the COVID- District Provide	ative assessme 19 outbreak.	ent in school yed	ır 2019-2020	all Pupils					
District Provides Textbooks or Digital Resources for all Pupils		Υ	100 %		Υ	100 %		Υ	100 %
Annual Accred									
Accredited Accredited	Y	2	1,046	Υ	2	1,053	Y	2	1,045
Cited	N	0	5	N	0	0	N	0	1
Accredited Probationary	N	0	1	N	0	1	N	0	0
Attendance Ra	te								
Attendance Rate All Students	94.03 %	93.49 %	93.92 %	94.86 %	94.41 %	94.11 %	94.66 %	94.42 %	94.03 %
Attendance Rate African American	N<10	N<10	93.83 %	N<10	N<10	93.87 %	%	92.04 %	93.57 %
Attendance Rate Hispanic	N<10	87.95 %	93.95 %	89.49 %	92.63 %	94.25 %	91.73 %	93.75 %	94.33 %
Attendance Rate Caucasian	94.32 %	93.94 %	93.53 %	95.18 %	94.43 %	93.68 %	94.91 %	94.38 %	93.76 %
Attendance Rate Economically Disadvantaged	94.07 %	93.64 %	93.65 %	94.97 %	94.48 %	93.83 %	94.79 %	94.61 %	93.73 %
Attendance Rate Non- Economically Disadvantaged			93.63 %			93.67 %	90.47 %	89.34 %	93.72 %
Attendance Rate Students with Disabilities	94.45 %	94.81 %	93.8 %	94.03 %	94.55 %	93.91 %	95.34 %	95.28 %	93.8 %
Attendance Rate Students without	93.89 %	93.22 %	93.93 %	95.12 %	94.42 %	94.16 %	94.43 %	94.18 %	94.06 %

N<10

94.72 %

99.11 %

94.42 %

N<10

94.79 %

Attendance Rate English Learners (EL)



Attendance Rate Non-EL (includes Former EL Monitored 1-4 years)			94.96 %	N<10	N<10	95.05 %	98.42 %	98.74 %	94.84 %
Attendance Rate Former EL (Monitored 1-4 years)			95.64 %			95.75 %	98.42 %	98.71 %	95.78 %
Attendance Rate Homeless	N<10	85.75 %	90.32 %	94.25 %	91.65 %	90.33 %	93.35 %	92.21 %	89.74 %
Attendance Rate Children in Foster Care		N<10	92.95 %	N<10	N<10	92.7 %	%	92.13 %	92.7 %
Attendance Rate Children with Parent on Active Military Duty	N<10	N<10	94.51 %	N<10	N<10	94.92 %	95.93 %	96.86 %	95.18 %
Attendance Rate Gifted and Talented	96.84 %	96.58 %	95.79 %	96.81 %	97.29 %	95.95 %	96.91 %	97.05 %	95.94 %
Attendance Rate Female Students	94.48 %	93.32 %	93.83 %	94.43 %	94.48 %	94.06 %	94.39 %	94.17 %	93.99 %
Attendance Rate Male Students	93.64 %	93.6 %	93.96 %	95.25 %	94.38 %	94.15 %	94.91 %	94.64 %	94.05 %
Attendance Rate Migrant			92.07 %			91.92 %	96	%	91.49 %
Dropout Rate									
Dropout Rate		0.67 %	2.36 %		1.81 %	2.00 %		0.87 %	1.31 %
College Remedi	iation Rate								
College Remediation Rate		62.2 %	62.8 %		52.6 %	64.9 %		70.6 %	67.1 %
Enrollment									
October 1 Enrollment	418	717	479,258	417	748	478,318	419	765	479,432



MODULE: School Environment

Amanda Gist Elementary School - 0302006

		2017-201	18		2018-2019			2019-2020	
	School	District	State	School	District	State	School	District	State
Discipline Policies Distributed to Parents	Υ	100 %	100 %	Υ	100 %	100 %	Y	100 %	100 %
Discipline Training Provided to Staff	Υ	100 %	100 %	Υ	100 %	100 %	Y	100 %	100 %
Parental Involvement Plan Adopted	Υ	100 %	100 %	Υ	100 %	100 %	Y	100 %	100 %
District Alternative Learning Environment Compliance		Υ	100 %		Υ	100 %		Υ	100 %
Expulsions	1	1	979	1	1	926			617
Weapons Incidents			840		3	787	1	1	660
Staff Assaults			852			744			687
Student Assaults			3,339			2,761			3,112
Referrals to Law Enforcement			66			95			55
School- related Arrests			10			30			9
ivil Rights Da	ta Collectio	n (CRDC) 2	2016-2017						
		Chronic	In-School	Out-of-	Evnulsions	Incidents		rals to	School-

	Chronic Absences	In-School Suspensions	Out-of- School Suspensions	Expulsions	Incidents of Violence	Referrals to Law Enforcement	School- Related Arrests
All Students	43	30	RV	RV	RV	RV	RV
African-American	RV	RV	RV	RV		RV	RV
Hispanic	RV	RV	RV	RV		RV	RV
Caucasian	40	27	RV	RV		RV	RV
Economically Disadvantaged							
Students with Disabilities	RV	RV	RV	RV		RV	RV
English Learner	RV	RV	RV	RV		RV	RV
Male	22	27	RV	RV		RV	RV
Female	21	RV	RV	RV		RV	RV

Civil Rights Data Collection (CRDC) 2016-2017

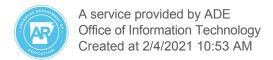
	Pre-K Enrollment	Percentage in Pre-K	AP Enrollment	IB Enrollment	Concurrent Enrollment	Percentage in AP/IB/Concurrent
All Students	RV	0.00 %	RV	RV	RV	0.00 %
African-American	RV	0.00 %	RV	RV	RV	0.00 %
Hispanic	RV	0.00 %	RV	RV	RV	0.00 %
Caucasian	RV	0.00 %	RV	RV	RV	0.00 %
Economically Disadvantaged						
Students with Disabilities	RV	0.00 %	RV	RV	RV	0.00 %
English Learner	RV	0.00 %	RV	RV	RV	0.00 %
Male	RV	0.00 %	RV	RV	RV	0.00 %
Female	RV	0.00 %	RV	RV	RV	0.00 %





MODULE: Retention

		2017-2018			2018-2019			2019-2020	
	School	District	State	School	District	State	School	District	State
Number of Students Retained at Grade 1	2	2	1,085	2	2	948	2	2	597
Percent of Students Retained at Grade 1	3.45 %	3.45 %	2.95 %	3.70 %	3.70 %	2.58 %	4.17 %	4.17 %	1.63 %
Number of Students Retained at Grade 2	1	1	369	0	0	338	1	1	239
Percent of Students Retained at Grade 2	1.75 %	1.75 %	1.00 %	0.00 %	0.00 %	0.94 %	1.79 %	1.79 %	0.66 %
Number of Students Retained at Grade 3	0	0	158	0	0	133	0	0	88
Percent of Students Retained at Grade 3	0.00 %	0.00 %	0.42 %	0.00 %	0.00 %	0.36 %	0.00 %	0.00 %	0.24 %
Number of Students Retained at Grade 4	0	0	86	0	0	59	0	0	35
Percent of Students Retained at Grade 4	0.00 %	0.00 %	0.22 %	0.00 %	0.00 %	0.16 %	0.00 %	0.00 %	0.10 %
Number of Students Retained at Grade 5	0	0	74	1	1	53	0	0	34
Percent of Students Retained at Grade 5	0.00 %	0.00 %	0.19 %	1.54 %	1.54 %	0.14 %	0.00 %	0.00 %	0.09 %
Number of Students Retained at Grade 6	1	1	139	2	2	129	1	1	59
Percent of Students Retained at Grade 6	1.52 %	1.52 %	0.38 %	2.99 %	2.99 %	0.33 %	1.47 %	1.47 %	0.15 %
Number of Students Retained at Grade 7	0	0	209	0	2	208	0	0	87
Percent of Students Retained at Grade 7	0.00 %	0.00 %	0.57 %	0.00 %	2.94 %	0.57 %	0.00 %	0.00 %	0.22 %
Number of Students Retained at Grade 8	0	1	222	0	0	169	0	0	110
Percent of Students Retained at Grade 8	0.00 %	1.92 %	0.61 %	0.00 %	0.00 %	0.46 %	0.00 %	0.00 %	0.30 %





MODULE: Teacher Quality

	2017 2010			2018-2019			2019-2020		
		2017-2018			2018-2019			2019-2020	
	School	District	State	School	District	State	School	District	State
Percentage of Teachers Certified (Licensed)	100.0 %	100.0 %	96.8 %	100.0 %	100.0 %	95.9 %	90.2 %	91.1 %	93.1 %
Percentage of Teachers having Bachelor's Degree as Highest Degree Awarded	56.0 %	57.0 %	53.0 %	62.0 %	59.0 %	52.0 %	62.0 %	62.0 %	51.0 %
Percentage of Teachers having Master's Degree as Highest Degree Awarded	42.0 %	40.0 %	42.0 %	38.0 %	41.0 %	43.0 %	38.0 %	38.0 %	44.0 %
Percentage of Teachers with Advanced Degree	0.0 %	0.0 %	1.0 %	0.0 %	0.0 %	1.0 %	0.0 %	0.0 %	1.0 %
	School	District	State	School	District	State	School	District	State
All Economic Levels (All Quartiles All Schools)									
Number of Teachers (Certified Teachers)	36	92	41,834	37	96	42,200	37	92	43,029
Number of Teachers Required to Receive a Summative Evaluation this year under Teacher Excellence and Support System	3	9	8,035	9	14	6,952	5	9	5,518
Number of Teachers Effective or Above under Teacher Excellence and Support System	2	9	7,845	8	13	6,731	5	9	5,859
Number Certified by National Board for Professional Teaching Standards	6	6	2,287	7	10	2,377	5	6	1,532
Number of Teachers Teaching with Emergency/Provisional Credentials	1	0	765	1	1	1,142	0	0	591
Percentage Teaching with Emergency/Provisional Credentials	2.8 %	0.0 %	1.8 %	2.7 %	1.0 %	2.7 %	0.0 %	0.0 %	1.4 %
Number of Teachers Teaching Out-of-field on Additional Licensure Plan (ALP)	0	21	1,459	2	6	867	11	21	2,063
Percentage of Teachers Teaching Out-of-field on Additional Licensure Plan (ALP)	0.0 %	22.8 %	3.5 %	5.4 %	6.3 %	2.1 %	29.7 %	22.8 %	4.8 %
Number of Inexperienced Teachers	8	38	7,134	6	13	7,348	7	38	13,902
Percentage of Teachers who are Inexperienced	22.2 %	41.3 %	17.1 %	16.2 %	13.5 %	17.4 %	18.9 %	41.3 %	32.3 %
Number of Teachers, Principals, and Assistant Principals	37	95	43,663	38	98	1,862	38	95	45,45
Number of Inexperienced Teachers, Principals, and Assistant Principals	N/A	38	N/A	N/A	N/A	N/A	N/A	N/A	N/A
Percentage of Teachers, Principals, and Assistant Principals who are Inexperienced	N/A	0.4	N/A	N/A	N/A	N/A	N/A	N/A	N/A
AWL - Act 1240 Waive Licensure, CWL - Charter School Waive Licensure, SOI - Schools of In	novation								
	School	District	State	School	District	State	School	District	State
High Poverty (Highest Quartile of Schools Free and Red	uced Lunch F 36	Percentage) 80	9,078	37	96	6,990	37	02	7,638
Number of Teachers (Certified Teachers) Number of Teachers Required to Receive a Summative	30	80	9,076	3/	90	6,990	3/	92	7,030
Evaluation this year under Teacher Excellence and Support System	3	4	1,324	9	14	875	5	9	767
Number of Teachers Effective or Above under Teacher Excellence and Support System	2	2	1,262	8	13	819	5	9	814
Number Certified by National Board for Professional Teaching Standards	6	8	339	7	10	251	5	6	145
Number of Teachers Teaching with Emergency/Provisional Credentials	1	2	281	1	1	328	0	0	155
Percentage Teaching with Emergency/Provisional Credentials	2.8 %	2.5 %	3.1 %	2.7 %	1.0 %	4.7 %	0.0 %	0.0 %	2.0 %
Number of Teachers Teaching Out-of-field on Additional Licensure Plan (ALP)	0	1	380	2	6	162	11	21	367
Percentage of Teachers Teaching Out-of-field on Additional Licensure Plan (ALP)	0.0 %	1.3 %	4.2 %	5.4 %	6.3 %	2.3 %	29.7 %	22.8 %	4.8 %
Number of Inexperienced Teachers	8	15	1,747	6	13	1,367	7	38	3,424
Percentage of Teachers who are Inexperienced	22.2 %	18.8 %	19.2 %	16.2 %	13.5 %	19.6 %	18.9 %	41.3 %	44.8 9
Number of Teachers, Principals, and Assistant Principals	37	82	9,504	38	98	302	38	95	8,075
Number of Inexperienced Teachers, Principals, and Assistant Principals	N/A	N/A	N/A	N/A	N/A	N/A	N/A	N/A	N/A
Percentage of Teachers, Principals, and Assistant Principals who are Inexperienced	N/A	N/A	N/A	N/A	N/A	N/A	N/A	N/A	N/A
AWL - Act 1240 Waive Licensure, CWL - Charter School Waive Licensure, SOI - Schools of In									
	School	District	State	School	District	State	School	District	State
.ow Poverty (Lowest Quartile of Schools Free and Redu	ced Lunch P		10.450			14242			4
Number of Teachers (Certified Teachers) Number of Teachers Required to Receive a Summative			12,453			14,212			14,407
Evaluation this year under Teacher Excellence and Support System			2,507			2,466			1,876



Number of Teachers Effective or Above under Teacher Excellence and Support System		 2,464			2,407			1,894
Number Certified by National Board for Professional Teaching Standards		 877			1,085			711
Number of Teachers Teaching with Emergency/Provisional Credentials		 154			261			133
Percentage Teaching with Emergency/Provisional Credentials		 1.2 %			1.8 %			0.9 %
Number of Teachers Teaching Out-of-field on Additional Licensure Plan (ALP)		 341			265			610
Percentage of Teachers Teaching Out-of-field on Additional Licensure Plan (ALP)		 2.7 %			1.9 %			4.2 %
Number of Inexperienced Teachers		 1,926			2,422			4,881
Percentage of Teachers who are Inexperienced		 15.5 %			17.0 %			33.9 %
Number of Teachers, Principals, and Assistant Principals		 12,978			643			15,187
Number of Inexperienced Teachers, Principals, and Assistant Principals		 N/A	N/A	N/A	N/A	N/A	N/A	N/A
Percentage of Teachers, Principals, and Assistant Principals who are Inexperienced		 N/A	N/A	N/A	N/A	N/A	N/A	N/A
WI - Act 1240 Waive Licensure CWI - Charter School Waive Licensure SOI - Schools of Innov	vation							

	2017	7-2018	2018	3-2019	2019-2020		
	Dis	strict	Dis	strict	District		
School Board Training							
	School Board Member	Hours of Training	School Board Member	Hours of Training	School Board Member	Hours of Training	
	Reneta Dewey	10.00	Reneta Dewey	10.00			
	Allen Franks	10.00	Allen Franks	10.00			
	Donald Marler	10.00	Donald Marler	10.00			
	Jimmy Morgan	10.00	Jimmy Morgan	10.00			
	Luke Walker	10.00	Luke Walker	10.00			



MODULE: School Expenditures

		2017-201	.8		2018-201	.9		2019-202	0	
	School	District	State	School	District	State	School	District	State	
State and Local Expenditures										
State and Local Personnel Expenditures	\$2,203,585	\$4,039,272	\$2,960,908,776	\$2,194,114	\$4,100,398	\$3,000,419,199	\$2,343,545	\$4,345,603	\$3,057,685,304	
State and Local Non- Personnel Expenditures	\$806,271	\$1,651,118	\$990,242,548	\$775,059	\$1,606,593	\$1,026,560,444	\$638,137	\$1,384,127	\$973,723,400	
State and Local Grand Total Expenditures	\$3,009,856	\$5,690,391	\$3,951,151,324	\$2,969,173	\$5,706,991	\$4,026,979,643	\$2,981,682	\$5,729,730	\$4,031,408,703	
State and Local Personnel Per-pupil Expenditures	\$5,254	\$5,652	\$6,231	\$5,282	\$5,517	\$6,316	\$5,661	\$5,749	\$6,419	
State and Local Non- Personnel Per-pupil Expenditures	\$1,923	\$2,311	\$2,084	\$1,866	\$2,162	\$2,161	\$1,541	\$1,831	\$2,044	
State and Local Per-pupil Expenditures	\$7,177	\$7,963	\$8,315	\$7,148	\$7,678	\$8,477	\$7,202	\$7,580	\$8,463	
	School	District	State	School	District	State	School	District	State	
Federal Expenditures										
Federal Personnel Expenditures	\$388,342	\$584,423	\$608,514,045	\$410,821	\$613,048	\$622,312,827	\$401,304	\$592,621	\$630,872,733	
Federal Non-Personnel Expenditures	\$188,934	\$290,064	\$151,320,564	\$176,037	\$286,700	\$157,024,285	\$165,351	\$264,632	\$152,961,414	
Federal Grand Total Expenditures	\$577,276	\$874,487	\$759,834,609	\$586,857	\$899,748	\$779,337,112	\$566,656	\$857,252	\$783,834,148	
Federal Personnel Per- pupil Expenditures	\$926	\$818	\$1,281	\$989	\$825	\$1,310	\$969	\$784	\$1,324	
Federal Non-Personnel Per-pupil Expenditures	\$451	\$406	\$318	\$424	\$386	\$331	\$399	\$350	\$321	
Federal Per-pupil Expenditures	\$1,377	\$1,224	\$1,599	\$1,413	\$1,211	\$1,641	\$1,369	\$1,134	\$1,646	
	School	District	State	School	District	State	School	District	State	
Total Expenditures										
Total Personnel Expenditures	\$2,591,927	\$4,623,695	\$3,569,422,821	\$2,604,934	\$4,713,447	\$3,622,732,026	\$2,744,850	\$4,938,223	\$3,688,558,037	
Total Non-Personnel Expenditures	\$995,205	\$1,941,182	\$1,141,563,112	\$951,096	\$1,893,293	\$1,183,584,728	\$803,488	\$1,648,758	\$1,126,684,814	
Total Grand Total Expenditures	\$3,587,132	\$6,564,877	\$4,710,985,933	\$3,556,030	\$6,606,739	\$4,806,316,754	\$3,548,337	\$6,586,982	\$4,815,242,851	
Total Personnel Per-pupil Expenditures	\$6,180	\$6,470	\$7,511	\$6,271	\$6,342	\$7,626	\$6,630	\$6,533	\$7,744	
Total Non-Personnel Per- pupil Expenditures	\$2,373	\$2,716	\$2,402	\$2,290	\$2,547	\$2,491	\$1,941	\$2,181	\$2,365	
Total Per-pupil Expenditures	\$8,554	\$9,187	\$9,914	\$8,560	\$8,889	\$10,117	\$8,571	\$8,715	\$10,109	

^{*} Personnel Expenditures Salaries and Employee Benefits (Object Series 100 and 200)

** Non-Personnel Expenditures = Personnel Expenditures subtracted from Total Expenditures.

		2017-201	3		2018-201	9		2019-2020		
	School	District	State	School	District	State	School	District	State	
Mills Voted		32.7	38.4		32.7	38.5		32.7	38.8	



Average Teacher Salary		\$40,514	\$49,840		\$41,075	\$50,295		\$42,378	\$51,336
Extracurricular Expenditures		\$108,956	\$187,202,332		\$108,912	\$188,643,761		\$101,978	\$201,696,124
Capital Expenditures		\$140,861	\$573,071,733		\$97,121	\$728,022,446		\$214,256	\$728,645,955
Debt Service Expenditures		\$263,258	\$294,033,249		\$299,311	\$317,051,272		\$286,728	\$312,921,645
Free and Reduced	Meals								
Percent of Students Eligible for Free and Reduced Meals	73.0 %	70.2 %	60.2 %	73.1 %	69.9 %	59.6 %	72.9 %	69.8 %	60.2 %
State Free and Reduced- Price Meal Rate ^{††}			60.6 %			59.7 %			61.0 %
National Free and Reduced- Price Meal Rate [†]			57.9 %			56.9 %			57.5 %

[†] Source: FNS National databank. †† State Free and Reduced Meal Rate includes preschool and adult education students.



2019-2020 LEA# 0302006

Amanda Gist Elementary School - 0302006

Cotter School District - 0302000

MODULE: Alternatively Tested

2019-2020 ELA Math Science ELA Math Science ELA Math Science Grade 3 RV RV RV RV RV RV cv cv cv Grade 4 RV RV RV RV RV RV cv cv cv RV RV RV RV RV RV cv cv cv Grade 5 cv cv cv Grade 6 RV RV RV RV RV RV

Dynamic Learning Maps assessments were not given in school year 2019-2020 due to the COVID-19 outbreak.



MODULE: Crosstab - ACT Aspire

	2019-2020					
	% Tested	% In Need of Support	% Close	% Ready	% Exceeds	
Grade 3 English Language Arts (ELA)						
All	cv	cv	cv	cv	cv	
Students with Disabilities	CV	cv	CV	CV	CV	
Students without Disabilities	cv	CV	CV	CV	CV	
English Learner	CV	CV	CV	cv	cv	
Non-English Learner	CV	CV	CV	CV	CV	
English Learner Students without Disabilities	CV	CV	CV	cv	cv	
Non-English Learner Students with Disabilities	cv	CV	CV	CV	CV	
Non-English Learner Students without Disabilities Female	CV	CV	CV	CV	CV	
Female Students with Disabilities	CV	CV	CV	CV	CV	
Female Students with Disabilities Female Students without Disabilities	CV	CV	CV	CV	CV	
Female Non-English Learner	CV	CV	CV	CV	cv	
Female Non-English Learner with Disabilities	CV	CV	CV	CV	cv	
Female Non-English Learner without Disabilities	CV	CV	CV	cv	cv	
Male	cv	CV	cv	cv	cv	
Male Students with Disabilities	cv	cv	cv	cv	cv	
Male Students without Disabilities	cv	cv	cv	cv	cv	
Male English Learner	CV	cv	cv	CV	cv	
Male Non-English Learner	cv	cv	CV	cv	cv	
Male English Learner without Disabilities	cv	cv	CV	cv	CV	
Male Non-English Learner with Disabilities	cv	cv	cv	cv	CV	
Male Non-English Learner without Disabilities	cv	cv	cv	cv	CV	
African-American	cv	cv	cv	cv	CV	
African-American Students without Disabilities	cv	CV	CV	CV	cv	
African-American Non-English Learner	CV	CV	CV	CV	CV	
African-American Non-English Learner without Disabilities	CV	CV	CV	CV	CV	
African-American Female	cv	cv	cv	cv	CV	
African-American Female without Disabilities	cv	CV	cv	CV	CV	
African-American Female Non-English Learner	CV	cv	cv	CV	CV	
African-American Female Non-English Learner without Disabilities	cv	cv	cv	cv	cv	
Hispanic	cv	cv	cv	cv	cv	
Hispanic Students with Disabilities	cv	CV	CV	cv	cv	
Hispanic Students without Disabilities	CV	cv	CV	CV	cv	
Hispanic English Learner	CV	CV	CV	CV	CV	
Hispanic Non-English Learner	cv	cv	cv	cv	cv	
Hispanic English Learner without Disabilities	CV	CV	CV	CV	CV	
Hispanic Non-English Learner with Disabilities	CV	CV	CV	CV	CV	
Hispanic Non-English Learner without Disabilities	CV	CV	CV	CV	cv	
Hispanic Female	CV	CV	CV	CV	CV	
Hispanic Female without Disabilities	CV	CV	CV	CV	CV	
Hispanic Female Non-English Learner	CV		CV	CV		
Hispanic Female Non-English Learner without Disabilities Hispanic Male	CV	cv	CV	CV	CV	
Hispanic Male with Disabilities	CV	CV	CV	CV	CV	
Hispanic Male without Disabilities	CV	CV	CV	CV	CV	
Hispanic Male English Learner	CV	CV	CV	CV	CV	
Hispanic Male Non-English Learner	CV	CV	CV	cv	cv	
Hispanic Male English Learner without Disabilities	CV	CV	CV	CV	cv	
Hispanic Male Non-English Learner with Disabilities	CV	CV	CV	CV	cv	
Hispanic Male Non-English Learner without Disabilities	CV	CV	CV	cv	cv	
Caucasian	cv	cv	cv	cv	cv	
Caucasian Students with Disabilities	cv	cv	cv	cv	cv	
Caucasian Students without Disabilities	cv	cv	cv	cv	cv	
Caucasian Non-English Learner	cv	cv	cv	cv	cv	
Caucasian Non-English Learner with Disabilities	cv	cv	CV	cv	cv	
_	0.0					



			2019-20	20	
Caucasian Non-English Learner without Disabilities	cv	cv	cv	cv	cv
Caucasian Female	cv	cv	cv	cv	CV
Caucasian Female with Disabilities	cv	cv	cv	cv	cv
Caucasian Female without Disabilities	cv	cv	cv	cv	cv
Caucasian Female Non-English Learner	cv	cv	cv	cv	CV
Caucasian Female Non-English Learner with Disabilities	cv	cv	cv	cv	cv
Caucasian Female Non-English Learner without Disabilities	cv	cv	cv	cv	cv
Caucasian Male	cv	cv	cv	cv	cv
Caucasian Male with Disabilities	cv	cv	cv	cv	CV
Caucasian Male without Disabilities	cv	cv	cv	cv	cv
Caucasian Male Non-English Learner	cv	cv	cv	cv	cv
Caucasian Male Non-English Learner with Disabilities	cv	cv	cv	cv	cv
Caucasian Male Non-English Learner without Disabilities	cv	cv	cv	cv	CV



MODULE: Crosstab - ACT Aspire

	2019-2020					
	% Tested	% In Need of Support	% Close	% Ready	% Exceeds	
Grade 3 Mathematics						
All	cv	cv	cv	CV	cv	
Students with Disabilities	cv	CV	cv	cv	cv	
Students without Disabilities	cv	cv	cv	cv	cv	
English Learner	cv	cv	cv	cv	cv	
Non-English Learner	cv	cv	cv	cv	cv	
English Learner Students without Disabilities	cv	cv	cv	CV	CV	
Non-English Learner Students with Disabilities	cv	cv	cv	cv	cv	
Non-English Learner Students without Disabilities	cv	cv	cv	cv	cv	
Female	CV	cv	cv	cv	CV	
Female Students with Disabilities	cv	CV	CV	CV	CV	
Female Students without Disabilities	cv	cv	CV	cv	CV	
Female Non-English Learner	CV	CV	CV	CV	CV	
Female Non-English Learner with Disabilities	CV	CV	CV	CV	CV	
Female Non-English Learner without Disabilities	CV	CV	CV	CV	CV	
Male Male Students with Disabilities	CV	CV	CV	CV CV	CV	
Male Students with Disabilities Male Students without Disabilities	CV	CV	CV	CV	CV	
Male English Learner	CV	CV	CV	CV	CV	
Male Non-English Learner	CV	CV	CV	CV	CV	
Male English Learner without Disabilities	CV	CV	CV	CV	CV	
Male Non-English Learner with Disabilities	cv	CV	CV	CV	CV	
Male Non-English Learner with Disabilities	cv	cv	cv	cv	cv	
African-American	cv	cv	cv	cv	cv	
African-American Students without Disabilities	cv	cv	cv	cv	cv	
African-American Non-English Learner	cv	cv	cv	cv	cv	
African-American Non-English Learner without Disabilities	cv	cv	cv	cv	cv	
African-American Female	cv	cv	cv	cv	cv	
African-American Female without Disabilities	CV	cv	cv	cv	cv	
African-American Female Non-English Learner	cv	cv	cv	CV	cv	
African-American Female Non-English Learner without Disabilities	cv	cv	cv	cv	cv	
Hispanic	cv	cv	cv	cv	cv	
Hispanic Students with Disabilities	cv	cv	cv	CV	cv	
Hispanic Students without Disabilities	CV	CV	CV	CV	cv	
Hispanic English Learner	cv	cv	cv	cv	cv	
Hispanic Non-English Learner	CV	cv	cv	cv	cv	
Hispanic English Learner without Disabilities	cv	CV	cv	cv	cv	
Hispanic Non-English Learner with Disabilities	cv	cv	cv	CV	cv	
Hispanic Non-English Learner without Disabilities	cv	cv	cv	cv	cv	
Hispanic Female	cv	cv	cv	cv	cv	
Hispanic Female without Disabilities	cv	cv	cv	cv	cv	
Hispanic Female Non-English Learner	CV	CV	CV	CV	CV	
Hispanic Female Non-English Learner without Disabilities	cv	cv	CV	cv	cv	
Hispanic Male	CV	CV	CV	CV	CV	
Hispanic Male with Disabilities	CV	CV	CV	CV	CV	
Hispanic Male Without Disabilities	CV	CV	CV	CV	CV	
Hispanic Male English Learner	CV CV	CV	CV CV	CV CV	CV	
Hispanic Male Finalish Learner	CV	CV	CV	CV	CV	
Hispanic Male Non-English Learner without Disabilities	CV	CV	CV	CV	CV	
Hispanic Male Non-English Learner with Disabilities Hispanic Male Non-English Learner without Disabilities	CV	CV	CV	CV	CV	
Hispanic Male Non-English Learner Without Disabilities Caucasian	CV	CV	CV	CV	CV	
Caucasian Students with Disabilities	CV	CV	CV	CV	CV	
Caucasian Students with Disabilities Caucasian Students without Disabilities	CV	CV	CV	CV	CV	
Caucasian Non-English Learner	CV	CV	CV	CV	CV	
Caucasian Non-English Learner with Disabilities	CV	CV	CV	CV	CV	



			2019-20	020	
Caucasian Non-English Learner without Disabilities	cv	c٧	cv	cv	cv
Caucasian Female	cv	cv	cv	cv	CV
Caucasian Female with Disabilities	cv	cv	cv	cv	cv
Caucasian Female without Disabilities	cv	cv	cv	cv	cv
Caucasian Female Non-English Learner	cv	cv	cv	cv	CV
Caucasian Female Non-English Learner with Disabilities	cv	cv	cv	cv	cv
Caucasian Female Non-English Learner without Disabilities	cv	cv	cv	cv	cv
Caucasian Male	cv	cv	cv	cv	cv
Caucasian Male with Disabilities	cv	cv	cv	cv	CV
Caucasian Male without Disabilities	cv	cv	cv	cv	cv
Caucasian Male Non-English Learner	cv	cv	cv	cv	cv
Caucasian Male Non-English Learner with Disabilities	cv	cv	cv	cv	cv
Caucasian Male Non-English Learner without Disabilities	cv	cv	cv	cv	CV



MODULE: Crosstab - ACT Aspire

		2019-2020					
	% Tested	% In Need of Support	% Close	% Ready	% Exceeds		
Grade 3 Science							
All	cv	cv	cv	cv	cv		
Students with Disabilities	cv	cv	cv	cv	CV		
Students without Disabilities	cv	cv	cv	cv	cv		
English Learner	cv	cv	cv	cv	cv		
Non-English Learner	cv	cv	cv	cv	cv		
English Learner Students without Disabilities	cv	CV	cv	CV	CV		
Non-English Learner Students with Disabilities	cv	cv	cv	cv	cv		
Non-English Learner Students without Disabilities	cv	cv	cv	cv	cv		
Female	CV	cv	cv	cv	cv		
Female Students with Disabilities	cv	cv	cv	CV	cv		
Female Students without Disabilities	cv	cv	cv	cv	cv		
Female Non-English Learner	cv	cv	cv	cv	cv		
Female Non-English Learner with Disabilities	CV	cv	cv	cv	cv		
Female Non-English Learner without Disabilities	CV	CV	cv	CV	CV		
Male	cv	cv	cv	cv	cv		
Male Students with Disabilities	cv	cv	cv	CV	cv		
Male Students without Disabilities	CV	cv	cv	cv	cv		
Male English Learner	cv	cv	cv	cv	cv		
Male Non-English Learner	cv	cv	cv	cv	cv		
Male English Learner without Disabilities	cv	cv	cv	cv	cv		
Male Non-English Learner with Disabilities	CV	CV	CV	CV	cv		
Male Non-English Learner without Disabilities	cv	cv	cv	cv	cv		
African-American	cv	cv	cv	cv	cv		
African-American Students without Disabilities	CV	cv	cv	cv	cv		
African-American Non-English Learner	CV	CV	cv	cv	CV		
African-American Non-English Learner without Disabilities	cv	cv	cv	cv	cv		
African-American Female	cv	cv	cv	cv	cv		
African-American Female without Disabilities	CV	cv	cv	cv	cv		
African-American Female Non-English Learner	CV	CV	CV	CV	cv		
African-American Female Non-English Learner without Disabilities	cv	cv	cv	cv	cv		
Hispanic	cv	cv	cv	cv	cv		
Hispanic Students with Disabilities	CV	cv	cv	cv	cv		
Hispanic Students without Disabilities	CV	CV	CV	CV	cv		
Hispanic English Learner	cv	cv	cv	cv	cv		
Hispanic Non-English Learner	cv	cv	cv	cv	cv		
Hispanic English Learner without Disabilities	CV	CV	cv	cv	cv		
Hispanic Non-English Learner with Disabilities	cv	CV	cv	CV	CV		
Hispanic Non-English Learner without Disabilities	cv	cv	cv	cv	cv		
Hispanic Female	cv	cv	cv	cv	cv		
Hispanic Female without Disabilities	CV	cv	cv	cv	cv		
Hispanic Female Non-English Learner	cv	CV	cv	CV	CV		
Hispanic Female Non-English Learner without Disabilities	cv	cv	cv	cv	cv		
Hispanic Male	cv	cv	cv	cv	cv		
Hispanic Male with Disabilities	CV	cv	CV	CV	cv		
Hispanic Male without Disabilities	CV	CV	CV	CV	CV		
Hispanic Male English Learner	cv	cv	CV	cv	cv		
Hispanic Male Non-English Learner	cv	cv	cv	cv	cv		
Hispanic Male English Learner without Disabilities	cv	cv	cv	cv	cv		
Hispanic Male Non-English Learner with Disabilities	CV	CV	CV	CV	CV		
Hispanic Male Non-English Learner without Disabilities	cv	cv	cv	cv	cv		
Caucasian	cv	cv	cv	cv	cv		
Caucasian Students with Disabilities	cv	cv	CV	cv	cv		
Caucasian Students without Disabilities	cv	cv	cv	CV	cv		
Caucasian Non-English Learner	cv	cv	cv	cv	cv		
Caucasian Non-English Learner with Disabilities	cv	cv	cv	cv	cv		



	2019-2020				
Caucasian Non-English Learner without Disabilities	cv	cv	cv	cv	cv
Caucasian Female	cv	cv	cv	cv	CV
Caucasian Female with Disabilities	cv	cv	cv	cv	cv
Caucasian Female without Disabilities	cv	cv	cv	cv	cv
Caucasian Female Non-English Learner	cv	cv	cv	cv	CV
Caucasian Female Non-English Learner with Disabilities	cv	cv	cv	cv	CV
Caucasian Female Non-English Learner without Disabilities	cv	cv	cv	cv	cv
Caucasian Male	cv	cv	cv	cv	cv
Caucasian Male with Disabilities	cv	cv	cv	cv	CV
Caucasian Male without Disabilities	cv	cv	cv	cv	CV
Caucasian Male Non-English Learner	cv	cv	cv	cv	cv
Caucasian Male Non-English Learner with Disabilities	cv	cv	cv	cv	cv
Caucasian Male Non-English Learner without Disabilities	cv	cv	cv	cv	CV



MODULE: Crosstab - ACT Aspire

		2019-2020					
	% Tested	% In Need of Support	% Close	% Ready	% Exceeds		
Grade 4 English Language Arts (ELA)							
All	cv	cv	CV	CV	cv		
Students with Disabilities	CV	cv	CV	cv	cv		
Students without Disabilities	cv	cv	cv	cv	cv		
English Learner	cv	cv	cv	cv	cv		
Non-English Learner	cv	cv	cv	cv	CV		
English Learner Students without Disabilities	CV	cv	cv	CV	CV		
Non-English Learner Students with Disabilities	cv	cv	CV	CV	cv		
Non-English Learner Students without Disabilities	CV	cv	CV	CV	CV		
Female	CV	CV	CV	CV	CV		
Female Students with Disabilities	cv	CV	CV	CV	CV		
Female Students without Disabilities	cv	CV	CV	CV	CV		
Female Non-English Learner	cv	CV	CV	CV	CV		
Female Non-English Learner with Disabilities	cv	CV	CV	CV	CV		
Female Non-English Learner without Disabilities	cv	CV	CV	cv	CV		
Male	cv	CV	CV	CV	CV		
Male Students with Disabilities	cv	CV	CV	CV	CV		
Male Students without Disabilities	CV	CV	CV	CV	CV		
Male English Learner	cv	CV	CV	CV	CV		
Male Non-English Learner	cv	cv	CV	CV	CV		
Male English Learner without Disabilities	cv	cv	CV	CV	CV		
Male Non-English Learner with Disabilities	CV	CV	CV	CV	CV		
Male Non-English Learner without Disabilities	cv	CV	CV	CV	CV		
African-American	CV	cv	CV	CV	CV		
African-American Students without Disabilities	CV	CV	CV	CV	CV		
African-American Non-English Learner	CV	CV	CV	CV	CV		
African-American Non-English Learner without Disabilities	cv	CV	CV	CV	CV		
African-American Female	cv	CV	CV	CV	CV		
African-American Female without Disabilities	cv	CV	CV	CV	CV		
African-American Female Non-English Learner	cv	CV	CV	CV	CV		
African-American Female Non-English Learner without Disabilities	cv	cv	CV	CV	CV		
Hispanic	cv	CV	CV	CV	CV		
Hispanic Students with Disabilities	cv	CV	CV	CV	CV		
Hispanic Students without Disabilities	CV	CV	CV	CV	CV		
Hispanic English Learner	cv	CV	CV	CV	CV		
Hispanic Non-English Learner	cv	CV	CV	CV	CV		
Hispanic English Learner without Disabilities	cv	CV	CV	CV	CV		
Hispanic Non-English Learner with Disabilities	CV	CV	CV	CV	CV		
Hispanic Non-English Learner without Disabilities	cv	CV	CV	CV	CV		
Hispanic Female	cv	CV	CV	CV	CV		
Hispanic Female without Disabilities	CV	CV	CV	CV	CV		
Hispanic Female Non-English Learner	CV	CV	CV	CV	CV		
Hispanic Female Non-English Learner without Disabilities	cv	CV	CV	CV	CV		
Hispanic Male	cv	CV	CV	CV	CV		
Hispanic Male with Disabilities	CV	CV	CV	CV	CV		
Hispanic Male without Disabilities	CV	CV	CV	CV	CV		
Hispanic Male English Learner	cv	CV	CV	CV	CV		
Hispanic Male Non-English Learner	cv	CV	CV	CV	CV		
Hispanic Male English Learner without Disabilities	CV	CV	CV	CV	CV		
Hispanic Male Non-English Learner with Disabilities	cv	CV	CV	CV	CV		
Hispanic Male Non-English Learner without Disabilities	cv	CV	CV	CV	CV		
Caucasian	cv	CV	CV	CV	CV		
Caucasian Students with Disabilities	cv	CV	CV	CV	CV		
Caucasian Students without Disabilities	cv	CV	CV	CV	CV		
Caucasian Non-English Learner	cv	CV	CV	CV	CV		
Caucasian Non-English Learner with Disabilities	cv	cv	cv	cv	cv		



			2019-20	020	
Caucasian Non-English Learner without Disabilities	cv	cv	cv	cv	cv
Caucasian Female	cv	cv	cv	cv	cv
Caucasian Female with Disabilities	cv	cv	cv	cv	cv
Caucasian Female without Disabilities	cv	cv	cv	cv	cv
Caucasian Female Non-English Learner	cv	cv	cv	cv	cv
Caucasian Female Non-English Learner with Disabilities	cv	cv	cv	cv	cv
Caucasian Female Non-English Learner without Disabilities	cv	cv	cv	cv	cv
Caucasian Male	cv	cv	cv	cv	cv
Caucasian Male with Disabilities	cv	cv	cv	cv	cv
Caucasian Male without Disabilities	cv	cv	cv	cv	cv
Caucasian Male Non-English Learner	cv	cv	cv	cv	cv
Caucasian Male Non-English Learner with Disabilities	cv	cv	cv	cv	cv
Caucasian Male Non-English Learner without Disabilities	cv	cv	cv	cv	cv



MODULE: Crosstab - ACT Aspire

		2019-2020					
	% Tested	% In Need of Support	% Close	% Ready	% Exceeds		
Grade 4 Mathematics							
All	cv	cv	cv	cv	cv		
Students with Disabilities	CV	CV	cv	CV	cv		
Students without Disabilities	cv	cv	cv	cv	cv		
English Learner	cv	cv	cv	cv	cv		
Non-English Learner	cv	cv	CV	cv	cv		
English Learner Students without Disabilities	CV	cv	CV	CV	CV		
Non-English Learner Students with Disabilities	cv	cv	cv	cv	cv		
Non-English Learner Students without Disabilities	cv	cv	cv	cv	cv		
Female	CV	cv	CV	CV	CV		
Female Students with Disabilities	cv	CV	CV	CV	CV		
Female Students without Disabilities	CV	cv	CV	CV	CV		
Female Non-English Learner	CV	cv	CV	CV	CV		
Female Non-English Learner with Disabilities	CV	CV	CV	CV	CV		
Female Non-English Learner without Disabilities	cv	cv	CV	CV	cv		
Male	cv	cv	CV	CV	CV		
Male Students with Disabilities	CV	cv	CV	CV	CV		
Male Students without Disabilities	CV	cv	CV	CV	CV		
Male English Learner	CV	cv	CV	CV	CV		
Male Non-English Learner	CV	cv	CV	CV	CV		
Male English Learner without Disabilities	cv	cv	cv	cv	cv		
Male Non-English Learner with Disabilities	cv	cv	CV	cv	cv		
Male Non-English Learner without Disabilities	cv	cv	CV	CV	CV		
African-American	cv	cv	cv	cv	cv		
African-American Students without Disabilities	cv	cv	cv	CV	cv		
African-American Non-English Learner	CV	cv	CV	CV	CV		
African-American Non-English Learner without Disabilities	cv	cv	cv	CV	cv		
African-American Female	cv	cv	cv	cv	cv		
African-American Female without Disabilities	CV	cv	CV	CV	CV		
African-American Female Non-English Learner	cv	cv	CV	CV	CV		
African-American Female Non-English Learner without Disabilities	cv	cv	CV	cv	CV		
Hispanic	CV	CV	CV	CV	CV		
Hispanic Students with Disabilities	cv	cv	cv	CV	cv		
Hispanic Students without Disabilities	cv	cv	cv	cv	cv		
Hispanic English Learner	cv	cv	CV	CV	CV		
Hispanic Non-English Learner	cv	cv	cv	cv	cv		
Hispanic English Learner without Disabilities	CV	cv	cv	CV	cv		
Hispanic Non-English Learner with Disabilities	CV	cv	CV	CV	CV		
Hispanic Non-English Learner without Disabilities	cv	cv	cv	cv	cv		
Hispanic Female	cv	cv	cv	cv	cv		
Hispanic Female without Disabilities	CV	cv	cv	CV	cv		
Hispanic Female Non-English Learner	CV	cv	CV	CV	CV		
Hispanic Female Non-English Learner without Disabilities	cv	cv	cv	CV	cv		
Hispanic Male	cv	cv	cv	cv	cv		
Hispanic Male with Disabilities	cv	cv	cv	CV	cv		
Hispanic Male without Disabilities	cv	cv	CV	CV	CV		
Hispanic Male English Learner	cv	cv	cv	CV	cv		
Hispanic Male Non-English Learner	CV	cv	CV	CV	CV		
Hispanic Male English Learner without Disabilities	CV	cv	cv	CV	CV		
Hispanic Male Non-English Learner with Disabilities	CV	cv	CV	CV	CV		
Hispanic Male Non-English Learner without Disabilities	cv	cv	cv	cv	cv		
Caucasian	cv	cv	cv	cv	cv		
Caucasian Students with Disabilities	cv	cv	cv	cv	cv		
Caucasian Students without Disabilities	cv	cv	cv	cv	cv		
Caucasian Non-English Learner	cv	cv	cv	cv	cv		
Caucasian Non-English Learner with Disabilities	cv	cv	cv	cv	cv		



			2019-20	020	
Caucasian Non-English Learner without Disabilities	cv	c٧	cv	cv	cv
Caucasian Female	cv	cv	cv	cv	CV
Caucasian Female with Disabilities	cv	cv	cv	cv	cv
Caucasian Female without Disabilities	cv	cv	cv	cv	cv
Caucasian Female Non-English Learner	cv	cv	cv	cv	CV
Caucasian Female Non-English Learner with Disabilities	cv	cv	cv	cv	cv
Caucasian Female Non-English Learner without Disabilities	cv	cv	cv	cv	cv
Caucasian Male	cv	cv	cv	cv	cv
Caucasian Male with Disabilities	CV	cv	cv	cv	CV
Caucasian Male without Disabilities	cv	cv	cv	cv	cv
Caucasian Male Non-English Learner	cv	cv	cv	cv	cv
Caucasian Male Non-English Learner with Disabilities	cv	cv	cv	cv	cv
Caucasian Male Non-English Learner without Disabilities	CV	cv	cv	cv	CV



MODULE: Crosstab - ACT Aspire

	2019-2020					
	% Tested	% In Need of Support	% Close	% Ready	% Exceeds	
Grade 4 Science						
All	cv	cv	cv	cv	cv	
Students with Disabilities	cv	cv	CV	CV	cv	
Students without Disabilities	cv	cv	cv	cv	cv	
English Learner	cv	cv	CV	CV	cv	
Non-English Learner	cv	cv	cv	cv	cv	
English Learner Students without Disabilities	cv	cv	cv	CV	CV	
Non-English Learner Students with Disabilities	cv	cv	cv	cv	cv	
Non-English Learner Students without Disabilities	cv	cv	cv	cv	cv	
Female	CV	cv	cv	cv	CV	
Female Students with Disabilities	CV	CV	CV	CV	CV	
Female Students without Disabilities	cv	cv	CV	cv	CV	
Female Non-English Learner	CV	CV	CV	CV	CV	
Female Non-English Learner with Disabilities	CV	CV	CV	CV	CV	
Female Non-English Learner without Disabilities Male	CV	CV	CV	CV	CV	
Male Students with Disabilities	CV	CV	CV	CV	CV	
Male Students with Disabilities Male Students without Disabilities	CV	CV	CV	CV	CV	
Male English Learner	CV	CV	CV	CV	CV	
Male Non-English Learner	CV	CV	CV	CV	CV	
Male English Learner without Disabilities	CV	CV	CV	CV	CV	
Male Non-English Learner with Disabilities	cv	CV	CV	CV	CV	
Male Non-English Learner with Disabilities	cv	cv	CV	CV	cv	
African-American	cv	cv	cv	cv	cv	
African-American Students without Disabilities	cv	cv	cv	cv	cv	
African-American Non-English Learner	cv	cv	cv	cv	cv	
African-American Non-English Learner without Disabilities	cv	cv	cv	cv	cv	
African-American Female	cv	cv	cv	cv	cv	
African-American Female without Disabilities	CV	cv	cv	cv	cv	
African-American Female Non-English Learner	cv	cv	CV	CV	cv	
African-American Female Non-English Learner without Disabilities	cv	cv	cv	cv	cv	
Hispanic	cv	cv	cv	cv	cv	
Hispanic Students with Disabilities	cv	cv	cv	cv	cv	
Hispanic Students without Disabilities	CV	cv	cv	cv	cv	
Hispanic English Learner	cv	cv	cv	CV	cv	
Hispanic Non-English Learner	CV	cv	cv	cv	cv	
Hispanic English Learner without Disabilities	cv	cv	CV	CV	cv	
Hispanic Non-English Learner with Disabilities	cv	cv	cv	cv	cv	
Hispanic Non-English Learner without Disabilities	cv	cv	cv	cv	cv	
Hispanic Female	cv	cv	cv	cv	cv	
Hispanic Female without Disabilities	cv	CV	CV	CV	CV	
Hispanic Female Non-English Learner	CV	CV	CV	CV	CV	
Hispanic Female Non-English Learner without Disabilities	CV	CV	CV	CV	CV	
Hispanic Male	CV	CV	CV	CV	CV	
Hispanic Male with Disabilities	CV	CV	CV	CV	CV	
Hispanic Male Without Disabilities	CV	CV	CV	CV	CV	
Hispanic Male English Learner	cv	CV	CV	CV	CV	
Hispanic Male Finalish Learner	CV	CV	CV	CV	CV	
Hispanic Male Non-English Learner without Disabilities	CV	CV	CV	CV	CV	
Hispanic Male Non-English Learner with Disabilities Hispanic Male Non-English Learner without Disabilities	CV	CV	CV	CV	CV	
Hispanic Male Non-English Learner Without Disabilities Caucasian	CV	CV	CV	CV	CV	
Caucasian Students with Disabilities	CV	CV	CV	CV	CV	
Caucasian Students with Disabilities Caucasian Students without Disabilities	CV	CV	CV	CV	CV	
Caucasian Non-English Learner	CV	CV	CV	CV	CV	
Caucasian Non-English Learner with Disabilities	CV	CV	cv	CV	cv	
— — — — — — — — — — — — — — — — — — —	40	••	••		••	



	2019-2020					
Caucasian Non-English Learner without Disabilities	cv	cv	cv	cv	cv	
Caucasian Female	cv	cv	cv	cv	cv	
Caucasian Female with Disabilities	cv	cv	cv	cv	cv	
Caucasian Female without Disabilities	cv	cv	cv	cv	cv	
Caucasian Female Non-English Learner	cv	cv	cv	cv	cv	
Caucasian Female Non-English Learner with Disabilities	cv	cv	cv	cv	cv	
Caucasian Female Non-English Learner without Disabilities	cv	cv	cv	cv	cv	
Caucasian Male	cv	cv	cv	cv	cv	
Caucasian Male with Disabilities	cv	cv	cv	cv	cv	
Caucasian Male without Disabilities	cv	cv	cv	cv	cv	
Caucasian Male Non-English Learner	cv	cv	cv	cv	cv	
Caucasian Male Non-English Learner with Disabilities	cv	cv	cv	cv	cv	
Caucasian Male Non-English Learner without Disabilities	cv	cv	CV	cv	CV	



MODULE: Crosstab - ACT Aspire

	2019-2020				
	% Tested	% In Need of Support	% Close	% Ready	% Exceeds
Grade 5 English Language Arts (ELA)					
All	cv	cv	cv	cv	cv
Students with Disabilities	cv	CV	cv	cv	CV
Students without Disabilities	cv	cv	cv	cv	CV
English Learner	CV	CV	CV	cv	CV
Non-English Learner	CV	CV	CV	CV	CV
English Learner Students without Disabilities	CV	CV	CV	CV	CV
Non-English Learner Students with Disabilities	CV	CV	CV	CV	CV
Non-English Learner Students without Disabilities	CV	CV	CV	CV	CV
Female Female Students with Disabilities	CV	CV	CV	CV	CV
Female Students with Disabilities Female Students without Disabilities	CV	CV	CV	CV	CV
Female Non-English Learner	CV	CV	CV	CV	CV
Female Non-English Learner with Disabilities	CV	CV	CV	CV	CV
Female Non-English Learner with Disabilities	CV	CV	CV	CV	CV
Male	CV	cv	CV	CV	CV
Male Students with Disabilities	cv	cv	cv	cv	CV
Male Students without Disabilities	CV	cv	cv	cv	CV
Male English Learner	cv	cv	cv	cv	cv
Male Non-English Learner	cv	cv	cv	cv	cv
Male English Learner without Disabilities	cv	CV	CV	CV	CV
Male Non-English Learner with Disabilities	CV	cv	cv	CV	CV
Male Non-English Learner without Disabilities	CV	cv	cv	cv	CV
African-American	cv	cv	cv	CV	cv
African-American Students without Disabilities	CV	cv	cv	cv	cv
African-American Non-English Learner	CV	cv	cv	cv	cv
African-American Non-English Learner without Disabilities	cv	cv	cv	cv	CV
African-American Female	cv	cv	cv	cv	CV
African-American Female without Disabilities	cv	cv	cv	cv	cv
African-American Female Non-English Learner	CV	CV	CV	cv	CV
African-American Female Non-English Learner without Disabilities	cv	cv	cv	cv	CV
Hispanic	cv	cv	cv	cv	CV
Hispanic Students with Disabilities	cv	cv	cv	cv	cv
Hispanic Students without Disabilities	CV	cv	cv	cv	CV
Hispanic English Learner	cv	cv	cv	cv	cv
Hispanic Non-English Learner	CV	cv	cv	cv	CV
Hispanic English Learner without Disabilities	CV	CV	CV	CV	CV
Hispanic Non-English Learner with Disabilities	CV	CV	CV	CV	CV
Hispanic Non-English Learner without Disabilities	cv	CV	CV	CV	CV
Hispanic Female	CV	CV	CV	CV	CV
Hispanic Female without Disabilities	CV	CV	CV	CV	CV
Hispanic Female Non-English Learner Hispanic Female Non-English Learner without Disabilities	CV	CV	CV	CV	CV
Hispanic Male	CV	CV	CV	CV	CV
Hispanic Male with Disabilities	CV	CV	CV	CV	CV
Hispanic Male with Disabilities Hispanic Male without Disabilities	CV	CV	CV	CV	CV
Hispanic Male English Learner	CV	CV	CV	CV	CV
Hispanic Male Non-English Learner	CV	CV	CV	CV	CV
Hispanic Male English Learner without Disabilities	CV	CV	CV	CV	CV
Hispanic Male Non-English Learner with Disabilities	cv	cv	CV	CV	CV
Hispanic Male Non-English Learner without Disabilities	cv	cv	cv	CV	CV
Caucasian	cv	cv	cv	cv	cv
Caucasian Students with Disabilities	cv	cv	cv	cv	CV
Caucasian Students With Disabilities	cv	cv	cv	cv	cv
Caucasian Non-English Learner	cv	cv	cv	cv	cv
Caucasian Non-English Learner with Disabilities	cv	cv	cv	cv	cv



	2019-2020					
Caucasian Non-English Learner without Disabilities	cv	cv	cv	cv	cv	
Caucasian Female	cv	cv	cv	cv	cv	
Caucasian Female with Disabilities	cv	cv	cv	cv	cv	
Caucasian Female without Disabilities	cv	cv	cv	cv	cv	
Caucasian Female Non-English Learner	cv	cv	cv	cv	cv	
Caucasian Female Non-English Learner with Disabilities	cv	cv	cv	cv	cv	
Caucasian Female Non-English Learner without Disabilities	cv	cv	cv	cv	cv	
Caucasian Male	cv	cv	cv	cv	cv	
Caucasian Male with Disabilities	cv	cv	cv	cv	cv	
Caucasian Male without Disabilities	cv	cv	cv	cv	cv	
Caucasian Male Non-English Learner	cv	cv	cv	cv	cv	
Caucasian Male Non-English Learner with Disabilities	cv	cv	cv	cv	cv	
Caucasian Male Non-English Learner without Disabilities	cv	cv	cv	cv	cv	



MODULE: Crosstab - ACT Aspire

			2019-2020		
	% Tested	% In Need of Support	% Close	% Ready	% Exceeds
Grade 5 Mathematics					
All	cv	cv	CV	CV	cv
Students with Disabilities	CV	cv	CV	CV	cv
Students without Disabilities	cv	cv	cv	cv	cv
English Learner	cv	cv	cv	cv	cv
Non-English Learner	cv	cv	cv	cv	cv
English Learner Students without Disabilities	cv	cv	CV	CV	CV
Non-English Learner Students with Disabilities	cv	cv	cv	cv	cv
Non-English Learner Students without Disabilities	cv	cv	cv	cv	cv
Female	cv	CV	cv	cv	cv
Female Students with Disabilities	cv	cv	CV	CV	cv
Female Students without Disabilities	cv	cv	cv	cv	cv
Female Non-English Learner	cv	cv	cv	cv	cv
Female Non-English Learner with Disabilities	cv	cv	cv	cv	cv
Female Non-English Learner without Disabilities	cv	cv	cv	cv	cv
Male	cv	cv	cv	CV	cv
Male Students with Disabilities	cv	cv	cv	cv	CV
Male Students without Disabilities	cv	cv	cv	cv	CV
Male English Learner	cv	cv	cv	cv	CV
Male Non-English Learner	cv	cv	cv	cv	CV
Male English Learner without Disabilities	cv	cv	cv	cv	CV
Male Non-English Learner with Disabilities	cv	cv	cv	cv	CV
Male Non-English Learner without Disabilities	cv	cv	cv	cv	CV
African-American	cv	cv	cv	cv	cv
African-American Students without Disabilities	cv	cv	cv	cv	cv
African-American Non-English Learner	cv	CV	cv	CV	CV
African-American Non-English Learner without Disabilities	cv	cv	cv	cv	CV
African-American Female	cv	cv	cv	cv	CV
African-American Female without Disabilities	cv	cv	cv	cv	CV
African-American Female Non-English Learner	CV	CV	cv	cv	CV
African-American Female Non-English Learner without Disabilities	cv	cv	cv	CV	CV
Hispanic	cv	cv	cv	cv	cv
Hispanic Students with Disabilities	cv	cv	cv	cv	cv
Hispanic Students without Disabilities	CV	CV	cv	CV	CV
Hispanic English Learner	cv	cv	cv	CV	CV
Hispanic Non-English Learner	cv	cv	cv	cv	cv
Hispanic English Learner without Disabilities	cv	cv	cv	cv	CV
Hispanic Non-English Learner with Disabilities	cv	cv	cv	CV	CV
Hispanic Non-English Learner without Disabilities	cv	cv	cv	cv	cv
Hispanic Female	cv	cv	cv	cv	cv
Hispanic Female without Disabilities	cv	cv	cv	cv	CV
Hispanic Female Non-English Learner	cv	cv	cv	cv	CV
Hispanic Female Non-English Learner without Disabilities	cv	cv	cv	cv	cv
Hispanic Male	cv	cv	cv	cv	cv
Hispanic Male with Disabilities	cv	cv	cv	cv	CV
Hispanic Male without Disabilities	cv	cv	cv	CV	cv
Hispanic Male English Learner	cv	cv	cv	cv	cv
Hispanic Male Non-English Learner	cv	cv	cv	CV	cv
Hispanic Male English Learner without Disabilities	cv	cv	cv	cv	cv
Hispanic Male Non-English Learner with Disabilities	cv	cv	cv	CV	cv
Hispanic Male Non-English Learner without Disabilities	cv	cv	cv	cv	cv
Caucasian	cv	CV	CV	CV	CV
Caucasian Students with Disabilities	CV	CV	CV	CV	CV
Caucasian Students with Disabilities					
	cv	CV	CV	CV	CV
Caucasian Students with Disabilities Caucasian Non-English Learner	CV CV	CV	cv	cv	CV



	2019-2020						
Caucasian Non-English Learner without Disabilities	CV	cv	cv	cv	CV		
Caucasian Female	cv	cv	cv	cv	CV		
Caucasian Female with Disabilities	cv	cv	cv	cv	cv		
Caucasian Female without Disabilities	cv	cv	cv	cv	cv		
Caucasian Female Non-English Learner	cv	cv	cv	cv	CV		
Caucasian Female Non-English Learner with Disabilities	cv	cv	cv	cv	CV		
Caucasian Female Non-English Learner without Disabilities	cv	cv	cv	cv	cv		
Caucasian Male	cv	cv	cv	cv	cv		
Caucasian Male with Disabilities	cv	cv	cv	cv	CV		
Caucasian Male without Disabilities	cv	cv	cv	cv	cv		
Caucasian Male Non-English Learner	cv	cv	cv	cv	cv		
Caucasian Male Non-English Learner with Disabilities	cv	cv	cv	cv	cv		
Caucasian Male Non-English Learner without Disabilities	cv	cv	cv	cv	CV		



MODULE: Crosstab - ACT Aspire

			2019-2020		
	% Tested	% In Need of Support	% Close	% Ready	% Exceeds
Grade 5 Science					
All	CV	cv	cv	CV	cv
Students with Disabilities	CV	cv	cv	CV	CV
Students without Disabilities	cv	cv	cv	cv	cv
English Learner	cv	cv	cv	CV	cv
Non-English Learner	CV	cv	cv	cv	cv
English Learner Students without Disabilities	CV	CV	cv	CV	CV
Non-English Learner Students with Disabilities	cv	cv	cv	cv	cv
Non-English Learner Students without Disabilities	cv	cv	cv	cv	cv
Female	CV	cv	cv	cv	cv
Female Students with Disabilities	cv	cv	CV	CV	cv
Female Students without Disabilities	cv	cv	cv	cv	cv
Female Non-English Learner	cv	cv	cv	cv	cv
Female Non-English Learner with Disabilities	CV	cv	cv	cv	CV
Female Non-English Learner without Disabilities	cv	cv	cv	cv	cv
Male	cv	cv	cv	cv	cv
Male Students with Disabilities	cv	cv	cv	cv	CV
Male Students without Disabilities	CV	cv	cv	cv	CV
Male English Learner	cv	cv	cv	cv	CV
Male Non-English Learner	cv	cv	cv	cv	cv
Male English Learner without Disabilities	cv	cv	cv	cv	cv
Male Non-English Learner with Disabilities	CV	cv	cv	cv	CV
Male Non-English Learner without Disabilities	cv	cv	cv	cv	cv
African-American	cv	cv	cv	cv	cv
African-American Students without Disabilities	cv	cv	cv	CV	cv
African-American Non-English Learner	CV	cv	CV	CV	cv
African-American Non-English Learner without Disabilities	CV	cv	cv	cv	cv
African-American Female	cv	cv	cv	cv	cv
African-American Female without Disabilities	cv	cv	cv	cv	cv
African-American Female Non-English Learner	CV	cv	CV	CV	CV
African-American Female Non-English Learner without Disabilities	cv	cv	cv	cv	cv
Hispanic	cv	cv	cv	cv	cv
Hispanic Students with Disabilities	cv	cv	cv	CV	cv
Hispanic Students without Disabilities	cv	cv	cv	cv	cv
Hispanic English Learner	cv	cv	CV	CV	CV
Hispanic Non-English Learner	cv	cv	cv	cv	cv
Hispanic English Learner without Disabilities	cv	cv	cv	cv	cv
Hispanic Non-English Learner with Disabilities	cv	cv	CV	cv	CV
Hispanic Non-English Learner without Disabilities	CV	cv	CV	CV	CV
Hispanic Female	cv	CV	CV	CV	CV
Hispanic Female without Disabilities	cv	CV	CV	CV	CV
Hispanic Female Non-English Learner	CV	CV	CV	CV	CV
Hispanic Female Non-English Learner without Disabilities	cv	CV	CV	CV	CV
Hispanic Male	cv	CV	CV	CV	CV
Hispanic Male with Disabilities	cv	CV	CV	CV	CV
Hispanic Male without Disabilities	cv	CV	CV	CV	CV
Hispanic Male English Learner	cv	CV	CV	CV	CV
Hispanic Male Non-English Learner	cv	CV	CV	CV	CV
Hispanic Male English Learner without Disabilities	CV	CV	CV	CV	CV
Hispanic Male Non-English Learner with Disabilities	cv	CV	CV	CV	CV
Hispanic Male Non-English Learner without Disabilities	cv	CV	CV	CV	CV
Caucasian	cv	CV	CV	CV	CV
Caucasian Students with Disabilities	CV	CV	CV	CV	CV
Caucasian Students without Disabilities	CV	CV	CV	CV	CV
Caucasian Non-English Learner	cv	CV	CV	CV	CV
Caucasian Non-English Learner with Disabilities	cv	cv	cv	cv	cv



	2019-2020						
Caucasian Non-English Learner without Disabilities	CV	cv	cv	cv	cv		
Caucasian Female	cv	cv	cv	CV	CV		
Caucasian Female with Disabilities	cv	cv	cv	cv	cv		
Caucasian Female without Disabilities	cv	cv	cv	cv	cv		
Caucasian Female Non-English Learner	cv	cv	cv	CV	CV		
Caucasian Female Non-English Learner with Disabilities	cv	cv	cv	CV	CV		
Caucasian Female Non-English Learner without Disabilities	cv	cv	cv	cv	cv		
Caucasian Male	cv	cv	cv	cv	cv		
Caucasian Male with Disabilities	cv	cv	cv	CV	CV		
Caucasian Male without Disabilities	cv	cv	cv	cv	CV		
Caucasian Male Non-English Learner	cv	cv	cv	cv	cv		
Caucasian Male Non-English Learner with Disabilities	cv	cv	cv	cv	cv		
Caucasian Male Non-English Learner without Disabilities	cv	cv	cv	CV	CV		



MODULE: Crosstab - ACT Aspire

	2019-2020				
	% Tested	% In Need of Support	% Close	% Ready	% Exceeds
Grade 6 English Language Arts (ELA)					
All	cv	cv	cv	cv	cv
Students with Disabilities	CV	cv	cv	CV	cv
Students without Disabilities	cv	cv	cv	CV	cv
English Learner	cv	cv	cv	CV	cv
Non-English Learner	CV	CV	CV	CV	CV
English Learner Students without Disabilities	CV	cv	CV	CV	CV
Non-English Learner Students with Disabilities	CV	CV	CV	CV	cv
Non-English Learner Students without Disabilities	CV	CV	CV	CV	CV
Female	CV	CV	CV	CV	cv
Female Students with Disabilities	CV	CV	CV	CV	CV
Female Students without Disabilities Female Non-English Learner	cv	cv	CV	CV	CV
	CV	CV	CV	CV	CV
Female Non-English Learner with Disabilities Female Non-English Learner without Disabilities	CV	CV	CV	CV	CV
Male	CV	CV	CV	CV	CV
Male Students with Disabilities	CV	CV	CV	CV	cv
Male Students with Disabilities Male Students without Disabilities	CV	CV	CV	CV	cv
Male English Learner	CV	CV	CV	CV	cv
Male Non-English Learner	cv	cv	cv	cv	cv
Male English Learner without Disabilities	cv	cv	cv	cv	cv
Male Non-English Learner with Disabilities	cv	cv	cv	cv	cv
Male Non-English Learner without Disabilities	cv	cv	cv	cv	cv
African-American	cv	cv	cv	cv	cv
African-American Students without Disabilities	cv	cv	CV	cv	cv
African-American Non-English Learner	cv	cv	cv	CV	CV
African-American Non-English Learner without Disabilities	cv	cv	cv	cv	CV
African-American Female	cv	cv	CV	CV	cv
African-American Female without Disabilities	cv	CV	CV	CV	cv
African-American Female Non-English Learner	cv	cv	CV	CV	cv
African-American Female Non-English Learner without Disabilities	CV	CV	CV	CV	CV
Hispanic	cv	cv	CV	cv	CV
Hispanic Students with Disabilities	cv	CV	CV	CV	CV
Hispanic Students without Disabilities	CV	cv	cv	CV	CV
Hispanic English Learner	cv	cv	cv	CV	cv
Hispanic Non-English Learner	cv	cv	cv	cv	cv
Hispanic English Learner without Disabilities	cv	cv	cv	CV	cv
Hispanic Non-English Learner with Disabilities	CV	cv	cv	CV	cv
Hispanic Non-English Learner without Disabilities	CV	CV	CV	CV	CV
Hispanic Female	CV	CV	CV	CV	CV
Hispanic Female without Disabilities	CV	CV	CV	CV	CV
Hispanic Female Non-English Learner	CV	CV	CV	CV	CV
Hispanic Female Non-English Learner without Disabilities	CV	CV	CV	CV	cv
Hispanic Male	CV	CV	CV	CV	CV
Hispanic Male with Disabilities Hispanic Male without Disabilities	CV	CV	CV	CV	CV
Hispanic Male English Learner	CV	CV	CV	CV	CV
	CV	CV	CV	CV	CV
Hispanic Male Non-English Learner Hispanic Male English Learner without Disabilities	CV	CV	CV	CV	CV
Hispanic Male Non-English Learner with Disabilities	CV	CV	CV	CV	CV
Hispanic Male Non-English Learner without Disabilities	CV	CV	CV	CV	CV
Caucasian	CV	CV	CV	CV	CV
Caucasian Students with Disabilities	CV	CV	CV	CV	CV
Caucasian Students with Disabilities Caucasian Students without Disabilities	CV	CV	CV	CV	CV
Caucasian Non-English Learner	cv	CV	CV	CV	cv
Caucasian Non-English Learner with Disabilities	CV	CV	CV	CV	cv



	2019-2020				
Caucasian Non-English Learner without Disabilities	cv	cv	CV	cv	cv
Caucasian Female	CV	cv	CV	CV	cv
Caucasian Female with Disabilities	cv	cv	cv	cv	cv
Caucasian Female without Disabilities	cv	cv	cv	CV	cv
Caucasian Female Non-English Learner	CV	cv	cv	CV	cv
Caucasian Female Non-English Learner with Disabilities	CV	cv	CV	CV	cv
Caucasian Female Non-English Learner without Disabilities	cv	cv	cv	cv	cv
Caucasian Male	cv	cv	cv	CV	cv
Caucasian Male with Disabilities	CV	cv	cv	CV	cv
Caucasian Male without Disabilities	cv	cv	CV	CV	CV
Caucasian Male Non-English Learner	cv	cv	cv	cv	cv
Caucasian Male Non-English Learner with Disabilities	cv	cv	cv	cv	cv
Caucasian Male Non-English Learner without Disabilities	CV	CV	CV	CV	CV



MODULE: Crosstab - ACT Aspire

			2019-2020		
	% Tested	% In Need of Support	% Close	% Ready	% Exceeds
Grade 6 Mathematics					
All	CV	cv	cv	cv	cv
Students with Disabilities	cv	cv	cv	cv	CV
Students without Disabilities	cv	cv	cv	cv	cv
English Learner	cv	cv	cv	cv	cv
Non-English Learner	CV	CV	CV	CV	CV
English Learner Students without Disabilities	CV	CV	CV	CV	CV
Non-English Learner Students with Disabilities	CV	CV	CV	CV	CV
Non-English Learner Students without Disabilities	CV	CV	CV	CV	CV
Female	CV	CV	CV	CV	CV
Female Students with Disabilities	CV	CV	CV	CV	CV
Female Students without Disabilities Female Non-English Learner	cv	CV	CV CV	CV	CV
	CV	CV	CV	CV	CV
Female Non-English Learner with Disabilities Female Non-English Learner without Disabilities	CV	CV	CV	CV	CV
Male	CV	CV	CV	CV	CV
Male Students with Disabilities	CV	CV	CV	CV	CV
Male Students with Disabilities Male Students without Disabilities	cv	CV	CV	CV	CV
Male English Learner	CV	cv	cv	cv	cv
Male Non-English Learner	cv	cv	cv	cv	cv
Male English Learner without Disabilities	cv	cv	cv	cv	cv
Male Non-English Learner with Disabilities	cv	cv	cv	cv	cv
Male Non-English Learner without Disabilities	cv	cv	cv	cv	cv
African-American	cv	cv	cv	cv	cv
African-American Students without Disabilities	cv	cv	cv	CV	cv
African-American Non-English Learner	cv	cv	cv	cv	cv
African-American Non-English Learner without Disabilities	cv	cv	cv	cv	cv
African-American Female	cv	cv	cv	cv	cv
African-American Female without Disabilities	cv	cv	cv	cv	cv
African-American Female Non-English Learner	cv	cv	cv	CV	CV
African-American Female Non-English Learner without Disabilities	CV	cv	cv	cv	cv
Hispanic	cv	cv	cv	CV	cv
Hispanic Students with Disabilities	cv	cv	cv	cv	cv
Hispanic Students without Disabilities	cv	CV	cv	CV	cv
Hispanic English Learner	cv	cv	cv	cv	cv
Hispanic Non-English Learner	cv	cv	cv	cv	cv
Hispanic English Learner without Disabilities	cv	cv	cv	cv	cv
Hispanic Non-English Learner with Disabilities	cv	cv	cv	cv	CV
Hispanic Non-English Learner without Disabilities	CV	cv	cv	cv	CV
Hispanic Female	CV	CV	CV	cv	CV
Hispanic Female without Disabilities	cv	CV	CV	CV	CV
Hispanic Female Non-English Learner	CV	CV	CV	CV	CV
Hispanic Female Non-English Learner without Disabilities	CV	CV	CV	CV	CV
Hispanic Male	CV	CV	CV	CV	CV
Hispanic Male with Disabilities Hispanic Male without Disabilities	cv	CV	CV	CV	CV
Hispanic Male English Learner	CV	CV	CV	CV	CV
Hispanic Male Non-English Learner Hispanic Male Non-English Learner	CV	CV	CV	CV	CV
Hispanic Male English Learner without Disabilities	CV	CV	CV	CV	CV
Hispanic Male Non-English Learner with Disabilities Hispanic Male Non-English Learner with Disabilities	CV	CV	CV	CV	CV
Hispanic Male Non-English Learner with Disabilities Hispanic Male Non-English Learner without Disabilities	CV	CV	CV	CV	CV
Caucasian	CV	CV	CV	CV	CV
Caucasian Students with Disabilities	CV	CV	CV	CV	CV
Caucasian Students with Disabilities Caucasian Students without Disabilities	CV	CV	CV	CV	CV
Caucasian Non-English Learner	CV	cv	cv	CV	CV
Caucasian Non-English Learner with Disabilities	CV	cv	cv	CV	cv
— — — — — — — — — — — — — — — — — — —		••	••		••



			2019-20	020	
Caucasian Non-English Learner without Disabilities	cv	cv	cv	cv	cv
Caucasian Female	cv	cv	cv	cv	CV
Caucasian Female with Disabilities	cv	cv	cv	cv	cv
Caucasian Female without Disabilities	cv	cv	cv	cv	cv
Caucasian Female Non-English Learner	cv	cv	cv	cv	CV
Caucasian Female Non-English Learner with Disabilities	cv	cv	cv	cv	CV
Caucasian Female Non-English Learner without Disabilities	cv	cv	cv	cv	cv
Caucasian Male	cv	cv	cv	cv	cv
Caucasian Male with Disabilities	CV	cv	cv	cv	CV
Caucasian Male without Disabilities	cv	cv	cv	cv	cv
Caucasian Male Non-English Learner	cv	cv	cv	cv	cv
Caucasian Male Non-English Learner with Disabilities	cv	cv	cv	cv	cv
Caucasian Male Non-English Learner without Disabilities	CV	cv	cv	cv	CV



MODULE: Crosstab - ACT Aspire

			2019-2020		
	% Tested	% In Need of Support	% Close	% Ready	% Exceeds
Grade 6 Science					
All	cv	cv	cv	CV	cv
Students with Disabilities	cv	CV	cv	CV	cv
Students without Disabilities	cv	cv	cv	cv	cv
English Learner	cv	cv	cv	cv	cv
Non-English Learner	cv	cv	cv	cv	cv
English Learner Students without Disabilities	CV	cv	cv	CV	CV
Non-English Learner Students with Disabilities	cv	cv	cv	cv	cv
Non-English Learner Students without Disabilities	cv	cv	cv	cv	cv
Female	CV	CV	CV	CV	CV
Female Students with Disabilities	CV	CV	CV	CV	CV
Female Students without Disabilities	cv	cv	CV	cv	CV
Female Non-English Learner	CV	CV	CV	CV	CV
Female Non-English Learner with Disabilities	CV	CV	CV	CV	CV
Female Non-English Learner without Disabilities Male	CV	CV	CV	CV	CV
Male Students with Disabilities	CV	CV	CV	CV	CV
Male Students with Disabilities Male Students without Disabilities	CV	CV	CV	CV	CV
Male English Learner	CV	CV	CV	CV	CV
Male Non-English Learner	CV	CV	CV	CV	CV
Male English Learner without Disabilities	CV	CV	CV	CV	CV
Male Non-English Learner with Disabilities	CV	CV	CV	CV	CV
Male Non-English Learner without Disabilities	cv	cv	CV	CV	CV
African-American	cv	cv	cv	cv	cv
African-American Students without Disabilities	cv	cv	cv	cv	cv
African-American Non-English Learner	cv	cv	cv	cv	cv
African-American Non-English Learner without Disabilities	cv	cv	cv	CV	CV
African-American Female	cv	cv	cv	cv	cv
African-American Female without Disabilities	cv	cv	cv	cv	cv
African-American Female Non-English Learner	CV	cv	cv	CV	cv
African-American Female Non-English Learner without Disabilities	cv	cv	cv	cv	cv
Hispanic	cv	cv	cv	cv	cv
Hispanic Students with Disabilities	cv	cv	cv	CV	cv
Hispanic Students without Disabilities	CV	CV	CV	CV	cv
Hispanic English Learner	cv	cv	cv	cv	cv
Hispanic Non-English Learner	cv	cv	cv	cv	cv
Hispanic English Learner without Disabilities	CV	CV	cv	cv	cv
Hispanic Non-English Learner with Disabilities	cv	CV	cv	CV	cv
Hispanic Non-English Learner without Disabilities	cv	cv	cv	cv	CV
Hispanic Female	cv	cv	cv	cv	cv
Hispanic Female without Disabilities	cv	cv	cv	cv	cv
Hispanic Female Non-English Learner	CV	CV	CV	CV	CV
Hispanic Female Non-English Learner without Disabilities	cv	cv	CV	cv	CV
Hispanic Male	CV	CV	CV	CV	CV
Hispanic Male with Disabilities	CV	CV	CV	CV	CV
Hispanic Male English Lagren	CV	CV	CV	CV	CV
Hispanic Male English Learner	CV	CV	CV	CV	CV
Hispanic Male Finalish Learner Hispanic Male Finalish Learner without Disabilities	CV	CV	CV	CV	CV
Hispanic Male Reglish Learner without Disabilities	CV	CV	CV	CV	CV
Hispanic Male Non-English Learner with Disabilities Hispanic Male Non-English Learner without Disabilities	CV	CV	CV	CV	CV
Caucasian	CV	CV	CV	CV	CV
Caucasian Students with Disabilities	CV	CV	CV	CV	CV
Caucasian Students with Disabilities Caucasian Students without Disabilities	CV	CV	CV	CV	CV
Caucasian Non-English Learner	cv	cv	cv	cv	CV
Caucasian Non-English Learner with Disabilities	cv	cv	cv	cv	cv
				- •	-•



			2019-20	20	
Caucasian Non-English Learner without Disabilities	CV	cv	cv	cv	cv
Caucasian Female	cv	cv	cv	CV	CV
Caucasian Female with Disabilities	cv	cv	cv	cv	cv
Caucasian Female without Disabilities	cv	cv	cv	cv	cv
Caucasian Female Non-English Learner	cv	cv	cv	CV	CV
Caucasian Female Non-English Learner with Disabilities	cv	cv	cv	cv	CV
Caucasian Female Non-English Learner without Disabilities	cv	cv	cv	cv	cv
Caucasian Male	cv	cv	cv	cv	cv
Caucasian Male with Disabilities	cv	cv	cv	CV	CV
Caucasian Male without Disabilities	cv	cv	cv	CV	CV
Caucasian Male Non-English Learner	cv	cv	cv	cv	cv
Caucasian Male Non-English Learner with Disabilities	cv	cv	cv	CV	cv
Caucasian Male Non-English Learner without Disabilities	cv	cv	cv	CV	CV



MODULE: Crosstab - ACT Aspire

	2019-2020					
	% Tested	% In Need of Support	% Close	% Ready	% Exceeds	
All Grades English Language Arts (ELA)						
All	cv	cv	cv	CV	cv	
Students with Disabilities	cv	cv	CV	CV	CV	
Students without Disabilities	cv	cv	cv	cv	cv	
English Learner	cv	cv	cv	cv	cv	
Non-English Learner	cv	cv	CV	CV	CV	
English Learner Students without Disabilities	cv	CV	CV	CV	CV	
Non-English Learner Students with Disabilities	cv	cv	cv	cv	cv	
Non-English Learner Students without Disabilities	cv	cv	cv	cv	cv	
Female	cv	CV	cv	CV	cv	
Female Students with Disabilities	cv	CV	CV	CV	CV	
Female Students without Disabilities	cv	cv	cv	CV	CV	
Female Non-English Learner	cv	cv	CV	cv	CV	
Female Non-English Learner with Disabilities	cv	cv	CV	CV	CV	
Female Non-English Learner without Disabilities	cv	cv	CV	CV	CV	
Male	cv	cv	cv	cv	CV	
Male Students with Disabilities	cv	cv	CV	cv	cv	
Male Students without Disabilities	CV	CV	cv	CV	cv	
Male English Learner	CV	cv	cv	cv	CV	
Male Non-English Learner	cv	cv	CV	cv	cv	
Male English Learner without Disabilities	cv	cv	cv	CV	cv	
Male Non-English Learner with Disabilities	cv	cv	CV	cv	CV	
Male Non-English Learner without Disabilities	CV	cv	cv	cv	CV	
African-American	cv	cv	cv	cv	cv	
African-American Students without Disabilities	cv	cv	CV	cv	CV	
African-American Non-English Learner	cv	cv	CV	CV	CV	
African-American Non-English Learner without Disabilities	cv	cv	cv	cv	CV	
African-American Female	cv	cv	cv	cv	cv	
African-American Female without Disabilities	cv	cv	CV	cv	cv	
African-American Female Non-English Learner	cv	cv	CV	CV	CV	
African-American Female Non-English Learner without Disabilities	cv	cv	cv	cv	cv	
Hispanic	cv	cv	cv	cv	cv	
Hispanic Students with Disabilities	cv	cv	CV	cv	cv	
Hispanic Students without Disabilities	cv	cv	CV	CV	CV	
Hispanic English Learner	cv	cv	cv	cv	cv	
Hispanic Non-English Learner	cv	cv	cv	cv	cv	
Hispanic English Learner without Disabilities	cv	cv	CV	cv	cv	
Hispanic Non-English Learner with Disabilities	cv	cv	CV	CV	CV	
Hispanic Non-English Learner without Disabilities	cv	cv	cv	cv	cv	
Hispanic Female	cv	cv	cv	cv	cv	
Hispanic Female without Disabilities	cv	cv	CV	cv	CV	
Hispanic Female Non-English Learner	cv	cv	cv	cv	CV	
Hispanic Female Non-English Learner without Disabilities	cv	cv	cv	cv	cv	
Hispanic Male	cv	cv	cv	cv	cv	
Hispanic Male with Disabilities	cv	cv	cv	cv	cv	
Hispanic Male without Disabilities	cv	cv	cv	cv	cv	
Hispanic Male English Learner	cv	cv	cv	cv	cv	
Hispanic Male Non-English Learner	cv	cv	cv	cv	cv	
Hispanic Male English Learner without Disabilities	cv	cv	cv	cv	CV	
Hispanic Male Non-English Learner with Disabilities	cv	cv	cv	cv	cv	
Hispanic Male Non-English Learner without Disabilities	cv	cv	cv	CV	cv	
Caucasian	cv	cv	cv	cv	cv	
Caucasian Students with Disabilities	cv	cv	cv	cv	cv	
Caucasian Students without Disabilities	CV	cv	cv	cv	cv	
Caucasian Students Without Disabilities						
Caucasian Non-English Learner	cv	cv	cv	cv	cv	



	2019-2020						
Caucasian Non-English Learner without Disabilities	cv	cv	cv	cv	cv		
Caucasian Female	cv	cv	cv	cv	cv		
Caucasian Female with Disabilities	cv	cv	cv	cv	cv		
Caucasian Female without Disabilities	cv	cv	cv	cv	cv		
Caucasian Female Non-English Learner	cv	cv	cv	cv	cv		
Caucasian Female Non-English Learner with Disabilities	cv	cv	cv	cv	cv		
Caucasian Female Non-English Learner without Disabilities	cv	cv	cv	cv	cv		
Caucasian Male	cv	cv	cv	cv	cv		
Caucasian Male with Disabilities	cv	cv	cv	cv	cv		
Caucasian Male without Disabilities	cv	cv	cv	cv	cv		
Caucasian Male Non-English Learner	cv	cv	cv	cv	cv		
Caucasian Male Non-English Learner with Disabilities	cv	cv	cv	cv	cv		
Caucasian Male Non-English Learner without Disabilities	cv	cv	CV	cv	cv		



MODULE: Crosstab - ACT Aspire

	2019-2020					
	% Tested	% In Need of Support	% Close	% Ready	% Exceeds	
All Grades Mathematics						
All	CV	cv	cv	CV	CV	
Students with Disabilities	cv	cv	cv	CV	cv	
Students without Disabilities	cv	cv	cv	cv	cv	
English Learner	cv	cv	cv	cv	cv	
Non-English Learner	cv	cv	cv	cv	cv	
English Learner Students without Disabilities	cv	cv	cv	cv	CV	
Non-English Learner Students with Disabilities	cv	cv	cv	cv	cv	
Non-English Learner Students without Disabilities	cv	cv	cv	cv	cv	
Female	CV	cv	cv	cv	CV	
Female Students with Disabilities	cv	CV	CV	CV	CV	
Female Students without Disabilities	CV	cv	cv	cv	cv	
Female Non-English Learner	CV	cv	cv	CV	CV	
Female Non-English Learner with Disabilities	CV	CV	CV	CV	CV	
Female Non-English Learner without Disabilities	CV	cv	cv	CV	CV	
Male	cv	CV	CV	CV	CV	
Male Students with Disabilities	CV	CV	CV	CV	CV	
Male Students without Disabilities	CV	CV	CV	CV	CV	
Male English Learner	CV	cv	cv	cv	CV	
Male Non-English Learner	CV	cv	CV	cv	cv	
Male English Learner without Disabilities	CV	cv	cv	CV	CV	
Male Non-English Learner with Disabilities	CV	CV	CV	CV	CV	
Male Non-English Learner without Disabilities	CV	CV	CV	CV	CV	
African-American	CV	cv	CV	CV	cv	
African-American Students without Disabilities	CV	CV	CV	CV	CV	
African-American Non-English Learner	CV	CV	CV	CV	CV	
African-American Non-English Learner without Disabilities	CV	CV	CV	CV	CV	
African-American Female	cv	CV	CV	CV	CV	
African-American Female without Disabilities	cv	CV	CV	CV	CV	
African-American Female Non-English Learner	CV	CV	CV	CV	CV	
African-American Female Non-English Learner without Disabilities	CV	cv	CV	CV	CV	
Hispanic	cv	CV	CV	CV	cv	
Hispanic Students with Disabilities	cv	CV	CV	CV	CV	
Hispanic Students without Disabilities	CV	CV	CV	CV	CV	
Hispanic English Learner	CV	CV	CV	CV	CV	
Hispanic Non-English Learner	CV	cv	cv	CV	cv	
Hispanic English Learner without Disabilities	CV	cv	CV	CV	CV	
Hispanic Non-English Learner with Disabilities	CV	CV	CV	CV	CV	
Hispanic Non-English Learner without Disabilities	CV	CV	CV	CV	CV	
Hispanic Female	cv	CV	CV	CV	cv	
Hispanic Female without Disabilities	CV	CV	CV	CV	CV	
Hispanic Female Non-English Learner	CV	CV	CV	CV	CV	
Hispanic Female Non-English Learner without Disabilities	CV	CV	CV	CV	CV	
Hispanic Male	CV	CV	CV	CV	CV	
Hispanic Male with Disabilities	CV	CV	CV	CV	CV	
Hispanic Male Without Disabilities	CV	CV	CV	CV	CV	
Hispanic Male English Learner	CV	CV	CV	CV	CV	
Hispanic Male Non-English Learner	CV	CV	CV	CV	CV	
Hispanic Male English Learner without Disabilities	CV	CV	CV	CV	CV	
Hispanic Male Non-English Learner with Disabilities	CV	CV	CV	CV	CV	
Hispanic Male Non-English Learner without Disabilities	CV	CV	CV	CV	CV	
Caucasian	CV	CV	CV	CV	CV	
Caucasian Students with Disabilities	CV	CV	CV	CV	CV	
Caucasian Students without Disabilities	CV	CV	CV	CV	CV	
Caucasian Non-English Learner	CV	CV	CV	CV	CV	
Caucasian Non-English Learner with Disabilities	CV	CV	CV	CV	CV	



			2019-20	20	
Caucasian Non-English Learner without Disabilities	cv	cv	cv	cv	cv
Caucasian Female	cv	cv	cv	cv	CV
Caucasian Female with Disabilities	cv	cv	cv	cv	cv
Caucasian Female without Disabilities	cv	cv	cv	cv	cv
Caucasian Female Non-English Learner	cv	cv	cv	cv	CV
Caucasian Female Non-English Learner with Disabilities	cv	cv	cv	cv	cv
Caucasian Female Non-English Learner without Disabilities	cv	cv	cv	cv	cv
Caucasian Male	cv	cv	cv	cv	cv
Caucasian Male with Disabilities	cv	cv	cv	cv	CV
Caucasian Male without Disabilities	cv	cv	cv	cv	CV
Caucasian Male Non-English Learner	cv	cv	cv	cv	cv
Caucasian Male Non-English Learner with Disabilities	cv	cv	cv	cv	cv
Caucasian Male Non-English Learner without Disabilities	cv	cv	cv	cv	CV



MODULE: Crosstab - ACT Aspire

		2019-2020						
	% Tested	% In Need of Support	% Close	% Ready	% Exceeds			
All Grades Science								
All	cv	cv	cv	cv	cv			
Students with Disabilities	CV	CV	CV	CV	CV			
Students without Disabilities	cv	cv	cv	cv	cv			
English Learner	cv	cv	cv	cv	cv			
Non-English Learner	cv	cv	CV	cv	cv			
English Learner Students without Disabilities	CV	cv	CV	CV	CV			
Non-English Learner Students with Disabilities	cv	cv	cv	cv	cv			
Non-English Learner Students without Disabilities	cv	cv	cv	cv	cv			
Female	cv	cv	cv	cv	cv			
Female Students with Disabilities	cv	CV	CV	cv	CV			
Female Students without Disabilities	cv	cv	CV	cv	cv			
Female Non-English Learner	CV	cv	CV	CV	CV			
Female Non-English Learner with Disabilities	CV	CV	CV	CV	CV			
Female Non-English Learner without Disabilities	CV	cv	CV	CV	CV			
Male	cv	cv	CV	CV	CV			
Male Students with Disabilities	CV	cv	CV	CV	CV			
Male Students without Disabilities	CV	cv	CV	CV	cv			
Male English Learner	CV	cv	CV	CV	CV			
Male Non-English Learner	CV	cv	CV	cv	cv			
Male English Learner without Disabilities	cv	cv	cv	cv	cv			
Male Non-English Learner with Disabilities	CV	cv	CV	cv	cv			
Male Non-English Learner without Disabilities	CV	cv	CV	cv	CV			
African-American	cv	cv	cv	cv	cv			
African-American Students without Disabilities	cv	cv	cv	cv	cv			
African-American Non-English Learner	CV	cv	cv	cv	cv			
African-American Non-English Learner without Disabilities	cv	cv	CV	cv	cv			
African-American Female	cv	cv	cv	cv	cv			
African-American Female without Disabilities	cv	cv	cv	cv	cv			
African-American Female Non-English Learner	cv	cv	CV	cv	CV			
African-American Female Non-English Learner without Disabilities	cv	cv	cv	cv	cv			
Hispanic	cv	cv	cv	cv	cv			
Hispanic Students with Disabilities	cv	cv	cv	cv	cv			
Hispanic Students without Disabilities	CV	cv	CV	CV	CV			
Hispanic English Learner	cv	cv	cv	cv	cv			
Hispanic Non-English Learner	cv	cv	cv	cv	cv			
Hispanic English Learner without Disabilities	CV	cv	cv	cv	cv			
Hispanic Non-English Learner with Disabilities	CV	cv	CV	CV	cv			
Hispanic Non-English Learner without Disabilities	cv	cv	cv	cv	cv			
Hispanic Female	cv	cv	cv	cv	cv			
Hispanic Female without Disabilities	cv	cv	cv	cv	cv			
Hispanic Female Non-English Learner	CV	cv	CV	CV	cv			
Hispanic Female Non-English Learner without Disabilities	cv	cv	cv	cv	cv			
Hispanic Male	cv	cv	cv	cv	cv			
Hispanic Male with Disabilities	cv	cv	CV	cv	cv			
Hispanic Male without Disabilities	cv	cv	cv	cv	cv			
Hispanic Male English Learner	cv	cv	cv	cv	cv			
Hispanic Male Non-English Learner	cv	cv	cv	cv	cv			
Hispanic Male English Learner without Disabilities	cv	cv	cv	cv	cv			
Hispanic Male Non-English Learner with Disabilities	cv	cv	cv	cv	cv			
Hispanic Male Non-English Learner without Disabilities	cv	cv	cv	CV	cv			
Caucasian	cv	cv	cv	cv	cv			
Caucasian Students with Disabilities	CV	CV	cv	cv	cv			
Caucasian Students without Disabilities	CV	CV	CV	CV	CV			
Caucasian Non-English Learner	cv	cv	CV	cv	cv			
Caucasian Non-English Learner with Disabilities	cv	cv	cv	cv	cv			



			2019-20	020	
Caucasian Non-English Learner without Disabilities	cv	cv	cv	cv	cv
Caucasian Female	cv	cv	cv	cv	CV
Caucasian Female with Disabilities	cv	cv	cv	cv	cv
Caucasian Female without Disabilities	cv	cv	cv	cv	cv
Caucasian Female Non-English Learner	cv	cv	cv	cv	CV
Caucasian Female Non-English Learner with Disabilities	cv	cv	cv	cv	CV
Caucasian Female Non-English Learner without Disabilities	cv	cv	cv	cv	cv
Caucasian Male	cv	cv	cv	cv	cv
Caucasian Male with Disabilities	CV	cv	cv	cv	CV
Caucasian Male without Disabilities	cv	cv	cv	cv	CV
Caucasian Male Non-English Learner	cv	cv	cv	cv	cv
Caucasian Male Non-English Learner with Disabilities	cv	cv	cv	cv	cv
Caucasian Male Non-English Learner without Disabilities	CV	cv	cv	cv	CV



2019-2020 LEA# 0302006

Cotter School District - 0302000

MODULE: Crosstab - Graduation Rates

A	manda	Gist	Elemen	tary	School	-	030200
---	-------	------	--------	------	--------	---	--------

Four Year Graduation Rates

Four Year Graduation Rates are not available.



2019-2020 LEA# 0302006

Cotter School District - 0302000

MODULE: Crosstab - Graduation Rates

Amand	a Gist	Ele	mentary	/ Sc	hoo	-	0	30	2	00)E
-------	--------	-----	---------	------	-----	---	---	----	---	----	----

Five Year Graduation Rates

Five Year Graduation Rates are not available.



MODULE: Crosstab - Growth

	2019-2020						
	Mean Math VAS	Mean ELA VAS	Mean Content VAS	Mean Science VAS	Mean ELP VAS	Mean Content w/ELP VAS	
Grade 3							
All	CV	cv	CV	cv	cv	CV	
Students with Disabilities	CV	cv	cv	cv	cv	cv	
Students without Disabilities	CV	cv	cv	cv	cv	cv	
English Learner	CV	cv	CV	cv	cv	cv	
Non-English Learner	CV	cv	CV	cv	cv	CV	
English Learner Students without Disabilities	CV	cv	cv	cv	cv	cv	
Non-English Learner Students with Disabilities	CV	cv	cv	cv	cv	cv	
Non-English Learner Students without Disabilities	CV	cv	CV	cv	cv	cv	
Female	CV	CV	CV	cv	CV	CV	
Female Students with Disabilities	cv	cv	cv	cv	cv	cv	
Female Students without Disabilities	cv	cv	CV	cv	cv	cv	
Female Non-English Learner	cv	cv	CV	cv	cv	cv	
Female Non-English Learner with Disabilities	CV	cv	cv	cv	cv	cv	
Female Non-English Learner without Disabilities	cv	cv	cv	cv	cv	cv	
Male	cv	cv	cv	cv	cv	cv	
Male Students with Disabilities	CV	cv	cv	cv	cv	cv	
Male Students without Disabilities	CV	CV	CV	CV	CV	CV	
Male English Learner	cv	cv	cv	cv	CV	CV	
Male Non-English Learner	cv	cv	CV	cv	CV	CV	
Male English Learner without Disabilities	cv	cv	cv	cv	cv	cv	
Male Non-English Learner with Disabilities	cv	CV	cv	cv	cv	CV	
Male Non-English Learner without Disabilities	cv	cv	cv	cv	cv	CV	
African-American	cv	cv	cv	cv	cv	CV	
African-American Students without Disabilities	cv	cv	CV	CV	CV	cv	
African-American Non-English Learner	cv	cv	cv	cv	cv	cv	
African-American Non-English Learner without Disabilities	cv	cv	cv	cv	cv	cv	
African-American Female	cv	cv	CV	CV	CV	cv	
African-American Female without Disabilities	cv	cv	CV	CV	CV	CV	
African-American Female Non-English Learner	CV	cv	CV	CV	CV	CV	
African-American Female Non-English Learner without Disabilities	CV	CV	CV	CV	CV	CV	
Hispanic	CV	CV	CV	CV	CV	CV	
Hispanic Students with Disabilities	CV	cv	CV	CV	CV	CV	
Hispanic Students with Disabilities	CV	CV	CV	CV	CV	CV	
•	CV	CV	CV	CV	CV	CV	
Hispanic English Learner	CV	CV	CV	CV	CV	CV	
Hispanic Non-English Learner	CV	CV	CV	CV	CV	CV	
Hispanic English Learner without Disabilities	CV	CV	CV	CV	CV	CV	
Hispanic Non-English Learner with Disabilities	CV	CV	CV	CV	CV	CV	
Hispanic Non-English Learner without Disabilities							
Hispanic Female	CV	CV	CV	CV	CV	CV	
Hispanic Female without Disabilities	CV	CV	CV	CV	CV	CV	
Hispanic Female Non-English Learner	CV	CV	CV	CV	CV	CV	
Hispanic Female Non-English Learner without Disabilities	CV	CV	CV	CV	CV	CV	
Hispanic Male	CV	cv	CV	CV	CV	CV	
Hispanic Male with Disabilities	CV	CV	CV	CV	CV	CV	
Hispanic Male without Disabilities	CV	cv	CV	CV	CV	CV	
Hispanic Male English Learner	CV	cv	CV	CV	CV	cv	
Hispanic Male Non-English Learner	CV	CV	CV	CV	CV	CV	
Hispanic Male English Learner without Disabilities	CV	CV	CV	CV	CV	cv	
Hispanic Male Non-English Learner with Disabilities	CV	cv	cv	cv	cv	cv	
Hispanic Male Non-English Learner without Disabilities	cv	cv	cv	cv	cv	cv	
Caucasian	cv	cv	cv	cv	CV	cv	
Caucasian Students with Disabilities	CV	cv	cv	CV	CV	cv	
Caucasian Students without Disabilities	cv	cv	cv	cv	CV	cv	
Caucasian Non-English Learner	cv	cv	cv	cv	cv	cv	



		2019-2020						
Caucasian Non-English Learner with Disabilities	cv	cv	cv	cv	cv	cv		
Caucasian Non-English Learner without Disabilities	cv	cv	cv	cv	cv	cv		
Caucasian Female	cv	cv	cv	cv	cv	cv		
Caucasian Female with Disabilities	cv	cv	cv	cv	cv	cv		
Caucasian Female without Disabilities	cv	cv	cv	cv	cv	cv		
Caucasian Female Non-English Learner	cv	cv	cv	cv	cv	cv		
Caucasian Female Non-English Learner with Disabilities	cv	cv	cv	cv	cv	cv		
Caucasian Female Non-English Learner without Disabilities	cv	cv	cv	cv	cv	cv		
Caucasian Male	cv	cv	cv	cv	cv	cv		
Caucasian Male with Disabilities	cv	cv	cv	cv	cv	cv		
Caucasian Male without Disabilities	cv	cv	cv	cv	cv	cv		
Caucasian Male Non-English Learner	cv	cv	cv	cv	cv	cv		
Caucasian Male Non-English Learner with Disabilities	cv	cv	cv	cv	cv	cv		
Caucasian Male Non-English Learner without Disabilities	cv	cv	cv	cv	cv	cv		

	Mean Math VAS	Mean ELA VAS	Mean Content VAS	Mean Science VAS	Mean ELP VAS	Mean Content w/ELP VAS
Grade 4						
All	cv	cv	cv	cv	cv	cv
Students with Disabilities	cv	CV	cv	cv	cv	cv
Students without Disabilities	cv	cv	cv	cv	cv	cv
English Learner	cv	cv	cv	cv	cv	cv
Non-English Learner	cv	cv	cv	cv	cv	cv
English Learner Students without Disabilities	cv	cv	cv	cv	CV	cv
Non-English Learner Students with Disabilities	cv	cv	cv	cv	cv	cv
Non-English Learner Students without Disabilities	cv	cv	cv	cv	cv	cv
Female	cv	cv	cv	cv	cv	cv
Female Students with Disabilities	cv	cv	cv	cv	CV	cv
Female Students without Disabilities	cv	cv	cv	cv	cv	cv
Female Non-English Learner	cv	cv	cv	cv	cv	cv
Female Non-English Learner with Disabilities	cv	cv	cv	cv	cv	cv
Female Non-English Learner without Disabilities	CV	cv	cv	cv	cv	CV
Male	cv	cv	cv	cv	cv	cv
Male Students with Disabilities	cv	cv	cv	cv	cv	cv
Male Students without Disabilities	CV	CV	cv	cv	cv	CV
Male English Learner	CV	CV	cv	cv	CV	CV
Male Non-English Learner	cv	cv	cv	cv	cv	cv
Male English Learner without Disabilities	cv	cv	cv	cv	cv	cv
Male Non-English Learner with Disabilities	cv	CV	CV	cv	cv	CV
Male Non-English Learner without Disabilities	CV	CV	cv	cv	CV	CV
African-American	CV	CV	CV	CV	CV	CV
African-American Students without Disabilities	CV	CV	cv	cv	CV	CV
African-American Non-English Learner	CV	CV	CV	CV	CV	CV
African-American Non-English Learner without Disabilities	CV	cv	CV	CV	CV	CV
African-American Female	CV	CV	cv	CV	cv	CV
African-American Female without Disabilities	CV	CV	CV	CV	CV	CV
African-American Female Non-English Learner	CV	CV	CV	CV	CV	CV
African-American Female Non-English Learner without Disabilities	CV	CV	CV	CV	CV	CV
Hispanic	CV	cv	CV	CV	CV	CV
Hispanic Students with Disabilities	CV	CV	CV	CV	CV	CV
Hispanic Students without Disabilities	CV	CV	CV	CV	CV	CV
Hispanic English Learner	CV	CV	CV	CV	CV	CV
Hispanic Non-English Learner	CV	cv	CV	CV	CV	CV
Hispanic English Learner without Disabilities	CV	CV	CV	CV	CV	CV
Hispanic Non-English Learner with Disabilities	CV	CV	CV	CV	CV	CV
Hispanic Non-English Learner without Disabilities	CV	CV	CV	CV	CV	CV
Hispanic Female	CV	CV	CV	CV	CV	CV
Hispanic Female without Disabilities	CV	CV	CV	CV	CV	CV
		CV	CV	CV		CV
Hispanic Female Non-English Learner Hispanic Female Non-English Learner without Disabilities	CV	cv	cv	cv	CV	cv



		2019-2020					
Hispanic Male with Disabilities	cv	cv	cv	cv	cv	cv	
Hispanic Male without Disabilities	cv	CV	cv	cv	cv	cv	
Hispanic Male English Learner	cv	cv	cv	cv	cv	cv	
Hispanic Male Non-English Learner	cv	cv	cv	cv	cv	cv	
Hispanic Male English Learner without Disabilities	cv	CV	cv	cv	cv	cv	
Hispanic Male Non-English Learner with Disabilities	cv	CV	cv	cv	cv	cv	
Hispanic Male Non-English Learner without Disabilities	cv	cv	cv	cv	cv	cv	
Caucasian	cv	cv	cv	cv	cv	cv	
Caucasian Students with Disabilities	cv	CV	cv	cv	cv	cv	
Caucasian Students without Disabilities	cv	CV	cv	cv	cv	cv	
Caucasian Non-English Learner	cv	cv	cv	cv	cv	cv	
Caucasian Non-English Learner with Disabilities	cv	cv	cv	cv	cv	cv	
Caucasian Non-English Learner without Disabilities	cv	CV	cv	cv	cv	cv	
Caucasian Female	cv	cv	cv	cv	cv	cv	
Caucasian Female with Disabilities	cv	cv	cv	cv	cv	cv	
Caucasian Female without Disabilities	cv	cv	cv	cv	cv	cv	
Caucasian Female Non-English Learner	cv	CV	cv	cv	cv	cv	
Caucasian Female Non-English Learner with Disabilities	cv	cv	cv	cv	cv	cv	
Caucasian Female Non-English Learner without Disabilities	cv	cv	cv	cv	cv	cv	
Caucasian Male	cv	cv	cv	cv	cv	cv	
Caucasian Male with Disabilities	cv	cv	cv	cv	cv	cv	
Caucasian Male without Disabilities	cv	cv	cv	cv	cv	cv	
Caucasian Male Non-English Learner	cv	cv	cv	cv	cv	cv	
Caucasian Male Non-English Learner with Disabilities	cv	cv	cv	cv	cv	cv	
Caucasian Male Non-English Learner without Disabilities	cv	cv	cv	cv	cv	cv	

	Mean Math VAS	Mean ELA VAS	Mean Content VAS	Mean Science VAS	Mean ELP VAS	Content W/ELP VAS
Grade 5						
All	cv	cv	cv	cv	cv	cv
Students with Disabilities	cv	CV	cv	cv	CV	cv
Students without Disabilities	cv	CV	cv	CV	CV	CV
English Learner	cv	cv	cv	cv	CV	cv
Non-English Learner	cv	cv	cv	cv	CV	cv
English Learner Students without Disabilities	cv	CV	cv	CV	CV	cv
Non-English Learner Students with Disabilities	cv	CV	cv	CV	CV	CV
Non-English Learner Students without Disabilities	cv	cv	cv	cv	cv	cv
Female	cv	cv	cv	cv	CV	cv
Female Students with Disabilities	cv	CV	cv	CV	CV	cv
Female Students without Disabilities	cv	CV	cv	CV	CV	cv
Female Non-English Learner	cv	cv	cv	cv	cv	cv
Female Non-English Learner with Disabilities	cv	CV	cv	cv	CV	cv
Female Non-English Learner without Disabilities	cv	CV	cv	CV	CV	cv
Male	cv	CV	cv	CV	CV	cv
Male Students with Disabilities	cv	cv	cv	cv	CV	cv
Male Students without Disabilities	cv	CV	cv	cv	CV	cv
Male English Learner	cv	CV	cv	CV	CV	cv
Male Non-English Learner	cv	CV	cv	CV	CV	cv
Male English Learner without Disabilities	cv	cv	cv	cv	cv	cv
Male Non-English Learner with Disabilities	cv	CV	cv	cv	CV	cv
Male Non-English Learner without Disabilities	cv	CV	cv	CV	CV	cv
African-American	cv	cv	cv	CV	CV	cv
African-American Students without Disabilities	cv	cv	cv	cv	cv	cv
African-American Non-English Learner	cv	CV	cv	cv	CV	cv
African-American Non-English Learner without Disabilities	cv	CV	cv	CV	CV	cv
African-American Female	cv	cv	cv	cv	CV	cv
African-American Female without Disabilities	cv	cv	cv	cv	cv	cv
African-American Female Non-English Learner	cv	CV	cv	cv	cv	CV
African-American Female Non-English Learner without Disabilities	cv	CV	CV	cv	cv	CV
Hispanic	cv	cv	cv	cv	cv	cv
Hispanic Students with Disabilities	cv	cv	cv	CV	CV	cv

Mean

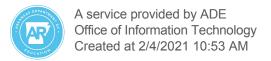


	2019-2020					
Hispanic Students without Disabilities	cv	cv	cv	cv	cv	cv
Hispanic English Learner	cv	cv	cv	cv	cv	CV
Hispanic Non-English Learner	cv	cv	cv	cv	cv	cv
Hispanic English Learner without Disabilities	cv	cv	cv	cv	cv	cv
Hispanic Non-English Learner with Disabilities	cv	cv	cv	cv	cv	cv
Hispanic Non-English Learner without Disabilities	cv	cv	cv	cv	cv	cv
Hispanic Female	cv	cv	cv	cv	cv	cv
Hispanic Female without Disabilities	cv	cv	cv	cv	cv	cv
Hispanic Female Non-English Learner	cv	cv	cv	cv	cv	CV
Hispanic Female Non-English Learner without Disabilities	cv	cv	cv	cv	cv	cv
Hispanic Male	cv	cv	cv	cv	cv	cv
Hispanic Male with Disabilities	cv	cv	cv	cv	cv	cv
Hispanic Male without Disabilities	cv	cv	cv	cv	cv	CV
Hispanic Male English Learner	cv	cv	cv	cv	cv	cv
Hispanic Male Non-English Learner	cv	cv	cv	cv	cv	cv
Hispanic Male English Learner without Disabilities	cv	cv	cv	cv	cv	cv
Hispanic Male Non-English Learner with Disabilities	cv	cv	cv	cv	cv	CV
Hispanic Male Non-English Learner without Disabilities	cv	cv	cv	cv	cv	cv
Caucasian	cv	cv	cv	cv	cv	cv
Caucasian Students with Disabilities	cv	cv	cv	cv	cv	cv
Caucasian Students without Disabilities	cv	cv	cv	cv	cv	CV
Caucasian Non-English Learner	cv	cv	cv	cv	cv	cv
Caucasian Non-English Learner with Disabilities	cv	cv	cv	cv	cv	cv
Caucasian Non-English Learner without Disabilities	cv	cv	cv	cv	cv	cv
Caucasian Female	cv	cv	cv	cv	cv	CV
Caucasian Female with Disabilities	cv	cv	cv	cv	cv	cv
Caucasian Female without Disabilities	cv	cv	cv	cv	cv	cv
Caucasian Female Non-English Learner	cv	cv	cv	cv	cv	cv
Caucasian Female Non-English Learner with Disabilities	cv	cv	CV	CV	cv	CV
Caucasian Female Non-English Learner without Disabilities	cv	cv	cv	cv	cv	cv
Caucasian Male	cv	cv	cv	cv	cv	cv
Caucasian Male with Disabilities	cv	cv	cv	cv	cv	CV
Caucasian Male without Disabilities	cv	cv	CV	CV	cv	CV
Caucasian Male Non-English Learner	cv	cv	cv	cv	cv	cv
Caucasian Male Non-English Learner with Disabilities	cv	cv	cv	cv	cv	cv
Caucasian Male Non-English Learner without Disabilities	cv	cv	cv	cv	cv	CV

	Mean Math VAS	Mean ELA VAS	Content VAS	Science VAS	Mean ELP VAS	Content w/ELP VAS
Grade 6						
All	cv	cv	cv	cv	cv	cv
Students with Disabilities	cv	cv	cv	cv	CV	cv
Students without Disabilities	cv	cv	cv	cv	CV	cv
English Learner	CV	cv	cv	cv	CV	CV
Non-English Learner	cv	cv	cv	cv	CV	cv
English Learner Students without Disabilities	cv	cv	cv	cv	CV	cv
Non-English Learner Students with Disabilities	cv	cv	cv	cv	CV	cv
Non-English Learner Students without Disabilities	CV	cv	cv	cv	CV	cv
Female	cv	cv	cv	cv	cv	cv
Female Students with Disabilities	cv	cv	cv	cv	CV	cv
Female Students without Disabilities	cv	cv	cv	cv	CV	cv
Female Non-English Learner	cv	cv	cv	cv	CV	cv
Female Non-English Learner with Disabilities	cv	cv	cv	cv	CV	cv
Female Non-English Learner without Disabilities	cv	cv	cv	cv	CV	cv
Male	cv	cv	cv	cv	CV	cv
Male Students with Disabilities	cv	cv	cv	cv	CV	cv
Male Students without Disabilities	cv	cv	cv	cv	CV	cv
Male English Learner	cv	cv	cv	cv	CV	cv
Male Non-English Learner	cv	cv	cv	cv	CV	cv
Male English Learner without Disabilities	cv	cv	cv	cv	cv	cv
Male Non-English Learner with Disabilities	cv	cv	cv	cv	cv	cv
Male Non-Fnalish Learner without Disabilities	Dogo 74	cv	CV	CV	CV	CV

African-American Students without Disabilities CV CV CV CV CV CV CV CV African-American Students without Disabilities CV African-American Students without Disabilities CV C					019-2020		
Artican-American Sudents without Disabilities CY Altican American Non-English Learner Artican American Non-English Learner without Disabilities CY C							
African-American Non-English Learner without Disabilities CY C							
African American Non-English Learner without Disabilities CV							
African-American Fermale CV C							
African-American Female Non-English Learner Without Disabilities	3						
African-American Female Non-English Learner without Disabilities							
African-American Female Non-English Learner without Disabilities	African-American Female without Disabilities						
Hispanic	African-American Female Non-English Learner						
Hispanic Students with Disabilities	African-American Female Non-English Learner without Disabilities						
Hispanic Students without Disabilities	Hispanic	CV	cv	cv	cv	cv	CV
Hispanic English Learner	Hispanic Students with Disabilities	cv	cv	cv	CV	cv	cv
Hispanic Non-English Learner without Disabilities	Hispanic Students without Disabilities	cv	cv	cv	cv	cv	cv
Hispanic English Learner without Disabilities	Hispanic English Learner	CV	cv	cv	cv	CV	CV
Hispanic Non-English Learner with Disabilities	Hispanic Non-English Learner	CV	cv	cv	cv	cv	cv
Hispanic Non-English Learner without Disabilities	Hispanic English Learner without Disabilities	cv	cv	cv	cv	CV	cv
Hispanic Female	Hispanic Non-English Learner with Disabilities	cv	cv	cv	cv	cv	cv
Hispanic Female without Disabilities	Hispanic Non-English Learner without Disabilities	CV	CV	cv	cv	cv	cv
Hispanic Female Non-English Learner without Disabilities	Hispanic Female	cv	cv	cv	cv	cv	cv
Hispanic Female Non-English Learner without Disabilities	Hispanic Female without Disabilities	cv	cv	cv	cv	CV	cv
Hispanic Male Non-English Learner without Disabilities	Hispanic Female Non-English Learner	CV	cv	cv	cv	cv	cv
Hispanic Male with Disabilities		CV	CV	CV	CV	CV	CV
Hispanic Male with Disabilities	Hispanic Male	cv	cv	cv	cv	cv	CV
Hispanic Male without Disabilities	·						
Hispanic Male English Learner CV Hispanic Male Non-English Learner without Disabilities CV CV CV CV CV CV CV CV CV Hispanic Male Non-English Learner without Disabilities CV	·	CV	CV	CV	CV	CV	cv
Hispanic Male Non-English Learner without Disabilities	·						
Hispanic Male English Learner without Disabilities CV CV CV CV CV CV CV CV Hispanic Male Non-English Learner with Disabilities CV C	· · · · · · · · · · · · · · · · · · ·						
Hispanic Male Non-English Learner with Disabilities CV C	· · · · · · · · · · · · · · · · · · ·						
Hispanic Male Non-English Learner without Disabilities CV C							
Caucasian CV							
Caucasian Students with Disabilities CV C							
Caucasian Students without Disabilities CV CV <td></td> <td></td> <td></td> <td></td> <td></td> <td></td> <td></td>							
Caucasian Non-English Learner CV							
Caucasian Non-English Learner with Disabilities CV CV <t< td=""><td></td><td></td><td></td><td></td><td></td><td></td><td></td></t<>							
Caucasian Non-English Learner without Disabilities CV C							
Caucasian Female CV							
Caucasian Female with Disabilities CV							
Caucasian Female without Disabilities CV							
Caucasian Female Non-English Learner CV							
Caucasian Female Non-English Learner with Disabilities CV							
Caucasian Female Non-English Learner without Disabilities CV	-						
Caucasian Male CV	9						
Caucasian Male with DisabilitiesCVCVCVCVCVCVCaucasian Male without DisabilitiesCVCVCVCVCVCVCaucasian Male Non-English LearnerCVCVCVCVCVCVCaucasian Male Non-English Learner with DisabilitiesCVCVCVCVCVCV							
Caucasian Male without Disabilities CV							
Caucasian Male Non-English Learner CV CV CV CV CV Caucasian Male Non-English Learner with Disabilities CV CV CV CV CV							
Caucasian Male Non-English Learner with Disabilities CV CV CV CV CV							
	-						
Caucasian Male Non-English Learner without Disabilities CV CV CV CV CV CV							
	Caucasian Male Non-English Learner without Disabilities	cv	cv	cv	cv	cv	cv

	Mean Math VAS	Mean ELA VAS	Mean Content VAS	Mean Science VAS	Mean ELP VAS	Content W/ELP VAS
All Grades						
All	cv	cv	cv	cv	cv	cv
Students with Disabilities	cv	CV	cv	cv	CV	CV
Students without Disabilities	cv	CV	cv	cv	CV	CV
English Learner	CV	CV	cv	CV	CV	CV
Non-English Learner	cv	cv	cv	cv	CV	CV
English Learner Students without Disabilities	cv	cv	cv	cv	CV	CV
Non-English Learner Students with Disabilities	cv	CV	cv	cv	CV	CV
Non-English Learner Students without Disabilities	CV	CV	cv	CV	CV	CV
Female	cv	cv	cv	cv	CV	CV
Female Students with Disabilities	cv	CV	cv	cv	CV	CV



			_ 2	019-2020		
Female Students without Disabilities	CV	CV	cv	CV	CV	CV
Female Non-English Learner	cv	CV	CV	CV	CV	CV
Female Non-English Learner with Disabilities	cv	CV	cv	CV	cv	cv
Female Non-English Learner without Disabilities	cv	CV	cv	CV	CV	cv
Male	cv	CV	CV	CV	CV	CV
Male Students with Disabilities	cv	CV	CV	CV	CV	CV
Male Students without Disabilities	cv	cv	CV CV	CV	CV	CV
Male English Learner	cv	CV	CV	CV CV	CV	CV
Male Non-English Learner	CV	CV	CV	CV	CV CV	CV
Male English Learner without Disabilities		CV		CV		CV
Male Non-English Learner with Disabilities	cv	CV	cv cv	CV	CV CV	CV
Male Non-English Learner without Disabilities	cv	CV	CV	CV	CV	CV
African-American African-American Students without Disabilities	cv	CV	CV	CV	CV	CV
African-American Students Without Disabilities African-American Non-English Learner	CV	CV	CV	CV	CV	CV
African-American Non-English Learner without Disabilities	CV	CV	CV	CV	CV	CV
African-American Female African-American Female	CV	CV	CV	CV	CV	cv
African-American Female African-American Female without Disabilities	CV	CV	CV	CV	CV	CV
African-American Female Without Disabilities African-American Female Non-English Learner	cv	CV	CV	CV	CV	CV
African-American Female Non-English Learner without Disabilities	CV	CV	CV	CV	CV	cv
Hispanic	cv	CV	CV	CV	CV	CV
Hispanic Students with Disabilities	cv	cv	cv	cv	CV	cv
Hispanic Students without Disabilities	cv	CV	CV	CV	CV	CV
Hispanic English Learner	cv	cv	CV	cv	CV	CV
Hispanic Non-English Learner	CV	CV	CV	cv	CV	cv
Hispanic English Learner without Disabilities	cv	CV	CV	cv	CV	CV
Hispanic Non-English Learner with Disabilities	cv	cv	cv	cv	CV	cv
Hispanic Non-English Learner without Disabilities	cv	cv	cv	cv	CV	cv
Hispanic Female	cv	cv	cv	cv	cv	cv
Hispanic Female without Disabilities	cv	cv	cv	cv	cv	cv
Hispanic Female Non-English Learner	cv	cv	cv	cv	cv	cv
Hispanic Female Non-English Learner without Disabilities	cv	cv	cv	cv	cv	cv
Hispanic Male	cv	cv	cv	cv	cv	cv
Hispanic Male with Disabilities	cv	cv	cv	cv	cv	cv
Hispanic Male without Disabilities	CV	cv	cv	cv	cv	CV
Hispanic Male English Learner	cv	CV	cv	CV	CV	CV
Hispanic Male Non-English Learner	cv	cv	cv	cv	CV	CV
Hispanic Male English Learner without Disabilities	cv	cv	cv	cv	cv	cv
Hispanic Male Non-English Learner with Disabilities	CV	cv	cv	cv	cv	cv
Hispanic Male Non-English Learner without Disabilities	cv	cv	cv	CV	cv	CV
Caucasian	cv	cv	cv	cv	cv	CV
Caucasian Students with Disabilities	cv	cv	cv	cv	cv	cv
Caucasian Students without Disabilities	cv	cv	cv	cv	cv	cv
Caucasian Non-English Learner	cv	cv	cv	cv	cv	cv
Caucasian Non-English Learner with Disabilities	cv	cv	cv	cv	cv	cv
Caucasian Non-English Learner without Disabilities	cv	cv	cv	cv	cv	cv
Caucasian Female	cv	cv	cv	cv	cv	cv
Caucasian Female with Disabilities	cv	cv	cv	cv	cv	cv
Caucasian Female without Disabilities	cv	cv	cv	cv	cv	CV
Caucasian Female Non-English Learner	cv	cv	cv	cv	cv	cv
Caucasian Female Non-English Learner with Disabilities	cv	cv	cv	cv	cv	cv
Caucasian Female Non-English Learner without Disabilities	cv	cv	cv	cv	cv	cv
Caucasian Male	CV	cv	cv	cv	cv	CV
Caddasian maio						
	cv	cv	cv	cv	cv	cv
Caucasian Male with Disabilities	cv cv	cv	CV	CV	CV	CV
Caucasian Male with Disabilities Caucasian Male without Disabilities Caucasian Male Non-English Learner						
Caucasian Male with Disabilities Caucasian Male without Disabilities	cv	CV	CV	CV	cv	CV

